Monterey County Emergency Medical Services Agency





EMERGENCY MEDICAL SERVICES PLAN 2019 through 2021

Board of Supervisors Board Order

To Be Inserted When Available

Update Log

Log Number	Changes
2007-12-001	Updated Title page
	Added log to document changes (page ii); updated Table of Content from
	August 2006 EMS Plan (page 1); removed Section 3 – System Resources and
	Operations from August 2006 EMS Plan (pages 143 – 164) and replaced with
	new Section 3 – System Resources and Operations (pages 143 – 165);
	Removed Section 4 – Ambulance Zone Summary from August 2006 EMS Plan
	(page 165) and replaced with new Section 4 – Ambulance Zone Summary
	(page 166); Removed Section 5 – Resource Directories from August 2006
	EMS Plan (pages 166 – 174) and replaced with new Section 5 – Resource
	Directories (pages 167 – 168); updated Standard 1.04 – Medical Director
	(page 23); and updated Standard 1.08 – ALS Planning (page 27).
2009-04-001	Replacement of Manual (EMS Plan 2008)
2011-05-001	Replacement of Manual (EMS Plan 2009)
2011-05-002	Removed Updated Log to document changes (page ii) from EMS Plan (2009)
	and replaced with new Update Log (2010); Removed Tables 2, 3, 5, and 8
	from EMS Plan (2009) and replaced with new Tables 2, 3, 5, and 8 (2010).
	Table changes and Section 4 – Ambulance Zone Summary (no changes)
0040.05.004	submitted to the EMSA.
2012-05-001	Revised Manual (EMS Plan 2011); added Trauma Care System Update (Table
2013-06-001	13) Paying Manual (EMS Plan 2012) and Tables 2 through 12
2013-06-001	Revised Manual (EMS Plan 2012) and Tables 2 through 13. Revised Manual (EMS Plan 2013) and Tables 2 through 13.
2014-10-001	Updated Executive Summary; Table 2 – System Resources and Operations,
2010-12-21	specifically FY 15/16 budget and staffing information; Table 3-
	Personnel/Training, current EMS personnel certified and accredited with the
	EMS Agency and number of reviews performed; Table 4- System Resources
	and Operations – Communications; Table 6- System Resources Directory –
	Facilities/Critical Care; Table 7- Resource Directory - Disaster Medical; Table
	8- Resource Directory, showing 2016 responses and transports; Table 9-
	Resources Directory – Facilities; Table 10- Resources Directory - Approved
	Training Programs; Table 11- Resources Directory - EMS Dispatch Agency;
	and Table 13-Trauma System Report.
	and the same of th
2017-12-21	Updated Executive Summary; Table 1 - System Organization and
	Management H. Disaster Medical Response 8.10; Routine updates to Table 2
	through 13
2019-01	Updated summary, updated table of contents, added plan progress objectives,
	updated tables 1-11 – removed trauma care system update
2023-01	Updated Executive Summary, updated Table of Contents, Routine updates to
	Tables 2 through 13; Updated Table 10 – Approved Training Programs.

Table of Contents

Board of Supervisors Board Order	2
Update Log	3
Executive Summary	5
TABLE 1: MINIMUM STANDARDS / RECOMMENDED GUIDELINES	8
A - SYSTEM ORGANIZATION AND MANAGEMENT	8
B - STAFFING/TRAINING	10
C - COMMUNICATIONS	11
D - RESPONSE/TRANSPORTATION	12
E – FACILITIES / CRITICAL CARE	13
F - DATA COLLECTION / SYSTEM EVALUATION	14
G - PUBLIC INFORMATION AND EDUCATION	15
H - DISASTER MEDICAL RESPONSE	16
TABLE 2: SYSTEM ORGANIZATION AND MANAGEMENT	17
TABLE 3: STAFFING/TRAINING	23
TABLE 4: COMMUNICATIONS	26
TABLE 5: RESPONSE/TRANSPORTATION	28
TABLE 6: FACILITIES/CRITICAL CARE	29
TABLE 7: DISASTER MEDICAL	30
TABLE 8: RESOURCE DIRECTORY	32
TABLE 9: FACILITIES	74
TABLE 10: APPROVED TRAINING PROGRAMS	78
TABLE 11: DISPATCH AGENCY	81
TABLE 12: AMBULANCE ZONE SUMMARY	82

Executive Summary

The Monterey County Emergency Medical Services (EMS) Agency is a Bureau within the Monterey County Health Department and is designated by the Board of Supervisors as the local emergency medical services agency (LEMSA) for the County of Monterey. The agency's primary responsibilities are to plan, implement, and evaluate an Emergency Medical Services (EMS) system that meets or exceeds the minimum standards developed by the California EMS Authority (EMSA). Key components of this include system monitoring/oversight, medical control, policy/procedure development and implementation, monitoring compliance with laws/regulations, certification/accreditation of EMS personnel, EMS system planning, as well as educational program approval and monitoring.

The mission of the Monterey County EMS Agency is to lead the Monterey County EMS System through establishing highest standards of emergency medical care, system operations, and medical disaster preparedness for the benefit of the people of Monterey County. The Monterey County EMS System is comprised of ground and air ambulance providers, dispatch/communication centers, fire and rescue service providers, hospital emergency departments, specialty care centers for trauma, stroke, and ST elevation myocardial infarction (STEMI) patients, and the Monterey County EMS Agency. The collaborative efforts of these EMS System partners strengthen our ability to provide emergency medical services to citizens of and visitors to Monterey County.

Health and Safety Code, Division 2.5, Section 1797.254, requires Local EMS Agencies (LEMSAs) to submit an EMS Plan to EMSA and provide annual updates thereafter. On August 18, 2020, EMSA issued a memorandum providing an extension to the usual deadline for plan submission. This memorandum granted a 180-day extension from the date of cessation of the State's declared emergency on the coronavirus pandemic for submission of EMS plans. On December 14, 2020, EMSA issued a subsequent memorandum rescinding the August 18, 2020 memorandum and providing additional clarification regarding the deadline extension. On July 13, 2022, EMSA issued a third memorandum announcing that the December 14, 2020 memorandum was to be rescinded as of August 1, 2022. The latest memorandum required LEMSAs to submit their annual plans by January 31, 2023.

This plan submission updates the most recent plan for Monterey County which covered calendar year 2018. The Monterey County EMS Agency submitted this plan on May 8, 2019 and EMSA approved the plan on September 5, 2019. This document represents the 2019 through 2021 annual updates of the Monterey County EMS Agency.

Despite the challenges associated with the response to the COVID-19 pandemic, the Monterey County EMS Agency completed several accomplishments and system improvements during the period covered by this document. Key accomplishments included:

Completed annual updates of our policies and treatment protocols. We also greatly
expanded our policy and protocol development cycle plan to significantly increase
educational outreach efforts and opportunities for stakeholder input.

- Instituted multiple procedure and protocol changes related to EMS System needs regarding the COVID-19 pandemic. These efforts included working with receiving facilities to implement standardized isolation procedures for EMS turnover to hospital staff, implementation of communications center screening protocols, and development of processes for provider notifications of potential exposures to the virus.
- Approval of a local optional scope of practice (LOSOP) application and implementation of a Unified Scope of Practice for flight-based Paramedics to standardize their scope of practice across county lines.
- Approval of a LOSOP application and implementation of a protocol permitting the administration of tranexamic acid (TXA) to critically injured trauma patients.
- Approval of a LOSOP application and implementation of policies permitting EMS providers to conduct COVID-19 and Influenza testing and vaccination administration.
- Creation of a Data Utilization and Governance Policy that established standards for sharing data between our various agencies and facilitated efforts to provide enhance patient outcome information to our prehospital providers.
- Expanding the number of hospitals providing patient follow up information via our electronic patient care documentation system's Health Data Exchange capabilities.
- Implementation of a leave behind naloxone program allowing Paramedics and EMTs to distribute to those patients who had a suspected opioid overdose and refused transport.
- Fulfilled the role of the Medical Health Operational Coordinator (MHOAC) and maintained a 24-hour-per-day, 365-days-per-year single point of contact for the program.
- Worked with Monterey County's IT Department to develop, implement, and improve an online resource request form for submitting supply and resource need.
- Coordinated over 2,000 resource requests from a wide range of healthcare organizations, governmental agencies, service providers, and community-based organizations. Most of these requests included multiple different items.
- Served as the primary conduit for laboratory supplies necessary for COVID-19 testing, monoclonal antibody infusion products, personnel to fulfill staffing needs, and a diverse variety of other supplies/equipment to aid in the response throughout our operational area.
- Responded to and coordinated evacuations related to significant wildfires that occurred within Monterey County.
- Began working with providers to transition to a secure, electronic submittal of claims related to Monterey County's Emergency Medical Services Fund (EMSF) under Section 1797.98 of the Health and Safety Code (Maddy Fund).
- Established a Maddy Reserve Fund to ensure that physicians and hospitals continue to receive reimbursement for a portion of their services regardless of the amount of revenue generated from the assessment.
- Modified the response to unconfirmed medical alarm calls made by medical alarm companies to receive a first responder response only and leaving ambulances available in the EMS System.
- Reached an agreement for access to the Cardiac Arrest Registry to Enhance Survival (CARES) database.

- Secured access to the Trauma One trauma registry software that contains follow up information on patients who sustained traumatic injuries and were transported to Monterey County's trauma center, Natividad Medical Center.
- Completed a survey of our stakeholders related to continuing education offerings and training needs which resulted in the establishment of a continuing education series hosted by the Monterey County EMS Agency's Medical Director.
- Began working with a local consortium to initiate a paramedic training program in Monterey County to address the need for additional paramedics in our EMS System.

We thank our EMS service providers, emergency dispatchers, hospital personnel, emergency management personnel, and community throughout Monterey County who have demonstrated their commitment to supporting the Monterey County EMS System and helping to make these improvements possible in our ongoing effort to meet the needs of our community.

TABLE 1: MINIMUM STANDARDS / RECOMMENDED GUIDELINES

A - SYSTEM ORGANIZATION AND MANAGEMENT

		Does not currently meet standard	Meets minimum standard	Meets recommended guidelines	Short- range plan	Long- range plan
Agen	cy Administration:					
1.01	LEMSA Structure		X			
1.02	LEMSA Mission		x			
1.03	Public Input		Х			
1.04	Medical Director		Х	х		
Plann	ing Activities:					
1.05	System Plan		Х			
1.06	Annual Plan Update		Х			
1.07	Trauma Planning*		X	X		
1.08	ALS Planning*		X			
1.09	Inventory of Resources		X			
1.10	Special Populations		X	X		
1.11	System Participants		X	X		
Regu	latory Activities:					
1.12	Review & Monitoring		X			
1.13	Coordination		X			
1.14	Policy & Procedure Manual		х			
1.15 w Poli	Compliance icies		X			

A - SYSTEM ORGANIZATION AND MANAGEMENT (Continued)

		Does not currently meet standard	Meets minimum standard	Meets recommended guidelines	Short- range plan	Long- range plan
Syste	m Finances:					
1.16	Funding Mechanism		X			
Medic	cal Direction:					
1.17	Medical Direction*		Х			
1.18	QA/QI		X	X		
1.19	Policies, Procedures, Protocols		X	X		
1.20	DNR Policy		Х			
1.21	Determination of Death		X			
1.22	Reporting of Abuse		X			
1.23	Interfacility Transfer		X			
Enhai	nced Level: Adva	nced Life Supp	oort			
1.24	ALS Systems		Х	x		
1.25	On-Line Medical Direction		Х	Х		
Enhai	nced Level: Traur	ma Care Syster	n :			
1.26	Trauma System Plan		X			
Enhai	nced Level: Pedia	atric Emergenc	y Medical ar	nd Critical Care S	ystem:	
1.27	Pediatric System Plan		X			
Enhai	nced Level: Exclu	ısive Operating	g Areas:			
1.28	EOA Plan		X			

B - STAFFING/TRAINING

		Does not currently meet standard	Meets minimum standard	Meets recommended guidelines	Short- range plan	Long- range plan
Local	EMS Agency:					
2.01	Assessment of Needs		X			
2.02	Approval of Training		X			
2.03	Personnel		Х			
Dispa	tchers:					
2.04	Dispatch Training		x	X		
First	Responders (non-t	ransporting):				
2.05	First Responder Training		X	X		
2.06	Response		X			
2.07	Medical Control		Х			
Trans	sporting Personnel	:				
2.08	EMT-I Training		Х	N/A		
Hosp	ital:					
2.09	CPR Training		Х			
2.10	Advanced Life Support		х	N/A		
Enha	nced Level: Advar	nced Life Suppo	rt:			
2.11	Accreditation Process		X			
2.12	Early Defibrillation		X			
2.13	Base Hospital Personnel		Х			

C-COMMUNICATIONS

		Does not currently meet standard	Meets minimum standard	Meets recommended guidelines	Short- range plan	Long- range plan
Comn	nunications Equipm	nent:				
3.01	Communication Plan*		X	X		
3.02	Radios		X	x		
3.03	Interfacility Transfer*		X			
3.04	Dispatch Center		Х			
3.05	Hospitals		Х	N/A		
3.06	MCI/Disasters		Х			
Public	c Access:					
3.07	9-1-1 Planning/ Coordination		x	х		
3.08	9-1-1 Public Education		X			
Reso	urce Management:					
3.09	Dispatch Triage		Х	x		
3.10	Integrated Dispatch		X	Х		

D - RESPONSE/TRANSPORTATION

		Does not currently meet standard	Meets minimum standard	Meets recommended guidelines	Short- range plan	Long- range plan
Unive	rsal Level:		-			
4.01	Service Area Boundaries*		Х	X		
4.02	Monitoring		X	N/A		
4.03	Classifying Medical Requests		X			
4.04	Prescheduled Responses		X			
4.05	Response Time*		X	N/A		
4.06	Staffing		X			
4.07	First Responder Agencies		x			
4.08	Medical & Rescue Aircraft*		X			
4.09	Air Dispatch Center		X			
4.10	Aircraft Availability*		X			
4.11	Specialty Vehicles*		X	N/A		
4.12	Disaster Response		X			
4.13	Intercounty Response*		X	X		
4.14	Incident Command System		X			
4.15	MCI Plans		X			
Enhai	nced Level: Advance	d Life Support:				
4.16	ALS Staffing		X	X		
4.17	ALS Equipment		X			
Enhai	nced Level: Ambular	ce Regulation:				
4.18	Compliance		Х			
Enhai	nced Level: Exclusiv	e Operating Per	mits:			
4.19	Transportation Plan		X			
4.20	"Grandfathering"		N/A			
4.21	Compliance		Х			
4.22	Evaluation		Х			

E – FACILITIES / CRITICAL CARE

		Does not currently meet standard	Meets minimum standard	Meets recommended guidelines	Short- range plan	Long- range plan
Unive	ersal Level:					
5.01	Assessment of Capabilities		Х	Х		
5.02	Triage & Transfer Protocols*		X			
5.03	Transfer Guidelines*		X			
5.04	Specialty Care Facilities*		X			
5.05	Mass Casualty Management		X	X		
5.06	Hospital Evacuation*		X			
Enha	nced Level: Advan	ced Life Suppor	rt:			
5.07	Base Hospital Designation*		X			
Enha	nced Level: Traum	a Care System:				
5.08	Trauma System Design		X			
5.09	Public Input		Х			
Enha	nced Level: Pediat	ric Emergency I	Medical and Cr	itical Care Syster	m:	
5.10	Pediatric System Design		Х			
5.11	Emergency Departments		X	х		
5.12	Public Input		X			
Enha	nced Level: Other	Specialty Care S	Systems:			
5.13	Specialty System Design		X			
5.14	Public Input		X			

F - DATA COLLECTION / SYSTEM EVALUATION

		Does not currently meet standard	Meets minimum standard	Meets recommended guidelines	Short- range plan	Long- range plan	
Unive	rsal Level:						
6.01	QA/QI Program		X	x			
6.02	Prehospital Records		X				
6.03	Prehospital Care Audits		X	X			
6.04	Medical Dispatch		X				
6.05	Data Management System*		X	X			
6.06	System Design Evaluation		X				
6.07	Provider Participation		X				
6.08	Reporting		Х				
Enhai	nced Level: Advance	d Life Suppo	rt:				
6.09	ALS Audit		Х				
Enhai	Enhanced Level: Trauma Care System:						
6.10	Trauma System Evaluation		Х				
6.11	Trauma Center Data		X	X			

G - PUBLIC INFORMATION AND EDUCATION

		Does not currently meet standard	Meets minimum standard	Meets recommended guidelines	Short- range plan	Long- range plan
Unive	rsal Level:		·			
7.01	Public Information Materials		X	N/A		
7.02	Injury Control		Х	N/A		
7.03	Disaster Preparedness		X	X		
7.04	First Aid & CPR Training		X	N/A		

H - DISASTER MEDICAL RESPONSE

T-		Does not currently meet standard	Meets minimum standard	Meets recommended guidelines	Short- range plan	Long- range plan
Unive	rsal Level:					
8.01	Disaster Medical Planning*		X			
8.02	Response Plans		X	X		
8.03	HazMat Training		X			
8.04	Incident Command System		X	X		
8.05	Distribution of Casualties*		X	N/A		
8.06	Needs Assessment		X	x		
8.07	Disaster Communications*		x			
8.08	Inventory of Resources		X	X		
8.09	DMAT Teams		X	N/A		
8.10	Mutual Aid Agreements*		X			
8.11	CCP Designation*	x				
8.12	Establishment of CCPs	X				
8.13	Disaster Medical Training		X	N/A		
8.14	Hospital Plans		X	X		
8.15	Interhospital Communications		X			
8.16	Prehospital Agency Plans		X	N/A		
Enhai	nced Level: Advance	ed Life Support:				
8.17	ALS Policies		X			
Enhai	nced Level: Specialt	y Care Systems:				
8.18	Specialty Center Roles		X			
Enhai	nced Level: Exclusiv	e Operating Area	s/Ambulance	Regulations:		
8.19	Waiving Exclusivity		X			

TABLE 2: SYSTEM ORGANIZATION AND MANAGEMENT

Reporting Years: 2019 through 2021

NOTE: Number (1) below is to be completed for each county. The balance of Table 2 refers to each agency.

1. Percentage of population served by each level of care by county: (Identify for the maximum level of service offered; the total of a, b, and c should equal 100%.)

County: Monterey County

A.	Basic Life Support (BLS)	0%
B.	Limited Advanced Life Support (LALS)	0%
C.	Advanced Life Support (ALS)	100%

2. Type of agency

Public Health Department

3. The person responsible for day-to-day activities of the EMS agency reports to

Director of Health

4. Indicate the non-required functions which are performed by the agency:

Implementation of exclusive operating areas (ambulance franchising)

implementation of excidence operating areas (ambalance manerielly)	/ \
Designation of trauma centers/trauma care system planning	X
Designation/approval of pediatric facilities	N/A
Designation of other critical care centers	X
Development of transfer agreements	N/A
Enforcement of local ambulance ordinance	X
Enforcement of ambulance service contracts	X
Operation of ambulance service	N/A
Continuing education	X
Personnel training	N/A
Operation of oversight of EMS dispatch center	X
Non-medical disaster planning	N/A
Administration of critical incident stress debriefing team (CISD)	N/A
Administration of disaster medical assistance team (DMAT)	N/A
Administration of EMS Fund [Senate Bill (SB) 12/612]	X
Other:	
Other:	
Other:	

Χ

TABLE 2: SYSTEM ORGANIZATION AND MANAGEMENT (cont.)

Reporting Year: 2019 through 2021

NOTE: Number (1) below is to be completed for each county. The balance of Table 2 refers to each

agency.

Salaries and benefits (All but contract personnel Contract Services (e.g. medical director) Operations (e.g. copying, postage, facilities) Travel Fixed assets Indirect expenses (overhead) Ambulance subsidy EMS Fund payments to physicians/hospital Dispatch center operations (non-staff) Training program operations Other: CSA-74 Fund EMS Training & Equip Support Other:

2019	2020	2021
1,131,351	953,180	941,314
237,162	295,594	193,676
71,129	98,558	103,070
8,000	7,884	6,707
132,469	451,037	603,197
100,000	85,000	94,500
269,914	449,950	545,107
64,425	120,080	75,227
472,928	471,934	474,821
2,487,377	2,933,217	\$3,037,619

6. SOURCES OF REVENUE

Special project grant(s) [from EMSA]

Preventive Health and Health Services (PHHS)

TOTAL EXPENSES

Block Grant

Office of Traffic Safety (OTS)

State general fund

County general fund

Other local tax funds (e.g., EMS district)

County contracts (e.g. multi-county agencies)

Certification fees

Training program approval fees

Training prog. tuition/Average daily attendance funds

Job Training Partnership ACT(JTPA)

funds/other payments

Base hospital application fees

2019	2020	2021
		22,797
	420,069	473,598
1,721,949	1,641,296	1,583,105

TABLE 2: SYSTEM ORGANIZATION AND MANAGEMENT (cont.)

	2019	2020	2021
Trauma center application fees			
Trauma center designation fees	154,086	172,658	172,658
Pediatric facility approval fees			
Pediatric facility designation fees			
Other critical care center application fees			
Type:			
Other critical care center designation fees			
Туре:			
Ambulance service/vehicle fees			
Contributions			
EMS Fund (SB 12/612)	487,792	664,244	783,621
Other:			
Other fees:			
Other (specify):			
Penalties to EOA Service Provider	123,570	34,950	1,841
TOTAL REVENUE	2,487,377	2,933,217	3,037,619

TOTAL REVENUE SHOULD EQUAL TOTAL EXPENSES.

IF THEY DON'T, PLEASE EXPLAIN.

7.

TABLE 2: SYSTEM ORGANIZATION AND MANAGEMENT (cont.

Fee structure _____ We do not charge any fees X Our fee structure is: 2020 2019 2021 First responder certification EMS dispatcher certification **EMT-I** certification **EMT-I** recertification **EMT-defibrillation certification** EMT-defibrillation recertification **AEMT** certification **AEMT** recertification **EMT-P** accreditation Mobile Intensive Care Nurse/Authorized RN C MICN/ARN recertification EMT-I training program approval AEMT training program approval EMT-P training program approval MICN/ARN training program approval Base hospital application Base hospital designation Trauma center application 154,086 172,658 172,658 Trauma center designation Pediatric facility approval Pediatric facility designation Other critical care center application Type: Other critical care center designation Type: __ Ambulance service license Ambulance vehicle permits Other: _____ Other: _____ Other: _____

TABLE 2: SYSTEM ORGANIZATION AND MANAGEMENT (cont.)

CATEGORY	ACTUAL TITLE	FTE POSITIONS (EMS ONLY)	B'	P SALAI Y HOURL QUIVALE	_Y		BENEFITS (%of Salary)		COMMENTS
			2019	2020	2021	2019	2020	2021	
EMS Admin./Coord./Director	EMS Director/Bureau Chief	1	\$70.71	\$72.12	\$74.29	40%	45%	45%	
Asst. Admin./AdminAsst./Admin. Mgr.	Management Analyst III	1	\$49.66	\$50.66	\$52.17	40%	45%	45%	
ALS Coord./Field Coord./Trng Coordinator									
Program Coordinator/Field Liaison (Non-clinical)	EMS Analyst	4	\$46.08	\$47.00	\$48.41	40%	45%	45%	
Trauma Coordinator	Health Program Coordinator	1	\$52.39	\$53.44	\$55.04	40%	45%	45%	
Medical Director	Medical Director								Contracted no benefits
Other MD/Medical Consult/Training Medical Director									
Disaster Medical Planner									
Dispatch Supervisor									
Medical Planner									
Data Evaluator/Analyst	Epidemiologist II	1	\$45.11	\$46.00	\$47.39	40%	45%	45%	
QA/QI Coordinator									
Public Info. & Education Coordinator									
Executive Secretary	Administrative Services Assistant	1	\$40.08	\$40.88	\$42.10	40%	45%	45%	
Other Clerical									
Data Entry Clerk									
Other	Accountant I	1	\$31.43	\$32.06	\$33.17	40%	45%	45%	

Include an organizational chart of the local EMS agency and a county organization chart(s) indicating how the LEMSA fits within the county/multi-county structure

The organizational chart below represents the Monterey County EMS Agency's staffing as of December 31st, 2021.

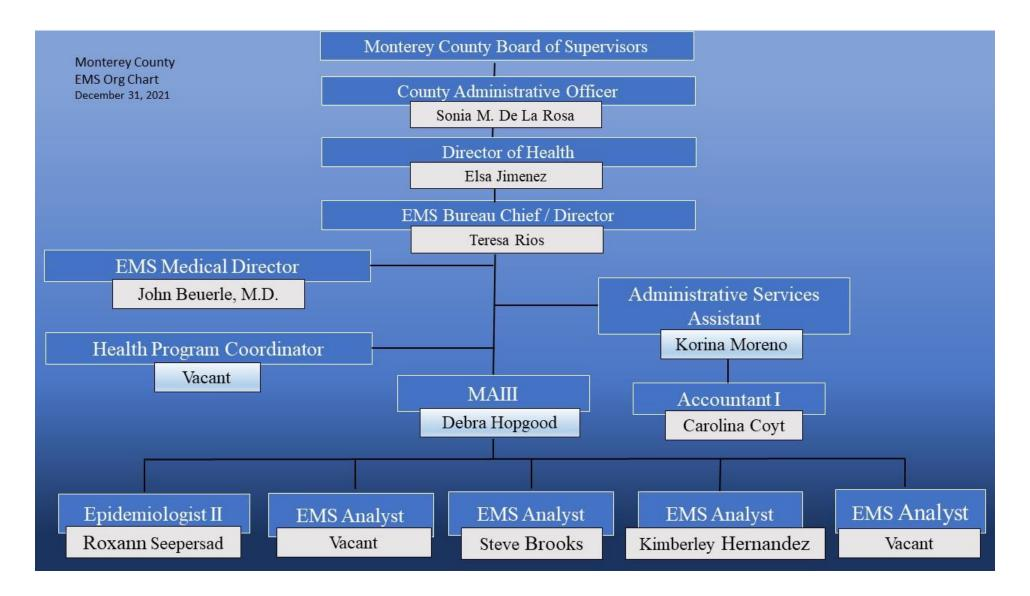


TABLE 3: STAFFING/TRAINING

Reporting Year: 2019

	EMT - Is	EMT - IIs	EMT - Ps	MICN
Total Certified	663	N/A		N/A
Number newly certified this year	73	N/A		N/A
Number recertified this year	235	N/A		N/A
Total number of accredited personnel on July 1 of the reporting year	N/A	N/A	197	N/A
Number of certification reviews resulting	in:			
a) formal investigations	4	N/A		N/A
b) probation	3	N/A		N/A
c) suspensions	0	N/A		N/A
d) revocations	0	N/A		N/A
e) denials	1	N/A		N/A
f) denials of renewal	0	N/A		N/A
g) no action taken	0	N/A		0N/A

1. Early defibrillation:

a) Number of EMT-I (defib) authorized to use AEDs

b) Number of public safety (defib) certified (non-EMT-I)

unknown unknown

2. Do you have an EMR training program

⊠ yes □ no

TABLE 3: STAFFING/TRAINING (cont.)

Reporting Year: 2020

	EMT - Is	EMT - IIs	EMT - Ps	MICN			
Total Certified	641	N/A		N/A			
Number newly certified this year	59	N/A		N/A			
Number recertified this year	276	N/A		N/A			
Total number of accredited personnel on July 1 of the reporting year	N/A	N/A	202	N/A			
Number of certification reviews resulting	Number of certification reviews resulting in:						
a) formal investigations	1	N/A		N/A			
b) probation	1	N/A		N/A			
c) suspensions	0	N/A		N/A			
d) revocations	0	N/A		N/A			
e) denials	0	N/A		N/A			
f) denials of renewal	0	N/A		N/A			
g) no action taken	0	N/A		0N/A			

1. Early defibrillation:

a) Number of EMT-I (defib) authorized to use AEDsb) Number of public safety (defib) certified (non-EMT-I)

2. Do you have an EMR training program ⊠ yes □ no

unknown unknown

TABLE 3: STAFFING/TRAINING (cont.)

Reporting Year: 2021

	EMT - Is	EMT - IIs	EMT - Ps	MICN			
Total Certified	661	N/A		N/A			
Number newly certified this year	73	N/A		N/A			
Number recertified this year	253	N/A		N/A			
Total number of accredited personnel on July 1 of the reporting year	N/A	N/A	234	N/A			
Number of certification reviews resulting	Number of certification reviews resulting in:						
a) formal investigations	1	N/A		N/A			
b) probation	1	N/A		N/A			
c) suspensions	0	N/A		N/A			
d) revocations	0	N/A		N/A			
e) denials	0	N/A		N/A			
f) denials of renewal	0	N/A		N/A			
g) no action taken	0	N/A		0N/A			

1. Early defibrillation:

a) Number of EMT-I (defib) authorized to use AEDsb) Number of public safety (defib) certified (non-EMT-I)

2. Do you have an EMR training program ⊠ yes □ no

unknown unknown **Monterey County**

TABLE 4: COMMUNICATIONS

County:

Repo	rting Year: 2019 through 2021	
1	 Number of primary Public Service Answering Points (PSAP) Monterey County Emergency Communications Department California Highway Patrol – Monterey City of Carmel Fort Hunter Liggett Presidio of Monterey (POM) 	5
2	 Number of secondary PSAPs American Medical Response CalFire 	2
3	. Number of dispatch centers directly dispatching ambulances	2
4	. Number of EMS dispatch agencies utilizing EMD guidelines	1
5	. Number of designated dispatch centers for EMS Aircraft	2
6	Monterey County Emergency Communications Department (9-1-1)	
7	 Who is your primary dispatch agency for a disaster? Monterey County Emergency Communications Department (9-1-1) 	
8	. Do you have an operational area disaster communication system?	⊠ Yes □ No
	a. Radio primary frequency 458.4/453.4 467.950/462.950,467.975/462.975	
	b. Other methods – ReddiNet, TENS, EAS, CAHAN, Faxes, Internet, Text Messages, Cell, Commercial Satellite Phones, etc	
	c. Can all medical response units communicate on the same disaster communications system?	⊠ Yes □ No
	d. Do you participate in the Operational Area Satellite Information System (OASIS)?	⊠ Yes □ No
	e. Do you have a plan to utilize the Radio Amateur Civil Emergency Services (RACES) as a back-up communication system?	□ Yes ⊠ No
	Within the operational area? a. Monterey County Office of Emergency Services (MCOES) does not currently have a plan to utilize ARES/RACES as a backup	□ Yes ⊠ No

communication system. Per the Monterey County's Emergency Operations Plan (EOP), ARES/RACES is integrated into the Monterey County Operational Area (MCOA) Emergency Operations Center (EOC) Logistics Section, Communications Unit to provide:

- i. amateur radio emergency services under the direction of the EOC
- ii. emergency radio services in critical facilities; incident command centers (equipment & staff).
- b. MCOES and Monterey County ITD Radio are currently discussing additional capacities with ARES/RACES as backup communication systems for Operational Area, Regional, and State communications.
- 2) Between operation area and the region and/or state?

☐ Yes ☒ No

- a. MCOES is currently working with Monterey County ARES/RACES and San Benito ARES/RACES to develop Cross Operational Area Trainings.
- MCOES and Monterey County ITD Radio are currently discussing additional capacities with ARES/RACES as backup communication systems for Operational Area, Regional, and State communications.

TABLE 5: RESPONSE/TRANSPORTATION

County: Monterey County

Reporting Year: 2019 through 2021

Early Defibrillation Providers

1. Number of EMT-Defibrillation providers 17

SYSTEM STANDARD RESPONSE TIMES (90TH PERCENTILE)

Enter the response times in the appropriate boxes:

	METRO/URBAN	SUBURBAN/ RURAL	WILDERNESS	SYSTEMWIDE
BLS and CPR capable first responder	N/A	N/A	N/A	N/A
Early defibrillation responder	N/A	N/A	N/A	N/A
Advanced life support responder	N/A	N/A	N/A	N/A
Transport Ambulance	8 Minutes	12 / 16 Minutes	ASAP	N/A

TABLE 6: FACILITIES/CRITICAL CARE

County: Monterey County

Reporting Year: 2019 through 2021

Trauma

Trauma patients:

	2019	2020	2021
1. Number of patients meeting trauma triage criteria.	1640	1559	1207
2. Number of major trauma victims transported directly to a trauma center by ambulance.	1039	885	858
3. Number of major trauma patients transferred to a trauma center.	154	201	257
4. Number of patients meetings trauma triage criteria who weren't treated at a trauma center.	447	473	92

Emergency Departments

Total number of emergency departments	4
Number of referral emergency services	0
2. Number of standby emergency services	0
3. Number of basic emergency services	4
4. Number of comprehensive emergency services	0

Receiving Hospitals

1.	Number of receiving hospitals with written agreements	4
2.	Number of base hospitals with written agreements	3

Monterey County

TABLE 7: DISASTER MEDICAL

County:

Reporting Year: 2019 through 2021 SYSTEM RESOURCES Casualty Collections Points (CCP) a. Where are your CCPs located? N/A see 8.11 and 8.12 b. How are they staffed? N/A c. Do you have a supply system for supporting them for 72 hours? N/A 2. CISD Do you have a CISD provider with 24 hour capability? Medical Response Team 3. a. Do you have any team medical response capability? ☐ Yes ☒ No b. For each team, are they incorporated into your local response plan? N/A N/A c. Are they available for statewide response? d. Are they part of a formal out-of-state response system? N/A 4. Hazardous Materials a. Do you have any HazMat trained medical response teams? b. At what HazMat level are they trained? Level A c. Do you have the ability to do decontamination in an emergency room? d. Do you have the ability to do decontamination in the field? **OPERATIONS** 1. Are you using a Standardized Emergency Management System (SEMS) that incorporates a form of Incident Command System (ICS) structure? 2. What is the maximum number of local jurisdiction EOCs you will need to interact with in a disaster? 12 Cities and 20 special districts Have you tested your MCI Plan this year in a: a. real event? b. exercise?

TABLE 7: DISASTER MEDICAL (cont.)

4.	List all counties with which you have a written medical mutual aid agreement California Mutual Aid Region II Intra-Region Cooperative Agreement for Me Disaster Assistance	
5.	Do you have formal agreements with hospitals in your operational area to participate in disaster planning and response?	⊠ Yes □ No
6.	Do you have a formal agreements with community clinics in your operational areas to participate in disaster planning and response?	□ Yes ⊠ No
7.	Are you part of a multi-county EMS system for disaster response?	⊠ Yes □ No
8.	Are you a separate department or agency?	□ Yes ⊠ No
9.	If not, to whom do you report? Monterey County Health Dept.	
8.	If your agency is not in the Health Department, do you have a plan to coordinate public health and environmental health issues with the Health Department?	N/A

TABLE 8: RESOURCE DIRECTORY

R	eporting	Year:	2019
м	eboruna	rear.	2019

	Response/Transportation/Providers									
County: Monterey			Provider: _American Medical Response West Response Zone: _#1							
Address: 2511 Garden Rd Ste A140			Number of Ambulance Vehicles in Fleet:			r Fleet:	28			
	<u>Monterey</u>	, CA 93940								
Phone 831-718-9555 Number:			Average Number of Ambulances on Duty At 12:00 p.m. (noon) on Any Given Day:				19			
Written Co	ntract:	ntract: Medical Director:		System Available 24 Hours:		Level of Service:				
⊠ Yes □ No		No ⊠ Yes □ No ⊠		⊠ Yes □ No		port ransport		ALS BLS LALS	⋈ 9-1-1⋈ 7-Digit⋈ CCT⋈ IFT	⊠ Ground □ Air □ Water
		I	1							
Ownership:		If Public:	<u>If Public</u> :		<u>If Air:</u>			Air Cla	Classification:	
□ Public ⊠ Private		☐ Fire☐ Law☐ OtherExplain:	□ City □ State □ Feder	☐ County ☐ District al		tary ed Wing			Auxiliary R Air Ambula ALS Resc BLS Resc	ance ue
Fransportin	g Agencies	,			-			1		
<u> </u>	Number of e	r of responses mergency responses on-emergency responses		Num	number of tran ber of emergen ber of non-eme	cy transpo		orts		
			<u>Air </u>	<u>Ambulance Services</u>						
Total number of responses Number of emergency responses Number of non-emergency responses					Total numbe _ Number of e _ Number of n	mergency :	tran	sports	rts	

Number of non-emergency responses

Table 8: Resource Directory

Reporting	Year:	2020
	ı caı.	2020

Response/Transportation/Providers Provider: American Medical Response West Response Zone: #1 County: Monterey 2511 Garden Rd Ste A140 Number of Ambulance Vehicles in Fleet: Address: 28 Monterey, CA 93940 **Average Number of Ambulances on Duty** Phone 831-718-9555 19 At 12:00 p.m. (noon) on Any Given Day: Number: **Written Contract: System Available 24 Hours:** Level of Service: Medical Director: \bowtie ALS □ 9-1-1 ⊠ Ground □ Non-Transport □ BLS ☐ LALS □ CCT □ Water \boxtimes IFT Air Classification: Ownership: If Public: If Public: If Air: □ Public ☐ Fire ☐ City ☐ County ☐ Rotary ☐ Auxiliary Rescue State ☐ Fixed Wing □ Private □ Law District ☐ Air Ambulance □ Other ☐ Federal ☐ ALS Rescue Explain: □ BLS Rescue **Transporting Agencies** 23,552 Total number of responses **13,553** Total number of transports Number of emergency responses Number of emergency transports Number of non-emergency responses Number of non-emergency transports Air Ambulance Services Total number of responses Total number of transports Number of emergency responses Number of emergency transports

Number of non-emergency transports

Table 8: Resource Directory

Reporting	Year:	2021
	ı caı.	2021

Response/Transportation/Providers Provider: American Medical Response West Response Zone: #1 County: Monterey 2511 Garden Rd Ste A140 Number of Ambulance Vehicles in Fleet: Address: 28 Monterey, CA 93940 **Average Number of Ambulances on Duty** Phone 831-718-9555 19 At 12:00 p.m. (noon) on Any Given Day: Number: **Written Contract: System Available 24 Hours:** Level of Service: Medical Director: \bowtie ALS □ 9-1-1 ⊠ Ground □ Non-Transport □ BLS ☐ LALS □ CCT □ Water \boxtimes IFT Air Classification: Ownership: If Public: If Public: If Air: □ Public ☐ Fire ☐ City ☐ County ☐ Rotary ☐ Auxiliary Rescue State ☐ Fixed Wing □ Private □ Law District ☐ Air Ambulance □ Other ☐ Federal ☐ ALS Rescue Explain: □ BLS Rescue **Transporting Agencies 39,574** Total number of responses **25,555** Total number of transports Number of emergency responses Number of emergency transports Number of non-emergency responses Number of non-emergency transports Air Ambulance Services

Total number of responses

Number of emergency responses

Number of non-emergency responses

Total number of transports

Number of emergency transports

Number of non-emergency transports

Table 8: Resource Directory

Reporting Year: 2019 through 2021

Response/Transportation/Providers

County: N	/lonterey		Provider:	Big Sur Volunteer Fire	Brigade Respo	onse 2	Zone: Big Sur Coast
Address:	PO Box 5		Number of Ambulance Vehicles in Fleet:				
Phone 831-667-2113 Average Number of Ambulances Number: At 12:00 p.m. (noon) on Any Give						0	
Written C	ontract:	Medical Director:	System /	tem Available 24 Hours: Level of Service:			
☐ Yes ☒ No ☐ Yes		□ Yes ⊠ No	⊠ Yes	□ No	☐ Transport ⊠ Non-Transport		ALS ⊠ 9-1-1 ⊠ Ground BLS □ 7-Digit □ Air _ALS □ CCT □ Water □ IFT
						1	
<u>Owner</u>	ship:	<u>If Public:</u>	<u>If Public</u> :		<u>lf Air:</u>		Air Classification:
☐ Public ☐ Fire ☐ Law ☐ Other Explain:		□ Law □ Other	☐ City ☐ State ☐ Federa	☐ County ☐ District	☐ Rotary ☐ Auxiliary Rescue ☐ AlS Rescue ☐ BLS Rescue		
			Trai	nsporting Agencies			
N	lumber of er	r of responses mergency responses on-emergency responses	Total number of transports Number of emergency transports Number of non-emergency transports Air Ambulance Services				
N	lumber of er	r of responses mergency responses on-emergency responses			Total number of transp Number of emergency Number of non-emerg	trans	

Table 8: Resource Directory

Reporting Year: 2019 through 2021

Response/Transportation/Providers

County: Monterey			Provider:	Cachagua Fire Protec	ction District Respo	onse Z	Zone: Cachagua FPD	
Address:		alley, CA 93924		Number of Ambulanc	0			
Phone 831-659-7700 Number:				Average Number of A At 12:00 p.m. (noon)		0		
Written Co	ontract:	Medical Director:	System /	Available 24 Hours:	Level of Service:			
☐ Yes ☒ No ☐ Y		□ Yes ⊠ No	⊠ Yes	□ No	☐ Transport ⊠ Non-Transport	□ <i>F</i> ⊠ [
		160.11	16	D 11"			A. O	
Ownership: ☐ Public ☐ Private ☐ Law ☐ Other Explain:		□ Fire□ Law□ Other	□ City □ State □ Federa	Public: ☐ County ☑ District	If Air: ☐ Rotary ☐ Fixed Wing	□ Rotary □ Auxiliary Rescue		
			<u>Trar</u>	nsporting Agencies				
Nu	umber of er	r of responses mergency responses on-emergency responses	Total number of transports Number of emergency transports Number of non-emergency transports Air Ambulance Services					
Total number of responses Number of emergency responses Number of non-emergency responses			<u> </u>		Total number of transp Number of emergency Number of non-emerg	trans		

Reporting Year: 2019 through 2021

County: N	Monterey	Provider: CAL	FIRE (Carmel Highlands Fire Prote	ection District) Response	e Zone: Carmel Highlands PFD
Address:	2221 Gard	den Rd , CA 93940	Number of Ambulanc	e Vehicles in Fleet: 0	
Phone Number:	831-333-2		Average Number of A At 12:00 p.m. (noon)		
Written C	ontract:	Medical Director:	System Available 24 Hours:	Leve	el of Service:
⊠ Yes	□ No	□ Yes ⊠ No	⊠ Yes □ No	⊠ Non-Transport □	ALS ⊠ 9-1-1 ⊠ Ground BLS □ 7-Digit □ Air LALS □ CCT □ Water □ IFT
Owner	ship:	If Public:	If Public:	If Air:	Air Classification:
	blic vate	☑ Fire☐ Law☐ OtherExplain:	☐ City ☐ County ☐ State ☒ District ☐ Federal	☐ Rotary ☐ Fixed Wing	☐ Auxiliary Rescue☐ Air Ambulance☐ ALS Rescue☐ BLS Rescue
			Transporting Agencies		
N	lumber of er	r of responses mergency responses on-emergency responses	Air Ambulance Services	Total number of transports Number of emergency trans Number of non-emergency	nsports
N	lumber of er	r of responses mergency responses on-emergency responses	All Allibulative Services	Total number of transports Number of emergency transports Number of non-emergency	nsports

Reporting Year: 2019 through 2021

County:	Monterey	Provider:	CAL FIRE (Cypress Fire Protection	District) Respo	nse Zone:	Cypress FPD
Address:		den Rd , CA 93940	Number of Ambulanc	e Vehicles in Fleet:	0	
Phone Number:	831-333-2		Average Number of A At 12:00 p.m. (noon)		0	
Written	Contract:	Medical Director:	System Available 24 Hours:	<u>L</u>	evel of Serv	vice:
⊠ Yes	□ No	□ Yes ⊠ No	⊠ Yes □ No	☐ Transport 図 Non-Transport	⋈ ALS□ BLS□ LALS	⋈ 9-1-1⋈ Ground⋈ 7-Digit⋈ Air⋈ CCT⋈ Water⋈ IFT
Own	ership:	<u>lf Public:</u>	If Public:	<u>lf Air:</u>		Air Classification:
	Public Private	☑ Fire☐ Law☐ OtherExplain:	 □ City □ State □ District □ Federal 	☐ Rotary ☐ Fixed Wing		Auxiliary Rescue Air Ambulance ALS Rescue BLS Rescue
			Transporting Agencies			
	Number of er	r of responses mergency responses on-emergency responses	Air Ambulance Services	Total number of transport Number of emergency Number of non-emerge	transports	orts
	Number of er	r of responses mergency responses on-emergency responses		Total number of transport Number of emergency Number of non-emerge	transports	orts

Reporting Year: 2019 through 2021

County: N	Monterey	Provider: CAL	. FIRE (Pebble Beach Community S	ervices District) Response	e Zone: Pebble Beach CSD
Address:		rest Lake Rd	Number of Ambulance	e Vehicles in Fleet: 0	
Phone Number:	831-373-1	each, CA 93953 1274	Average Number of A At 12:00 p.m. (noon)		
Written C	Contract:	Medical Director:	System Available 24 Hours:	Leve	el of Service:
⊠ Yes	□ No	□ Yes ⊠ No	⊠ Yes □ No	Non-Transport □	ALS S 9-1-1 Ground BLS 7-Digit Air LALS CCT Water IFT
Owner	rship:	If Public:	If Public:	If Air:	Air Classification:
	ublic ivate	 ☐ Fire ☐ Law ☒ Other Explain: Community Services District 	 □ City □ State □ District □ Federal 	☐ Rotary ☐ Fixed Wing	☐ Auxiliary Rescue☐ Air Ambulance☐ ALS Rescue☐ BLS Rescue
			Transporting Agencies		
Total number of responses Number of emergency responses Number of non-emergency responses Total number of transports Number of emergency transports Number of non-emergency transports					
N	Number of e	r of responses mergency responses on-emergency responses	Air Ambulance Services	Total number of transports Number of emergency trans Number of non-emergency	nsports

Reporting Year: 2019 through 2021

County: _	Monterey		Provider:	CAL FIRE (Soledad)	Respo	onse Zone	e: City of Soledad
Address:	2221 Gard	den Rd , CA 93940		Number of Ambulanc	e Vehicles in Fleet:	0	
Phone Number:	831-333-2			Average Number of A At 12:00 p.m. (noon)		0	
Written	Contract:	Medical Director:	System	Available 24 Hours:	<u> </u>	Level of S	Service:
□ Yes	⊠ No	□ Yes ⊠ No	⊠ Yes	□ No	□ Transport⊠ Non-Transport	□ ALS ⊠ BLS □ LALS	☐ 7-Digit ☐ Air
Owne	ership:	<u>lf Public:</u>	<u>If</u>	Public:	<u>If Air:</u>		Air Classification:
	rublic rivate	☑ Fire☐ Law☐ OtherExplain:	⊠ City □ State □ Federa	☐ County ☐ District al	☐ Rotary ☐ Fixed Wing		☐ Auxiliary Rescue☐ Air Ambulance☐ ALS Rescue☐ BLS Rescue
			<u>Tra</u>	nsporting Agencies			
	Number of er	r of responses mergency responses on-emergency responses	<u>Air</u> /	Ambulance Services	Total number of transp Number of emergency Number of non-emerg	transport	
	Number of er	r of responses mergency responses on-emergency responses			Total number of transp Number of emergency Number of non-emerg	transport	

Reporting Year: 2019 through 2021

County: _	Monterey	Pro	ovider: CAL FIRE (South Montere	y County FPD) Response	Zone: SOMOCO		
Address:	2221 Gard Monterey,	den Rd , Ca. 93940	Number of Ambulanc	e Vehicles in Fleet: 0			
Phone Number:	831-333-2		Average Number of Ambulances on Duty 0 At 12:00 p.m. (noon) on Any Given Day:				
Written	Contract:	Medical Director:	System Available 24 Hours:	Leve	el of Service:		
□ Yes	⊠ No	□ Yes ⊠ No	⊠ Yes □ No	Non-Transport	ALS S 9-1-1 Ground BLS 7-Digit Air LALS CCT Water IFT		
Ownership: If Public:		If Public:	If Public:	If Air: Air Classification			
	ublic rivate	☑ Fire☐ Law☐ OtherExplain:	□ City□ County□ State□ District□ Federal	☐ Rotary ☐ Fixed Wing	☐ Auxiliary Rescue☐ Air Ambulance☐ ALS Rescue☐ BLS Rescue		
			Transporting Agencies				
	Number of er	r of responses mergency responses on-emergency responses	Air Ambulance Services	Total number of transports Number of emergency tran Number of non-emergency	nsports		
	Number of er	r of responses mergency responses on-emergency responses		Total number of transports Number of emergency tran Number of non-emergency	nsports		

Reporting Year: 2019 through 2021

County: N	Monterey	Provider: CA	L FIRE (Aromas Tri-County Fire Pr	otection District Response	Zone: Tri-County FPD
Address:	2221 Gard	den Rd , Ca. 93940	Number of Ambulanc	e Vehicles in Fleet: 0	
Phone Number:	831-333-2	2600	Average Number of A At 12:00 p.m. (noon)		
Written C	Contract:	Medical Director:	System Available 24 Hours:	Leve	l of Service:
□ Yes	⊠ No	□ Yes ⊠ No	⊠ Yes □ No	Non-Transport	ALS S 9-1-1 Ground BLS 7-Digit Air LALS CCT Water STFT
Owner	rship:	<u>If Public:</u>	If Public:	<u>If Air:</u>	Air Classification:
	iblic ivate	☑ Fire☐ Law☐ OtherExplain:	☐ City ☐ County ☐ State ☒ District ☐ Federal	☐ Rotary ☐ Fixed Wing	☐ Auxiliary Rescue☐ Air Ambulance☐ ALS Rescue☐ BLS Rescue
			Transporting Agencies		
N	Number of er	r of responses mergency responses on-emergency responses	Air Ambulance Services	Total number of transports Number of emergency tran Number of non-emergency	•
N	Number of er	r of responses mergency responses on-emergency responses		Total number of transports Number of emergency tran Number of non-emergency	•

Reporting Year: 2019

County:	Monterey		Provider:	CALSTAR	Respo	nse Zone:	Monterey County
Address:	4922 Baily McClellan	y Loop , CA 95652		Number of Ambulance	e Vehicles in Fleet:	8	
Phone Number:	916-921-4	1000		Average Number of A At 12:00 p.m. (noon)		8	
Written	Contract:	Medical Director:	System /	Available 24 Hours:	<u>L</u>	evel of Ser	vice:
⊠ Yes	□ No	⊠ Yes □ No	⊠ Yes	□ No	☑ Transport☐ Non-Transport	⋈ ALS□ BLS□ LALS	⋈ 9-1-1⋈ Ground⋈ 7-Digit⋈ Air⋈ CCT⋈ Water⋈ IFT
Own	ership:	<u>lf Public:</u>	<u>If</u>	Public:	<u>If Air:</u>		Air Classification:
	Public Private	☐ Fire ☐ Law ☐ Other Explain:	☐ City ☐ State ☐ Federa	☐ County ☐ District	⊠ Rotary⊠ Fixed Wing		Auxiliary RescueAir AmbulanceALS RescueBLS Rescue
			Trai	nsporting Agencies		·	
	Number of er	r of responses mergency responses on-emergency responses	<u>Air <i>I</i></u>	Ambulance Services	Total number of transponding Number of emergency Number of non-emergence	transports	orts
140	Number of er	r of responses mergency responses on-emergency responses		89	Total number of transponding Number of emergency Number of non-emergence	transports	orts

Reporting Year: 2020

County: N	Monterey		_ Provider:	CALSTAR	Respo	onse Zone	Monterey County
Address: Phone Number:	4922 Baily McClellan 916-921-4	, CA 95652		Number of Ambulance Average Number of A At 12:00 p.m. (noon)	Ambulances on Duty	8	
Written C	Contract:	Medical Director:	System	Available 24 Hours:	<u></u>	Level of Se	ervice:
⊠ Yes	□ No	⊠ Yes □ No	⊠ Yes	□ No	☑ Transport☐ Non-Transport	⊠ ALS □ BLS □ LALS	⋈ 9-1-1□ Ground⋈ 7-Digit⋈ Air□ CCT□ Water□ IFT
Owner	rship:	If Public:		Public:	If Air:		Air Classification:
_	ublic ivate	☐ Fire ☐ Law ☐ Other Explain:	☐ City ☐ State ☐ Feder	☐ County ☐ District	⊠ Rotary ⊠ Fixed Wing		☐ Auxiliary Rescue☒ Air Ambulance☐ ALS Rescue☐ BLS Rescue
			<u>Tra</u>	nsporting Agencies		1	
N	Number of er	r of responses mergency responses on-emergency responses			Total number of transp Number of emergency Number of non-emerg	transports	
			<u>Air /</u>	Ambulance Services			
N	Number of er	r of responses mergency responses on-emergency responses			Total number of transp Number of emergency Number of non-emerg	transports	

Reporting Year: **2021**

County: _	Monterey		_ Provider:	CALSTAR	Respo	onse Zone:	: Monterey County
Address: Phone Number:	4922 Baily McClellan 916-921-4	, CA 95652		Average Number of A At 12:00 p.m. (noon)	Ambulances on Duty	8	
Written C	Contract:	Medical Director:	System	Available 24 Hours:		Level of Se	ervice:
	□ No	⊠ Yes □ No	⊠ Yes	_	☑ Transport☐ Non-Transport	⊠ ALS □ BLS □ LALS	⋈ 9-1-1 □ Ground⋈ 7-Digit ⋈ Air□ CCT □ Water□ IFT
Owne	rship:	If Public:	If	Public:	If Air:		Air Classification:
□ Pu	ublic ivate	☐ Fire ☐ Law ☐ Other Explain:	☐ City ☐ State ☐ Feder	☐ County ☐ District	⊠ Rotary ⊠ Fixed Wing		☐ Auxiliary Rescue☒ Air Ambulance☐ ALS Rescue☐ BLS Rescue
			<u>Tra</u>	nsporting Agencies			
N	Number of er	r of responses mergency responses on-emergency responses			Total number of transp Number of emergency Number of non-emerg	transports	ports
			<u>Air /</u>	Ambulance Services			
N	Number of er	r of responses mergency responses on-emergency responses		53	Total number of transp Number of emergency Number of non-emerg	transports	ports

Reporting Year: 2019 through 2021

County: N	/lonterey		Provider: Camp Roberts Emer	gency Services Respons	se Zone: Camp Roberts
Address:		Roberts Hwy 101, Bldg 405 berts, CA 93451	Number of Ambulan	ce Vehicles in Fleet:	0
Phone Number:	831-238-8	3220	Average Number of At 12:00 p.m. (noon)	,	0
Written C	ontract:	Medical Director:	System Available 24 Hours:	Lev	vel of Service:
□ Yes I	⊠ No	□ Yes ⊠ No	⊠ Yes □ No	Non-Transport □	□ ALS □ 9-1-1 □ Ground □ BLS □ 7-Digit □ Air □ LALS □ CCT □ Water □ IFT
Owner	shin	If Public:	If Public:	If Air:	Air Classification:
⊠ Pul	blic vate	☐ Law ☐ Other Explain:	☐ City ☐ County ☐ State ☐ District ☐ Federal	□ Rotary □ Fixed Wing	☐ Auxiliary Rescue ☐ Air Ambulance ☐ ALS Rescue ☐ BLS Rescue
			Transporting Agencies		
N	lumber of er	r of responses mergency responses on-emergency responses	Air Ambulance Services	Total number of transpor Number of emergency tra Number of non-emergen	ansports
N	lumber of er	r of responses mergency responses on-emergency responses		_ Total number of transpor _ Number of emergency tra _ Number of non-emergen	ansports

Reporting	Year:	2019
	ı caı.	2013

County: _	Monterey		Provider:	City of Carmel Ambula	ance Respo	onse Zone	: Carmel-by-the-Sea
Address:	PO Box C			Number of Ambulance	ce Vehicles in Fleet:	2	
Phone Number:	831-718-9			Average Number of At 12:00 p.m. (noon)		1	
Written (Contract:	Medical Director:	System /	Available 24 Hours:	<u> </u>	Level of Se	ervice:
⊠ Yes	□ No	□ Yes ⊠ No	⊠ Yes	□ No	☑ Transport☐ Non-Transport	⊠ ALS □ BLS □ LALS	⋈ 9-1-1⋈ Ground□ 7-Digit□ Air□ CCT□ Water□ IFT
Owne	ership:	<u>lf Public:</u>	<u></u>	Public:	<u>If Air:</u>		Air Classification:
	ublic rivate	☑ Fire☐ Law☐ OtherExplain:	⊠ City□ State□ Federa	☐ County ☐ District	☐ Rotary ☐ Fixed Wing		☐ Auxiliary Rescue☐ Air Ambulance☐ ALS Rescue☐ BLS Rescue
			<u>Tra</u>	nsporting Agencies		•	
	Number of er	r of responses mergency responses on-emergency responses	<u>Air <i>I</i></u>	720 Ambulance Services	Total number of transp Number of emergency Number of non-emerg	transports	
	Number of er	r of responses mergency responses on-emergency responses			Total number of transp Number of emergency Number of non-emerg	transports	

Reporting Year: 2020

County: _	Monterey		Provider: City of Carmel Ambulance Response Zone:			Zone: _	Carmel-by-t	he-Sea		
Address:	PO Box C			Number of Ambulance	e Vehicles in Fleet:	2				
Phone Number:	831-718-9		Average Number of Ambulances on Du At 12:00 p.m. (noon) on Any Given Day			1				
Written C	Contract:	Medical Director:	<u>System</u>	Available 24 Hours:		Level	evel of Service:			
⊠ Yes	□ No	□ Yes ⊠ No	⊠ Yes	□ No	☑ Transport☐ Non-Transport		ALS BLS LALS	⋈ 9-1-1□ 7-Digit□ CCT□ IFT	☑ Ground☐ Air☐ Water	
⊠ Pı	ership: ublic rivate	If Public: ☑ Fire ☐ Law ☐ Other Explain:	_ <u>If</u> ⊠ City □ State □ Federa	Public: ☐ County ☐ District al	If Air: ☐ Rotary ☐ Fixed Wing			Air Classific Auxiliary Ro Air Ambula ALS Rescu BLS Rescu	escue nce e	
			<u>Tra</u>	nsporting Agencies						
1	Number of er	r of responses mergency responses on-emergency responses		658	Total number of transp Number of emergency Number of non-emerg	trans		ts		
1	Number of er	r of responses mergency responses on-emergency responses	<u>Air <i>I</i></u>	Ambulance Services	Total number of transp Number of emergency Number of non-emerg	trans		ts		

Reporting	Year:	2021
	ı caı.	2021

Response/Transportation/Providers Provider: City of Carmel Ambulance County: Monterey **Response Zone:** Carmel-by-the-Sea Address: PO Box CC Number of Ambulance Vehicles in Fleet: Carmel, CA 93921 Phone 831-718-9555 **Average Number of Ambulances on Duty** At 12:00 p.m. (noon) on Any Given Day: Number: **Written Contract: Level of Service: Medical Director: System Available 24 Hours:** ⊠ Yes □ No. ☐ Yes ☒ No \boxtimes ALS ⊠ 9-1-1 ⊠ Ground ☐ Non-Transport □ BLS ☐ 7-Digit ☐ Air ☐ LALS □ CCT ☐ Water □ IFT Ownership: If Public: If Public: If Air: Air Classification: City ☐ County ☐ Auxiliary Rescue Public ⊠ Fire ☐ Rotary State ☐ Fixed Wing ☐ Air Ambulance ☐ District Private ☐ Law ☐ ALS Rescue □ Other ☐ Federal Explain: □ BLS Rescue **Transporting Agencies** 1340 Total number of responses 800 Total number of transports Number of emergency responses Number of emergency transports Number of non-emergency responses Number of non-emergency transports **Air Ambulance Services** Total number of responses Total number of transports Number of emergency responses Number of emergency transports Number of non-emergency responses Number of non-emergency transports

Reporting Year: 2019 through 2021

County: N	Monterey	P	rovider: California Correctional Tra	aining Facility Respon	se Zone: State Prison			
Address:	Hwy 101 Soledad,	Soledad CA 93960	Number of Ambulance	ce Vehicles in Fleet:	0			
Phone Number:	831-678-5		Average Number of At 12:00 p.m. (noon)		0			
Written C	ontract:	Medical Director:	System Available 24 Hours:	Level of Service:				
□ Yes	⊠ No	□ Yes ⊠ No	⊠ Yes □ No	Non-Transport Non	□ ALS □ 9-1-1 □ Ground □ BLS □ 7-Digit □ Air □ LALS □ CCT □ Water □ IFT			
Ownership: If Public:		If Public:	If Public:	If Air:	Air Classification:			
	blic vate	☑ Fire☐ Law☑ OtherExplain: Corrections	☐ City ☐ County ☑ State ☐ District ☐ Federal	☐ Rotary ☐ Fixed Wing	☐ Auxiliary Rescue☐ Air Ambulance☐ ALS Rescue☐ BLS Rescue			
			Transporting Agencies					
Total number of responses Number of emergency responses Number of non-emergency response			<u></u>					
N	lumber of er	r of responses mergency responses on-emergency responses	Air Ambulance Services	Total number of transport Number of emergency transport Number of non-emergen	ansports			

Reporting Year: 2019

County: _	Monterey		Provider:	California Highway Pa	atrol Respo	onse Zo	ne: Monterey County	
Address:	5020 Win	g Ave lles, CA 93446		Number of Ambulanc	e Vehicles in Fleet:	1		
Phone Number:	805-239-3	3553		Average Number of A At 12:00 p.m. (noon)		1		
Written (Contract:	Medical Director:	System /	Ī	Level of Service:			
□ Yes	⊠ No	□ Yes ⊠ No	⊠ Yes	□ No	☑ Transport☐ Non-Transport	⊠ ALS	.S □ 7-Digit ⊠ Air	
Owne	ership:	If Public:	If	Public:	If Air:		Air Classification:	
⊠ P	ublic rivate	☐ Fire ☑ Law ☐ Other Explain:	☐ City ☑ State ☐ Federa	☐ County ☐ District	⊠ Rotary □ Fixed Wing		☐ Auxiliary Rescue☐ Air Ambulance☑ ALS Rescue☐ BLS Rescue	
			Trai	nsporting Agencies		1		
	Number of er	r of responses mergency responses on-emergency responses			Total number of transp Number of emergency Number of non-emerge	transpo		
	Number of er	r of responses mergency responses on-emergency responses	<u>Air <i>I</i></u>	Ambulance Services 11	Total number of transp Number of emergency Number of non-emerge	transpo		

Reporting Year: 2020

County: _	Monterey		_ Provider:	California Highway Pa	atrol Resp	onse Z	one: Monterey County	
Address:	5020 Win	g Ave bles, CA 93446		Number of Ambulance	ce Vehicles in Fleet:	1		
Phone Number:	805-239-3		Average Number of Ambulances on Duty 1 At 12:00 p.m. (noon) on Any Given Day:					
Written (Contract:	Medical Director:	System	Available 24 Hours:	Level of Service:			
□ Yes	⊠ No	□ Yes ⊠ No	⊠ Yes	□ No	☑ Transport☐ Non-Transport	⊠ A □ B □ L	BLS □ 7-Digit ⊠ Air	
Owne	ership:	If Public:	If	Public:	If Air:		Air Classification:	
⊠ Pı	ublic rivate	☐ Fire ☑ Law ☐ Other Explain:	☐ City ☑ State ☐ Federa	☐ County ☐ District	Rotary □ Fixed Wing		 ☐ Auxiliary Rescue ☐ Air Ambulance ☑ ALS Rescue ☐ BLS Rescue 	
			<u>Tra</u>	nsporting Agencies		•		
Total number of responses Number of emergency responses Number of non-emergency responses			Total number of transports Number of emergency transports Number of non-emergency transports					
			Air A	Ambulance Services				
i	Number of e	r of responses mergency responses on-emergency responses		3	Total number of transp Number of emergency Number of non-emerg	/ transp		

Reporting Year: 2021

County: _	Monterey		Provider:	California Highway Pa	atrol Respo	onse Z	one: Monterey County		
Address:	5020 Wing	g Ave lles, CA 93446		Number of Ambulanc	e Vehicles in Fleet:	1			
Phone Number:	805-239-3	3553		Average Number of A At 12:00 p.m. (noon)		1			
Written (Contract:	Medical Director:	System Available 24 Hours: Level 6			_evel o	of Service:		
□ Yes	⊠ No	□ Yes ⊠ No	⊠ Yes	□ No	☑ Transport☐ Non-Transport	⊠ Al □ B □ LA	LS □ 7-Digit ⊠ Air		
Owne	ership:	If Public:	If	Public:	If Air:		Air Classification:		
⊠ Pı	ublic rivate	☐ Fire ☑ Law ☐ Other Explain:	☐ City ☑ State ☐ Federa	☐ County ☐ District	⊠ Rotary □ Fixed Wing		☐ Auxiliary Rescue☐ Air Ambulance☑ ALS Rescue☐ BLS Rescue		
			Trai	nsporting Agencies					
	Number of er	r of responses mergency responses on-emergency responses		<u> </u>	Total number of transp Number of emergency Number of non-emerge	transp			
	Number of er	r of responses mergency responses on-emergency responses	<u>Air A</u>	Ambulance Services 4	Total number of transp Number of emergency Number of non-emerge	transp			

Reporting Year: 2019 through 2021

County: N	Monterey		Provider:	City of Marina Fire De	partment Respo	onse Zone	e: City of Marina	
Address:	211 Hillor			Number of Ambulanc	e Vehicles in Fleet:	0		
Phone Number:	831-718-9			Average Number of A At 12:00 p.m. (noon)		0		
Written C	ontract:	Medical Director:	System /	Available 24 Hours:	Level of Service:			
□ Yes	⊠ No	□ Yes ⊠ No	⊠ Yes	□ No	□ Transport⋈ Non-Transport	□ ALS □ BLS □ LALS	•	
Owner	ehin:	If Public:	lf.	Public:	If Air:		Air Classification:	
⊠ Pu	blic vate	☐ Law ☐ Other Explain:	☐ City☐ State☐ Federa	☐ County ☐ District	☐ Rotary ☐ Fixed Wing		☐ Auxiliary Rescue ☐ Air Ambulance ☐ ALS Rescue ☐ BLS Rescue	
			<u>Trai</u>	nsporting Agencies		,		
Total number of responses Number of emergency responses Number of non-emergency responses			Total number of transports Number of emergency transports Number of non-emergency transports Air Ambulance Services					
N	lumber of er	r of responses mergency responses on-emergency responses			Total number of transp Number of emergency Number of non-emerg	transports		

Reporting `	Year:	2019
-------------	-------	------

County: _	Monterey		Provider:	Fort Hunter-Liggett Fir	re Department Respo	onse	Zone: FHL US Army Garrison
Address:	T-120 Infa			Number of Ambulanc	e Vehicles in Fleet:	2	
Phone Number:	831-678-5		Average Number of Ambulances on Duty 1 At 12:00 p.m. (noon) on Any Given Day:				
Written C	Contract:	Medical Director:	System Available 24 Hours: Level of Service:			of Service:	
⊠ Yes	□ No	□ Yes ⊠ No	⊠ Yes	□ No	☑ Transport☐ Non-Transport		ALS ⊠ 9-1-1 ⊠ Ground BLS □ 7-Digit □ Air LALS □ CCT □ Water □ IFT
Ownership: If Public:		lf I	Public:	If Air:		Air Classification:	
⊠ Pu	iblic ivate	☑ Fire☐ Law☐ OtherExplain:	☐ City ☐ State ☑ Federa	☐ County ☐ District	☐ Rotary ☐ Fixed Wing		☐ Auxiliary Rescue☐ Air Ambulance☐ ALS Rescue☐ BLS Rescue
			<u>Tran</u>	sporting Agencies			
Unavail Total number of responses Number of emergency responses Number of non-emergency responses			Unavail Total number of transports Number of emergency transports Number of non-emergency transports Air Ambulance Services				
N	Number of er	of responses mergency responses on-emergency responses			Total number of transp Number of emergency Number of non-emerg	trans	•

Reporting Year:	2020

County:	Monterey		Provider: Fort I	Hunter-Liggett Fir	re Department Respo	onse Z	Zone: FHL US Army Garrison	<u>1</u>
Address:	T-120 Infa	/	Numb	er of Ambulanc	e Vehicles in Fleet:	2		
Phone Number:	Jolon, Ca 831-678-5				ambulances on Duty on Any Given Day:	1		
Written C	Contract:	Medical Director:	System Availal	ble 24 Hours:	Ī	_evel	of Service:	
⊠ Yes	□ No	□ Yes ⊠ No	⊠ Yes □ No	0	☑ Transport☐ Non-Transport		ALS ⊠ 9-1-1 ⊠ Groun BLS □ 7-Digit □ Air LALS □ CCT □ Water □ IFT	ıd
Ownership: If Public:		<u>If Public:</u>	<u>If Public</u> :		<u>lf Air:</u>		Air Classification:	
	ublic ivate	☑ Fire☐ Law☐ OtherExplain:	☐ City ☐ ☐ State ☐ ☐ Federal	County District	☐ Rotary ☐ Fixed Wing		☐ Auxiliary Rescue☐ Air Ambulance☐ ALS Rescue☐ BLS Rescue	
			Transport	ing Agencies				
Total number of responses Number of emergency responses Number of non-emergency responses		Total number of transports Number of emergency transports Number of non-emergency transports						
			Air Ambula	ance Services				
	Number of er	r of responses mergency responses on-emergency responses			Total number of transp Number of emergency Number of non-emergency	trans		

Reporting Year: 2	021							
		Response	/Transportation/Provi	ders				
County: Monterey		_ Provider:	Fort Hunter-Liggett Fi	re Department Respo	onse	Zone:	FHL US Arr	ny Garrison
Address: T-120 Infantry Rd Jolon, CA 93928			Number of Ambulance		2			
Phone 831-678 Number:	-5922		Average Number of A At 12:00 p.m. (noon)		1			
Written Contract:	Medical Director:	System	Available 24 Hours:	<u> </u>	_evel	of Serv	/ice:	
⊠ Yes □ No	□ Yes ⊠ No	⊠ Yes	□ No	☑ Transport☐ Non-Transport		ALS BLS LALS	⋈ 9-1-1□ 7-Digit□ CCT□ IFT	⊠ Ground □ Air □ Water
Ownership:	If Public:	<u>If</u>	Public:	<u>If Air:</u>		;	Air Classific	ation:
⊠ Public □ Private	☑ Fire☐ Law☐ OtherExplain:	☐ City ☐ State ☑ Federa	☐ County ☐ District	☐ Rotary ☐ Fixed Wing			Auxiliary R Air Ambula ALS Rescu BLS Rescu	nce ie
	,	Tra	nsporting Agencies					
Number of e	er of responses emergency responses non-emergency responses		<u>29</u>	Total number of transp Number of emergency Number of non-emerg	trans		rts	
		<u>Air A</u>	Ambulance Services					
Number of e	er of responses emergency responses non-emergency responses			Total number of transp Number of emergency Number of non-emerg	trans		rts	

Reporting Year: 2019 through 2021

County: N	lonterey P	Provider: City of Gonzales F	rire Department Response Zone:	Cities of Gonzalez & Go	nzalez Rural Fire Protection District			
Address:	PO Box 6	47 , CA 93926	Number of Ambulanc	e Vehicles in Fleet: 0				
Phone Number:	831-675-5			Average Number of Ambulances on Duty 0 At 12:00 p.m. (noon) on Any Given Day:				
Written Co	ontract:	Medical Director:	System Available 24 Hours:	Level of Service:				
□ Yes □	⊠ No	□ Yes ⊠ No	⊠ Yes □ No	⊠ Non-Transport ⊠	ALS ⊠ 9-1-1 ⊠ Ground BLS □ 7-Digit □ Air LALS □ CCT □ Water □ IFT			
Ownership: If Public:		<u>If Public:</u>	<u>If Public</u> :	<u>lf Air:</u>	Air Classification:			
⊠ Pul □ Priv	blic vate	☑ Fire☐ Law☐ OtherExplain: Public Safety	⊠ City□ County□ State□ District□ Federal	☐ Rotary ☐ Fixed Wing	☐ Auxiliary Rescue☐ Air Ambulance☐ ALS Rescue☐ BLS Rescue			
			Transporting Agencies					
Total number of responses Number of emergency responses Number of non-emergency responses			Total number of transports Number of emergency transports Number of non-emergency transports					
			Air Ambulance Services					
N	umber of er	of responses mergency responses on-emergency responses		Total number of transports Number of emergency tra Number of non-emergence	nsports			

Reporting Year: 2019 through 2021

County: N	Monterey	Provider:	City of Greenfield Fire Department	Response Zone: City	of Greenfield and Greenfield FPD		
Address:	380 Oak /	Ave d, CA 93927	Number of Ambulanc	e Vehicles in Fleet:	0		
Phone Number:	831-674-5		Average Number of A At 12:00 p.m. (noon)		0		
Written C	ontract:	Medical Director:	System Available 24 Hours:	Lev	Level of Service:		
□ Yes	⊠ No	□ Yes ⊠ No	⊠ Yes □ No	⊠ Non-Transport □	□ ALS		
Ownership: If Public:		If Public:	If Public:	<u>If Air:</u>	Air Classification:		
	☑ Public ☑ Fire ☑ City ☐ ☐ Private ☐ Law ☐ State ☑ ☐ Other ☐ Federal Explain:			☐ Rotary ☐ Fixed Wing	☐ Auxiliary Rescue☐ Air Ambulance☐ ALS Rescue☐ BLS Rescue		
			Transporting Agencies				
Total number of responses Number of emergency responses Number of non-emergency responses			Total number of transports Number of emergency transports Number of non-emergency transports				
_		,	Air Ambulance Services				
N	lumber of er	r of responses mergency responses on-emergency responses		Total number of transpor Number of emergency tra Number of non-emergen	ansports		

Reporting Year: 2019 through 2021

County: _	Monterey		Provider:	City of King Fire Depart	artment Resp	onse Zo	ne: City of King City		
Address:	PO Box 2 King City,	550 CA 93930		Number of Ambulance	ce Vehicles in Fleet:	0			
Phone Number:	831-385-3			Average Number of At 12:00 p.m. (noon)		0			
Written C	Contract:	Medical Director:	System	Available 24 Hours:		Level of Service:			
□ Yes	⊠ No	□ Yes ⊠ No	⊠ Yes	□ No	☐ Transport ⊠ Non-Transport	□ ALS	S □ 7-Digit □ Air		
Ownership: If Public:		<u>lf Public:</u>	<u>If Public</u> :		<u>If Air:</u>		Air Classification:		
	ublic rivate	☑ Fire☐ Law☐ OtherExplain:	⊠ City □ State □ Federa	☐ County ☐ District al	☐ Rotary ☐ Fixed Wing		☐ Auxiliary Rescue☐ Air Ambulance☐ ALS Rescue☐ BLS Rescue		
			<u>Tra</u>	nsporting Agencies		·			
Total number of responses Number of emergency responses Number of non-emergency responses			Total number of transports Number of emergency transports Number of non-emergency transports Air Ambulance Services						
Total number of responses Number of emergency responses Number of non-emergency responses					Total number of transp Number of emergency Number of non-emerg	transpo			

Reporting Year: 2019

County: _	Monterey	Provider: _ M	onterey County Regional Fire Prote	ction District/CVFA R	esponse Zone: _#3
Address:	19900 Po		Number of Ambuland	ce Vehicles in Fleet:	5
Phone Number:	831-472-2		Average Number of A At 12:00 p.m. (noon)		3
Written (Contract:	Medical Director:	System Available 24 Hours:	Lev	vel of Service:
⊠ Yes	□ No	□ Yes ⊠ No	⊠ Yes □ No	☐ Non-Transport [☐ ALS ☐ 9-1-1 ☐ Ground ☐ BLS ☐ 7-Digit ☐ Air ☐ CCT ☐ Water ☐ IFT
Owne	ership:	<u>lf Public:</u>	If Public:	If Air:	Air Classification:
	ublic rivate	☑ Fire☐ Law☐ OtherExplain:	 □ City □ State □ District □ Federal 	☐ Rotary ☐ Fixed Wing	☐ Auxiliary Rescue☐ Air Ambulance☐ ALS Rescue☐ BLS Rescue
			Transporting Agencies		
	Number of er	of responses mergency responses on-emergency responses	1,036 Air Ambulance Services	Total number of transpor Number of emergency tra Number of non-emergen	ansports
	Number of er	of responses mergency responses on-emergency responses		Total number of transpor Number of emergency tra Number of non-emergen	ansports

Reporting Year: 2020

County: _	Monterey	Provider	Monterey County Regional Fire	Protection District/CVFA F	Response Zone: #3				
Address:	19900 Po Salinas, C		Number of Ambulanc	ce Vehicles in Fleet: 5					
Phone Number:	831-472-2		Average Number of A At 12:00 p.m. (noon)						
Written	Contract:	Medical Director:	System Available 24 Hours:	Level of Service:					
⊠ Yes	□ No	□ Yes ⊠ No	⊠ Yes □ No	□ Non-Transport □	ALS ⊠ 9-1-1 ⊠ Ground BLS □ 7-Digit □ Air LALS □ CCT □ Water □ IFT				
_									
⊠ P	ership: Public Private	If Public: ☑ Fire ☐ Law ☐ Other Explain:		If Air: ☐ Rotary ☐ Fixed Wing	Air Classification: Auxiliary Rescue Air Ambulance ALS Rescue BLS Rescue				
			Transporting Agencies						
1,417 Total number of responses Number of emergency responses Number of non-emergency responses			 908 Total number of transports Number of emergency transports Number of non-emergency transports 						
	Number of er	of responses mergency responses on-emergency responses	Air Ambulance Services	Total number of transports Number of emergency tran Number of non-emergency	•				

Reporting Year: 2021

County: N	Monterey	Provider:	Monterey County Regional Fire Pro	tection District/CVFA R	Response Zone: #3				
Address:	19900 Po		Number of Ambulanc	e Vehicles in Fleet:	5				
Phone Number:	Salinas, C 831-472-2		Average Number of A At 12:00 p.m. (noon)		3				
Written C	Contract:	Medical Director:	System Available 24 Hours:	Level of Service:					
⊠ Yes	□ No	□ Yes ⊠ No	⊠ Yes □ No	☐ Non-Transport	□ ALS				
⊠ Pu	Ownership: ☐ Public ☐ Private ☐ Law ☐ Other Explain:		If Public: □ City □ County □ State ⊠ District □ Federal	<u>If Air:</u> ☐ Rotary ☐ Fixed Wing	Air Classification: ☐ Auxiliary Rescue ☐ Air Ambulance ☐ ALS Rescue ☐ BLS Rescue				
			Transporting Agencies						
1,355 Total number of responses Number of emergency responses Number of non-emergency responses			 Total number of transports Number of emergency transports Number of non-emergency transports Air Ambulance Services						
Total number of responses Number of emergency responses Number of non-emergency responses				Total number of transport Number of emergency transport Number of non-emergen	ansports				

Reporting Year: 2019

County: _	Monterey		Provider:	Mercy Air Service	Respo	onse	Zone:	Monterey C	ounty
Address:	1670 Miro Rialto, CA 909-829-7	92376		Average Number of	nce Vehicles in Fleet: Ambulances on Duty	1			
Number:				At 12:00 p.m. (noon					
Written	Contract:	Medical Director:	System /	Available 24 Hours:	Level of Service:				
⊠ Yes	□ No	⊠ Yes □ No	⊠ Yes	□ No	☑ Transport☐ Non-Transport		ALS BLS LALS	⋈ 9-1-1□ 7-Digit□ CCT□ IFT	☐ Ground☒ Air☐ Water
Ownership: If Public:		<u>If Public:</u>	<u>If</u>	Public:	If Air:			Air Classific	ation:
	Public Private	☐ Fire ☐ Law ☐ Other Explain:	☐ City ☐ State ☐ Federa	☐ County ☐ District	⊠ Rotary □ Fixed Wing			Auxiliary R Air Ambula ALS Rescu BLS Rescu	nce ie
			<u>Trai</u>	nsporting Agencies					
	Number of er	of responses mergency responses on-emergency responses	<u>Air <i>I</i></u>	Ambulance Services	Total number of transp Number of emergency Number of non-emerg	trans		rts	
	Number of er	of responses mergency responses on-emergency responses			Total number of transp Number of emergency Number of non-emerg	trans	•	rts	

Reporting Year: 2020

County: _	Monterey		Provider:	Mercy Air Service	Respo	onse Zone	: Monterey County
Address: Phone Number:	1670 Miro Rialto, CA 909-829-7	N 92376	Average Number of Ambulances on Duty At 12:00 p.m. (noon) on Any Given Day:				
Written (Contract:	Medical Director:	System Available 24 Hours: Level of Service:				
	□ No	⊠ Yes □ No	⊠ Yes	_	☐ Transport☐ Non-Transport	⊠ ALS □ BLS □ LALS	□ 9-1-1 □ Ground□ 7-Digit □ Air
Owne	ership:	If Public:	If	Public:	If Air:		Air Classification:
□ Pt	ublic rivate	☐ Fire ☐ Law ☐ Other Explain:	□ City □ State □ Federa	☐ County ☐ District	⊠ Rotary □ Fixed Wing		 ☐ Auxiliary Rescue ☑ Air Ambulance ☐ ALS Rescue ☐ BLS Rescue
			Tra	nsporting Agencies		<u> </u>	
Total number of responses Number of emergency responses Number of non-emergency responses			Total number of transports Number of emergency transports Number of non-emergency transports Air Ambulance Services				
93 Total number of responses Number of emergency responses Number of non-emergency responses			<u>, ,</u>	38	Total number of transp Number of emergency Number of non-emergency	transports	

Reporting Year: 2021

County:	Monterey		Provider:	Mercy Air Service	Respo	onse Zone	e: Monterey County
Address: Phone Number:	1670 Mirc Rialto, CA 909-829-7	N 92376	Average Number of Ambulances on Duty At 12:00 p.m. (noon) on Any Given Day:				
Written (Contract:	Medical Director:	System	Available 24 Hours:		_evel of S	Service:
	□ No	⊠ Yes □ No	⊠ Yes	_	☑ Transport☐ Non-Transport	⊠ ALS □ BLS □ LALS	□ 9-1-1 □ Ground □ 7-Digit ⊠ Air
Ownership: If Public:			le le	Public:	If Air:		Air Classification:
□ Pu	ublic rivate	If Public: ☐ Fire ☐ Law ☐ Other Explain:	☐ City ☐ State ☐ Federa	☐ County ☐ District	Rotary □ Fixed Wing		Air Classification. □ Auxiliary Rescue □ Air Ambulance □ ALS Rescue □ BLS Rescue
			Tra	nsporting Agencies	,		
Total number of responses Number of emergency responses Number of non-emergency responses			Total number of transports Number of emergency transports Number of non-emergency transports Air Ambulance Services				
24 Total number of responses Number of emergency responses Number of non-emergency responses				<u>8</u> 	Total number of transp Number of emergency Number of non-emerge	transports	

Reporting Year: 2019 through 2021

County: N	Monterey		Provider:	Mid Coast Fire Brigad	e Respo	onse Zone:	Mid Coast
Address:	-	lo Colorado Canyon , CA 93923		Number of Ambulanc	e Vehicles in Fleet:	0	
Phone Number:	831-624-8			Average Number of A At 12:00 p.m. (noon)		0	
Written C	Contract:	Medical Director:	System	Available 24 Hours:	<u> </u>	Level of Se	rvice:
□ Yes	⊠ No	□ Yes ⊠ No	⊠ Yes	□ No	☐ Transport☒ Non-Transport	□ ALS ⋈ BLS □ LALS	⋈ 9-1-1⋈ Ground□ 7-Digit□ Air□ CCT□ Water□ IFT
Owner	rship:	If Public:		Public:	If Air:		Air Classification:
	iblic ivate	☐ Law ☐ Other Explain:	☐ City ☐ State ☐ Federa	☑ County☐ District	☐ Rotary ☐ Fixed Wing) () ()	☐ Auxiliary Rescue☐ Air Ambulance☐ ALS Rescue☐ BLS Rescue
			Tra	nsporting Agencies			
Total number of responses Number of emergency responses Number of non-emergency responses			<u>Air</u> /	Ambulance Services	Total number of transp Number of emergency Number of non-emerg	transports	orts
Total number of responses Number of emergency responses Number of non-emergency responses					Total number of transp Number of emergency Number of non-emerg	transports	orts

Reporting Year: 2019 through 2021

County: N	Monterey	Provider: City of Montered	ey Fire Department Response Zo	one: Cities of Monterey, C	Carmel, Sand City and Pacific Grove			
Address:	610 Pacifi	c St CA 93940	Number of Ambulance	e Vehicles in Fleet: 0				
Phone Number:	831-646-3	3900	Average Number of Ambulances on Duty 0 At 12:00 p.m. (noon) on Any Given Day:					
Written C	Contract:	Medical Director:	System Available 24 Hours:	lable 24 Hours: Level of Service:				
⊠ Yes	□ No	□ Yes ⊠ No	⊠ Yes □ No	Non-Transport □	☐ ALS ☑ 9-1-1 ☑ Ground ☐ BLS ☐ 7-Digit ☐ Air ☐ LALS ☐ CCT ☐ Water ☐ IFT			
Ownership: If Public:		<u>If Public</u> :	<u>If Air:</u>	Air Classification:				
	blic vate	☑ Fire☐ Law☐ OtherExplain:	⊠ City□ State□ District□ Federal	☐ Rotary ☐ Fixed Wing	☐ Auxiliary Rescue☐ Air Ambulance☐ ALS Rescue☐ BLS Rescue			
			Transporting Agencies					
N	lumber of er	r of responses mergency responses on-emergency responses	Total number of transports Number of emergency transports Number of non-emergency transports Air Ambulance Services					
N	lumber of er	r of responses mergency responses on-emergency responses		Total number of transport Number of emergency tra Number of non-emergence	nsports			

Reporting Year: 2019 through 2021

County: _	Monterey		Provider:	Monterey County Park	ks Resp	onse Zon	Monterey County Parks		
Address:	2610 San Bradley, (Antonio Rd CA 93426		Number of Ambulance	e Vehicles in Fleet:	0			
Phone Number:	831-472-2			Average Number of A At 12:00 p.m. (noon)		0			
Written C	Contract:	Medical Director:	System /	Available 24 Hours:	Level of Service:				
☐ Yes	⊠ No	□ Yes ⊠ No	⊠ Yes	□ No	□ Transport ☑ Non-Transport	□ ALS ⊠ BLS □ LAL	S □ 7-Digit □ Air		
Owne	rship:	If Public:	<u>If</u>	Public:	If Air:		Air Classification:		
	ublic rivate	☐ Fire ☑ Law ☐ Other Explain:	☐ City ☐ State ☐ Federa	⊠ County□ District	□ Rotary □ Fixed Wing		☐ Auxiliary Rescue☐ Air Ambulance☐ ALS Rescue☐ BLS Rescue		
			<u>Trai</u>	nsporting Agencies					
Total number of responses Number of emergency responses Number of non-emergency responses			Total number of transports Number of emergency transports Number of non-emergency transports						
	Number of e	r of responses mergency responses on-emergency responses	<u>All F</u>	Ambulance Services	Total number of transp Number of emergency Number of non-emerg	transpor			

Reporting Year: 2019 through 2021

Response/Transportation/Providers

County: _	Monterey		_ Provider:	North County Fire Pro	tection District Respo	onse Z	Zone: North County FPD
Address:	11200 Sp	eegle St e, CA 95012		e Vehicles in Fleet:	0		
Phone Number:	831-633-2578 Average Number			Average Number of A At 12:00 p.m. (noon)		0	
Written Contract: Medical Director:		System /	Available 24 Hours:	Level of Service:			
□ Yes ⊠ No		□ Yes ⊠ No	⊠ Yes	□ No	☐ Transport ☑ Non-Transport		ALS ⊠ 9-1-1 ⊠ Ground BLS □ 7-Digit □ Air _ALS □ CCT □ Water □ IFT
Ownership: If Public:		<u>If Public</u> :		<u>lf Air:</u>		Air Classification:	
	✓ Public✓ Fire✓ Law✓ OtherExplain:		☐ City ☐ State ☑ Federa	☐ County ☑ District	☐ Rotary ☐ ☐ Fixed Wing ☐ ☐		☐ Auxiliary Rescue☐ Air Ambulance☐ ALS Rescue☐ BLS Rescue
			<u>Trai</u>	nsporting Agencies			
Total number of responses Number of emergency responses Number of non-emergency responses			Total number of transports Number of emergency transports Number of non-emergency transports				
Total number of responses Number of emergency responses Number of non-emergency responses			Air Ambulance Services Total number of transports Number of emergency transports Number of non-emergency transports				

Page **70** of **86**

Reporting Year: 2019-2021

County: N	Monterey	Pr	ovider: Presidio of Monterey Fire	e Department Respon	se Zone: Presidio of Monterey	
Address:		00 General Jim Moore Blvd	Number of Ambulance	ce Vehicles in Fleet:	0	
Phone Number:	Seaside, (Average Number of A At 12:00 p.m. (noon)		0	
Written Contract: Medical Director:		Medical Director:	System Available 24 Hours:	_evel of Service:		
□ Yes ⊠ No		□ Yes ⊠ No	⊠ Yes □ No	Non-Transport Non	□ ALS □ 9-1-1 □ Ground □ BLS □ 7-Digit □ Air □ LALS □ CCT □ Water □ IFT	
0 1:						
Ownership: ☐ Public ☐ Private ☐ Law ☐ Other Explain:		□ Fire□ Law□ Other		If Air: ☐ Rotary ☐ Fixed Wing	Air Classification: Auxiliary Rescue Air Ambulance ALS Rescue BLS Rescue	
			Transporting Agencies			
Total number of responses Number of emergency responses Number of non-emergency responses			Total number of transports Number of emergency transports Number of non-emergency transports Air Ambulance Services			
Total number of responses Number of emergency responses Number of non-emergency responses				Total number of transports Number of emergency transports Number of non-emergency transports		

Reporting Year: 2019 through 2021

County: _	Monterey		Provider: City of Salinas Fire Department F		epartment Resp	onse Z	Zone: City of Salinas
Address:	65 West A	Alisal St Ste 200 CA 93901		Number of Ambulanc	e Vehicles in Fleet:	0	
Phone Number:	831-758-7						
Written Contract: Medical Director:		System	Available 24 Hours:	Level of Service:			
⊠ Yes □ No		□ Yes ⊠ No	⊠ Yes	□ No	☐ Transport ☑ Non-Transport	⊠ A □ E □ L	
Ownership: If Public:		<u>If Public</u> :		<u>lf Air:</u>		Air Classification:	
☑ Public☐ Private☐ Law☐ OtherExplain:		⊠ City□ State□ Federa	☐ County ☐ District	☐ Fixed Wing ☐ Ai ☐ Al		☐ Auxiliary Rescue☐ Air Ambulance☐ ALS Rescue☐ BLS Rescue	
			<u>Tra</u>	nsporting Agencies			
Total number of responses Number of emergency responses Number of non-emergency responses			Total number of transports Number of emergency transports Number of non-emergency transports				
Total number of responses Number of emergency responses Number of non-emergency responses			Air Ambulance Services Total number of transports Number of emergency transports Number of non-emergency transports				

Table 8: Resource Directory

Reporting Year: 2019 through 2021

Response/Transportation/Providers

County: _	Monterey	Provider:	City of Seaside Fire Department	Response Zone:	Cities of Seaside and Del Ray Oaks			
Address:		adway Ave CA 93955	Number of Ambulanc	e Vehicles in Fleet:	0			
Phone Number:	831-899-6		Average Number of A At 12:00 p.m. (noon) o		0			
Written (Contract:	Medical Director:	System Available 24 Hours:	24 Hours: Level of Service:				
⊠ Yes	□ No	□ Yes ⊠ No	⊠ Yes □ No	Non-Transport □	□ ALS □ 9-1-1 □ Ground □ BLS □ 7-Digit □ Air □ LALS □ CCT □ Water □ IFT			
Owne	ership:	<u>If Public:</u>	<u>If Public</u> :	<u>lf Air:</u>	Air Classification:			
	ublic rivate	☑ Fire☐ Law☐ OtherExplain:	⊠ City□ County□ State□ District□ Federal	☐ Rotary ☐ Fixed Wing	☐ Auxiliary Rescue☐ Air Ambulance☐ ALS Rescue☐ BLS Rescue			
			Transporting Agencies					
1	Number of er	r of responses mergency responses on-emergency responses	Air Ambulance Services	Total number of transpor Number of emergency transport Number of non-emergen	ansports			
1	Number of er	r of responses mergency responses on-emergency responses		Total number of transpor Number of emergency transport to the second sec	ansports			

TABLE 9: FACILITIES													
County: Monterey													
Reporting Year: 2019 through 2021													
Facility: Natividad Medical Center Telephone Number: 831-755-4185 Address: Salinas, CA 93906 Telephone Number: 831-755-4185													
Written Contract:	Service:		Base Hospital:	Burn Center:									
⊠ Yes 🗖 No		Emergency hensive Emergency	⊠ Yes □ No	☐ Yes ⊠ No									
		T	1										
Pediatric Critical Care Cent EDAP ²	ter¹ □ Yes ⊠ No □ Yes ⊠ No	Trauma Center:	If Trauma Center	what level:									
PICU ³	☐ Yes ⊠ No	⊠ Yes □ No	☐ Level III	Level II Level IV									
			•										
STEMI Center:	Stroke Center:												
☐ Yes ⊠ No	☐ Yes ⊠ No												

Meets EMSA Pediatric Critical Care Center (PCCC) Standards
 Meets EMSA Emergency Departments Approved for Pediatrics (EDAP) Standards
 Meets California Children Services (CCS) Pediatric Intensive Care Unit (PICU) Standards

IABLE 9: I	FACILITIES (CC	ont.)											
County: Monterey													
Reporting Year: 2019 through 2021													
Facility:	Community Ho	spital of the l	Monterey Pe	eninsula	Telephone Number:	831-642-5	5311						
Address:	Address: (CHOMP) Address: 23625 Holman Highway Monterey, CA 93940												
Written	Written Contract: Service: Base Hospital: Burn Center:												
⊠ Ye	es □ No		al Emergenc Emergency		/ Emergency hensive Emergency		⊠ Yes □ No	□ Yes ⊠ No					
Pediatric C	ritical Care Cen	ter ⁴ □		No No	Trauma Center:		If Trauma Center	what level:					
PICU ⁶				No	☐ Yes ⊠ No		☐ Level I ☐ Level III	☐ Level II ☐ Level IV					
	STEMI Center:		Stro	oke Center:									
	⊠ Yes □ No	ı	⊠ Yes	□ No									
				<u> </u>									

 ⁴ Meets EMSA *Pediatric Critical Care Center (PCCC) Standards* ⁵ Meets EMSA Emergency Departments Approved for Pediatrics (EDAP) Standards
 ⁶ Meets California Children Services (CCS) Pediatric Intensive Care Unit (PICU) Standards

TABLE 9: FACILITIES (cont.)												
County: Monterey												
Reporting Year: 2019 through 2021												
Facility:		Memorial Hea	Ilth Care System	-	Telephone Number:	831-757-43	333					
Address: _	(SVMH) Address: 450 E. Romie Ln Salinas, CA 93901											
Written	Written Contract: Service: Base Hospital: Burn Center:											
⊠ Yes	s 🗖 No		al Emergency Emergency	☐ Standby ☐ Compreh	Emergency nensive Emergency		⊠ Yes □ No	☐ Yes ⊠ No				
Pediatric Cr	itical Care Cent	ter ⁷	Yes ⊠ No		Trauma Center:		If Trauma Cente	r what level:				
EDAP ⁸ PICU ⁹	ilicai Gare Geni				☐ Yes ⊠ No		☐ Level II	Level II				
	STEMI Center:		Stroke Ce	enter:								
[⊠ Yes □ No		⊠ Yes □ N	No								

Meets EMSA Pediatric Critical Care Center (PCCC) Standards
 Meets EMSA Emergency Departments Approved for Pediatrics (EDAP) Standards
 Meets California Children Services (CCS) Pediatric Intensive Care Unit (PICU) Standards

TABLE 9: FACILITIES (cont.)												
County: Monterey												
Reporting Year: 2019 through 2021												
Facility: George L. Mee Memorial Hospital Telephone Number: 831-385-6000 Address: King City, CA 93930												
Written Contract:	Written Contract: Service: Base Hospital: Burn Center:											
⊠ Yes 🗖 No		rral Emergency c Emergency		Emergency nensive Emergency		□ Yes ⊠ No	□ Yes ⊠ No					
Pediatric Critical Care C	enter ¹⁰			Trauma Center:		If Trauma Center	what level:					
PICU ¹²				☐ Yes ⊠ No		☐ Level III	☐ Level II ☐ Level IV					
STEMI Cent	er:	Stroke Ce	enter:									
☐ Yes ⊠	No	☐ Yes ⊠ N	No									

Meets EMSA Pediatric Critical Care Center (PCCC) Standards
 Meets EMSA Emergency Departments Approved for Pediatrics (EDAP) Standards
 Meets California Children Services (CCS) Pediatric Intensive Care Unit (PICU) Standards

TABLE 10: APPROVED TRAINING PROGRAMS

County: Monterey Reporting Year: 2019 through 2021

		Hartnell College				8	31-770-6146			
Training Ins	stitution:	-			Telephone Number:					
Address:		411 Central Ave			·					
		Salinas, CA 93901			-					
Student	Open	<u> </u>		**Program Level EMT	-					
Eligibility*:	-	Cost of Progr	am:							
		2019 Basic:	Unk	Number of students completing training per year	ear:	2019	2020	2021		
		2020 Basic:	Unk	Initial training:		77	59	45		
		2021 Basic:	\$959	Refresher:		0	0	0		
		Refresher:	N/A	Continuing Education:		0	0	0		
				Expiration Date:		03/30/2023				
				Number of courses:		2019	2020	2021		
				Initial training:		3	3	2		
				Refresher:		0	0	0		
				Continuing Education:		0	0	0		

		Monterey Peninsula	a Colleg	e		831-646-1240	
Training Institution:					Telephone Number:		
Address:		980 Fremont Street	i I				
		Monterey, CA 9394	0				
Student	Open			**Program Level EMT			
Eligibility*:	•	Cost of Program:		<u> </u>			
		2019 Basic:	\$759	Number of students completing training per ye	ar: 2019	2020	2021
		2020 Basic:	\$932	Initial training:	90	35	75
		2021 Basic:	\$1021	Refresher:	4	3	6
		2019 Refresher:	\$42	Continuing Education:	4	0	0
		2020 Refresher:	\$42	Expiration Date:	05/31/20	23	
		2021 Refresher:	\$42	Number of courses:	2019	2020	2021
				Initial training:	4	2	4
				Refresher:	1	1	1
				Continuing Education:	1	1	1

^{*}Open to general public or restricted to certain personnel only.

** Indicate whether EMT-I, AEMT, EMT-P, MICN, or EMR; if there is a training program that offers more than one level complete all information for each level.

TABLE 10: APPROVED TRAINING PROGRAMS (cont.)

County: Monterey Reporting Year: 2019 through 2021

		Medics for Life				831-601-2494	
Training Ins	raining Institution:				Telephone Number:		
Address:	ddress: 8022 San		anyon R	oad			
		Prunedale, CA 939	07				
Student	Restricted			**Program Level EMR			
Eligibility*:		Cost of Progr	am:				
		2019 EMR:	Unk	Number of students completing training per year	ar: 2019	2020	2021
		2020 EMR:	\$570	Initial training:	0	34	N/A
		2021 EMR:	N/A	Refresher:	0	2	N/A
		Refresher:	\$700	Continuing Education:	0	0	N/A
				Expiration Date:	12/30/20	20	
				Number of courses:	2019	2020	2021
				Initial training:	0	1	N/A
				Refresher:	0	1	N/A
				Continuing Education:	0	0	N/A

		Monterey County I	Regiona	I Fire District			831-455-1828	
Training Ins	raining Institution:			Telephone N	lumber:			
Address:	_	19900 Portola Drive Salinas, CA 93908				•		
	- -				•			
Student	Restricte	d		**Program Level EMR	•			
Eligibility*:		Cost of Progr	am:					
		2019 EMR:	N/A	Number of students completing training per year	ear:	2019	2020	2021
		2020 EMR:	N/A	Initial training:		0	0	N/A
		2021 EMR:	N/A	Refresher:		0	0	N/A
		Refresher:	N/A	Continuing Education:		0	0	N/A
				Expiration Date:		05/31/202	20	
				Number of courses:		2019	2020	2021
				Initial training:		0	0	N/A
				Refresher:		0	0	N/A
				Continuing Education:		0	0	N/A

^{*}Open to general public or restricted to certain personnel only.

** Indicate whether EMT-I, AEMT, EMT-P, MICN, or EMR; if there is a training program that offers more than one level complete all information for each level

TABLE 10: APPROVED TRAINING PROGRAMS (cont.)

County: Monterey Reporting Year: 2019 through 2021

		Mid-Coast Fire	Brigade				831-625-8175	
Training Inst	titution:		_		Telephone Numb	er:		
Address:		38000 Palo Co	orado Roa	d				
		Carmel, CA 93	923		•			
Student	Restricte	ed		**Program Level EMR	•			
Eligibility*:		Cost of F	rogram:					
		2019 EM	R: Unk	Number of students completing training per y	ear:	2019	2020	2021
		2020 EM	R: Unk	Initial training:		Unk	Unk	N/A
		2021 EM	R: N/A	Refresher:		Unk	Unk	N/A
		Refreshe	r: Unk	Continuing Education:		Unk	Unk	N/A
				Expiration Date:	02/	/29/202	0	
				Number of courses:		2019	2020	2021
				Initial training:		Unk	Unk	N/A
				Refresher:		Unk	Unk	N/A
				Continuing Education:		Unk	Unk	N/A

		Rescue Instruction Opera	ations		805-975-2460	
Training Ins	titution:	•	Te	elephone Number:		
Address:		P.O. Box 292				
		San Ardo, CA 93450				
Student	Open		**Program Level EMR			
Eligibility*:	-	Cost of Program:				
		2019 EMR:	Number of students completing training per year:	2019	2020	2021
		2020 EMR:	Initial training:	Unk	Unk	Unk
		2021 EMR:	Refresher:	Unk	Unk	Unk
		Refresher:	Continuing Education:	Unk	Unk	Unk
			Expiration Date:	06/30/20	23	
			Number of courses:	2019	2020	2021
			Initial training:	Unk	Unk	Unk
			Refresher:	Unk	Unk	Unk
			Continuing Education:	Unk	Unk	Unk

^{*}Open to general public or restricted to certain personnel only.

^{**} Indicate whether EMT-I, AEMT, EMT-P, MICN, or EMR; if there is a training program that offers more than one level complete all information for each level.

TABLE 11: DISPATCH AGENCY

County: Monterey Reporting Year: 2019 through 2021

Name:	American Med	nerican Medical Response			y ot:	Saundra Flores, AMR Communications Manager				
Address:	1322 Natividad Salinas, CA 93									
Telephone Number:	831-796-6444									
Written Contract: ☑ Yes □ No	Medical Director: ☑ Yes □ No	□ Day-to-Day □ Disaster		Personr MD Trai LS		EI	es: MT-D ALS		ALS Other	
Ownership: ☐ Public ⊠ Private		If Public: ☐ Fire ☐ Law ☐ Other Explain:	If Public: D	City	□ County	□ State	e 🗆	Fire District	□ Federal	

TABLE 12: AMBULANCE ZONE SUMMARY

Local EMS Agency or County Name: Monterey County EMS Agency

Area or Subarea (Zone) Name or Title: #1 Monterey County Exclusive Operating Area

Name of Current Provider(s):

Include company name(s) and length of operation (uninterrupted) in specified area or subarea.

AMR-West

Area or Subarea (Zone) Geographic Description:

The geographic and legal boundaries of Monterey County

Statement of Exclusivity (Exclusive or Non-Exclusive [HS 1797.6]):

Include intent of local EMS agency and board action.

Exclusive via competitive process with Board approval

Type of Exclusivity ("Emergency Ambulance," "ALS," or "LALS" [HS 1797.85]):

Include type of exclusivity (Emergency Ambulance, ALS, LALS, or combination) and operational definition of exclusivity (e.g., 911 calls only, all emergencies, all calls requiring emergency ambulance service, etc.).

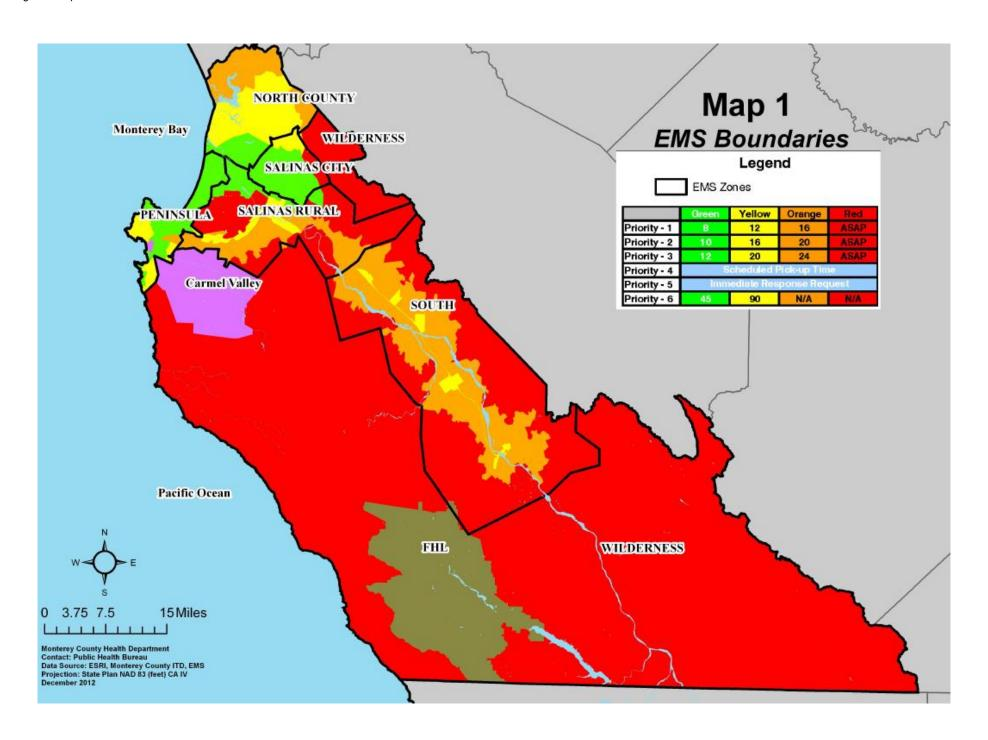
Emergency Ambulance, all emergency ambulance services (9-1-1, 7-digit, IFT, CCT, non-emergency, standby transportation).

Method to achieve exclusivity, if applicable (HS 1797.224):

If <u>grandfathered</u>, pertinent facts concerning changes in scope and manner of service. Description of current provider including brief statement of uninterrupted service with no changes to scope and manner of service to zone. Include chronology of all services entering or leaving zone, name or ownership changes, service level changes, zone area modifications, or other changes to arrangements for service.

If <u>competitively-determined</u>, method of competition, intervals, and selection process. Attach copy/draft of last competitive process used to select provider or providers.

Monterey County has established an Exclusive Operating Area (EOA) that encompasses the geographic area defined as Monterey County (border-to-border). Within the geographic limits of the County, certain federal property, the City of Carmel, and the Carmel Valley Fire Protection District (Carmel Regional Fire Ambulance) are exempted or carved from the EOA. The EOA provider is selected by competitive bid process. Last competitive bid was completed in 2009; implemented January 31, 2010. Through a series of extensions, this contract now expires June 30, 2025.



Local EMS Agency or County Name: Monterey County EMS Agency

Area or Subarea (Zone) Name or Title: #2 Carmel by the Sea

Name of Current Provider(s):

Include company name(s) and length of operation (uninterrupted) in specified area or subarea.

Carmel Fire Ambulance (CFA)

Area or Subarea (Zone) Geographic Description: City of Carmel by the Sea

Statement of Exclusivity (Exclusive or Non-Exclusive [HS 1797.6]):

Include intent of local EMS agency and board action.

Non-exclusive

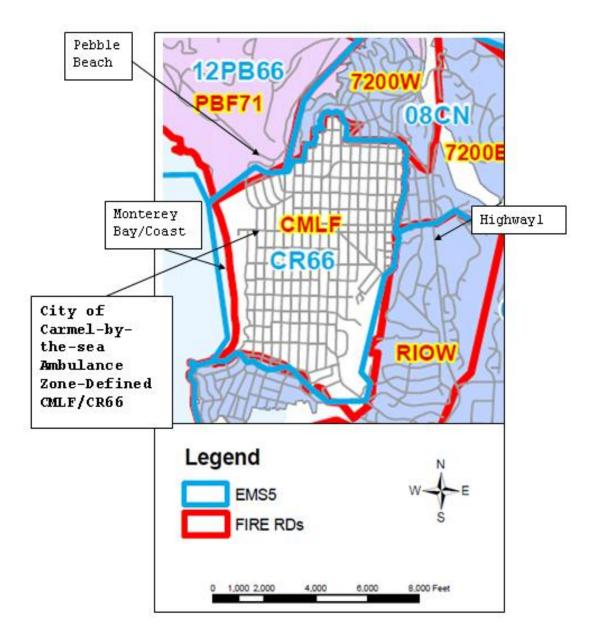
Type of Exclusivity ("Emergency Ambulance," "ALS," or "LALS" [HS 1797.85]): N/A

Method to achieve exclusivity, if applicable (HS 1797.224):

If <u>grandfathered</u>, pertinent facts concerning changes in scope and manner of service. Description of current provider including brief statement of uninterrupted service with no changes to scope and manner of service to zone. Include chronology of all services entering or leaving zone, name or ownership changes, service level changes, zone area modifications, or other changes to arrangements for service.

If <u>competitively-determined</u>, method of competition, intervals, and selection process. Attach copy/draft of last competitive process used to select provider or providers.

N/A



Local EMS Agency or County Name: Monterey County EMS Agency

Area or Subarea (Zone) Name or Title: #3 Carmel Valley Fire Protection District – Monterey County Fire Protection District

Name of Current Provider(s):

Include company name(s) and length of operation (uninterrupted) in specified area or subarea.

Monterey County Regional Fire Protection District (MCRFD)

Area or Subarea (Zone) Geographic Description: East to San Clemente Dr., West to Rancho San Carlos Rd., to Santa Lucia Preserve, North to Valley Hills.

Statement of Exclusivity (Exclusive or Non-Exclusive [HS 1797.6]):

Include intent of local EMS agency and board action.

Non-exclusive

Type of Exclusivity ("Emergency Ambulance," "ALS," or "LALS" [HS 1797.85]): N/A

Method to achieve exclusivity, if applicable (HS 1797.224):

If <u>grandfathered</u>, pertinent facts concerning changes in scope and manner of service. Description of current provider including brief statement of uninterrupted service with no changes to scope and manner of service to zone. Include chronology of all services entering or leaving zone, name or ownership changes, service level changes, zone area modifications, or other changes to arrangements for service.

If <u>competitively-determined</u>, method of competition, intervals, and selection process. Attach copy/draft of last competitive process used to select provider or providers.

N/A