LEAD ME HOME PLAN UPDATE

Five Year Plan to Reduce Homelessness in Monterey and San Benito Counties

July 2021 – June 2026





BACKGROUND

COLLABORATIVE PLANNING

- March 2020
- CHSP and Focus Strategies worked collaboratively to develop the plan with:
 - County of Monterey Department of Social Services
 - County of Monterey Health Department
 - County of San Benito Health and Human Services
 - City of Salinas
- Feedback was sought from community stakeholders, including people with lived experience of homelessness



Three Overarching Strategies to Reduce Homelessness by 50%





Increase participation in homelessness solutions by leaders and key stakeholders across the region





Improve performance of the homelessness response system in providing pathways to housing





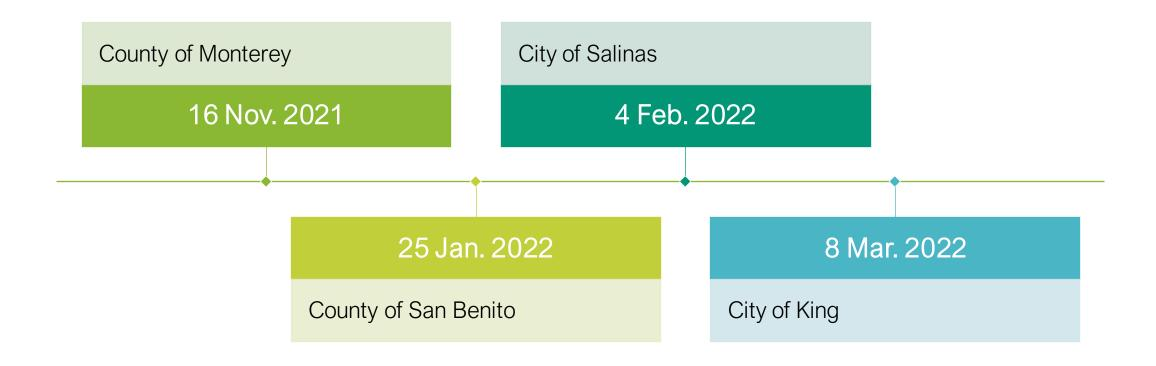
Expand serviceoriented responses to unsheltered homelessness



STRATEGY AREA 1:

Increase
Participation by
Leaders and Key
Stakeholders
Across the Region

ADOPTIONS TO DATE



INTENTIONAL COLLABORATIVES


- Established a Funders Committee County of Monterey's DSS, Dept. Of Health, Behavioral Health, County of San Benito's HHS, CHSP, City of Salinas, Community Foundation of Monterey County, Monterey Peninsula Foundation, and United Way of Monterey County
- Relaunched the Housing Pipeline Committee - City Managers, City Planners, Developers, HACM
- Youth 4 Action Board CHSP sponsors and works with Y4A





UNDERSTANDING THE PROBLEM

- Lead Me Home: Summit on Homelessness Tentatively scheduled for July 14, 2022
- Racial Disparities Analysis Scheduled to be released June 2022
- Pacific Grove Input Session
- Point In Time Conducted over two days in January.
- CARS Evaluation in Progress: June 2022



STRATEGY AREA 2: **Improve Performance of** the Homelessness **Response System** in Providing **Pathways to** Housing

Program Performance Targets

SYSTEM PERFORMANCE TARGETS										
	Target									
Measure	Baseline 19/20	Year 1 21/22	Year 2 22/23	Year 3 23/24	Year 4 24/25	Year 5 25/26				
Entries from Literal Homelessness (% of Households)										
Emergency Shelter	78%	78%	80%	80%	85%	85%				
Transitional Housing	66%	75%	80%	85%	90%	95%				
Rapid Rehousing	73%	80%	85%	85%	90%	95%				
Length of Stay (Days)										
Emergency Shelter	51	51	51	45	40	35				
Transitional Housing	300	300	300	275	215	160				
Rapid Rehousing	170	170	170	150	135	120				
Exit Rate to Permanent Housing (% of Households)										
Emergency Shelter	12%	15%	25%	30%	40%	50%				
Transitional Housing	70%	75%	80%	85%	90%	90%				
Rapid Rehousing	55%	60%	65%	75%	80%	90%				

Housing Targets

HOUSING TARGETS								
Measure		Target						
		Year 2 22/23	Year 3 23/24	Year 4 24/25	Year 5 25/26			
System Permanent Housing Needs (Number of Households)								
HHs Needing a Permanent Housing Placement	1,339	1,760	2,046	2,482	2,929			
HHs Housed Using Existing RRH & PSH	819	819	819	1,042	1,042			
HHs Housed Using Additional Placements	520	941	1,227	1,440	1,887			
Additional Housing Placement Targets (Number of Households)								
Newly constructed PSH and ELI affordable units	200	300	400	500	500			
Use of existing inventory (housing subsidies, shared housing, housing problem solving, housing navigation, property owner engagement, etc.)	320	641	827	940	1,387			
New Construction Targets by County (Number of Units)								
Monterey County	180	270	360	450	450			
San Benito County	20	30	40	50	50			

BUILDING A SYSTEM THAT MAKES SENSE


- City of Salinas hired an Outreach Coordinator to increase collaboration between multiple outreach teams
- Paired Rapid Re-Housing funds with Emergency Shelters
- In the drafting stage of an Emergency Shelter Guidelines for ESG and CoC funded emergency shelters
- Standardizing Housing First Principles
- Developing Rapid Re-Housing Policies and landlord engagement strategic plan
- CHSP created a Manager of Diversity, Equity and Inclusion position

INCREASED HOUSING SUBSIDY VOUCHERS

- 269 Emergency Housing Vouchers
- 65 Foster Youth for Independence Vouchers
- 65 HUD VASH Vouchers

INCREASED UNITS THAT ACCEPTS VOUCHERS

- 101 PSH Units @ Salinas' Good Nite Inn (Homekey r1)
- 58 PSH Units @ Salinas' Sanborn Inn (Homekey r2)
- 43 PSH Units @ Salinas Inn (Homekey r2)
- 46 PSH Units @ King City's Days Inn (Homekey r2)



STRATEGY AREA 3: **Expand Service-Oriented Responses to Unsheltered Homelessness**

OUTREACH SERVICES

- Increased outreach services through CSUMB CHE, Dorothy's Place, Interim, Inc., Community Human Services, and Salinas Outreach and Response Team (SORT)
- Updated and translated outreach materials
- EHV Referrals from Encampments





Proposed Funding Amounts				
\$4,881,272.00				
\$5,070,057.68				
\$317,236.00				
\$4,708,015.00				
\$1,322,281.41				
\$1,747,385.00				
\$4,079,416.72				
\$1,828,394.00				
\$1,843,500.00				
\$2,370,460.00				
\$2,520,000.00				
\$1,321,215.00				
\$3,627,030.00				
\$1,787,998.00				
\$1,566,604.18				
\$522,619.00				
\$2,085,216.00				
\$1,670,000.00				
\$4,731,300.01				

ENCAMPMENT RESOLUTION FUNDING (ERF)

Total Funding Availability: \$47 Million

Award: City of Salinas | \$4,079,416

PURPOSE: To coordinate housing & services for people living along multiple creeks within the city jurisdiction and restore the property back to its original and natural state. Immigration & citizenship services will be made available to those in the program.

OTHER SERVICES

- County of Monterey's DSS released RFPs for Safe Parking Program & Urgent Outreach Response
- CHSP continues to sponsor porta-potties and sanitation stations throughout the county



THANK YOU

TO SEE THE FULL PLAN AND SUPPLEMENTAL DOCUMENTS, VISIT CHSP.ORG/PLAN-REWRITE