

Presentation Monterey County Board of Supervisors Health & Human Services Committee July 16, 2015



Trauma Care

- Trauma care locally is a vital community service that can save lives and eliminates the need to fly critically injured patients to a distant trauma center
- Until January, 2015, Monterey County was the largest of the remaining counties in California without a designated trauma center. Studies have shown a higher preventable death rate from trauma in counties without organized trauma systems as compared to systems with an organized trauma system.



What is Trauma or Traumatic Injury?

- Trauma is a disease. It is mostly preventable and is associated with high risk behavior
- A physical injury that requires surgical specialists to immediately consult, observe or perform surgery in order to optimize recovery
- A major trauma is a patient with the most severe and critical injuries that require a coordinated and organized approach in order to life and/or limb
- Timely care is critical!



What is Trauma or Traumatic Injury?

- Trauma is the leading cause of death in persons 1 45 years of age
- Leading cause of disability
- While most injuries can be treated emergency department, if you are severely remotely injured, getting care at a trauma center can lower your risk of death by 25%
- Each year trauma accounts for 41 million emergency department visits and 2.3 million hospital admissions across the nation

Natividad Trauma Center

- In January 2015, Natividad Medical Center received designation as a Level II Trauma Center by the Monterey County Emergency Medical Services Agency (EMS)
 - Developed comprehensive trauma care program that meets all required standards for performing high quality trauma services including the immediate availability of specialized personnel, equipment, and services to treat the most severe and critical injuries

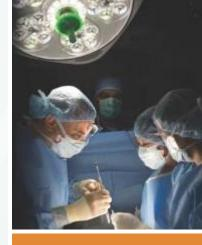






Natividad Trauma Center Enhancements Fiscal Year 2015

- Highly skilled trauma care team in house 24/7 of critical-care trauma surgeons, neurosurgeons, nurse practitioners, nurses, technicians, and support staff
- Facility, equipment, and system improvements to elevate trauma care
- Expanded imaging services including a dedicated Interventional Radiology (IR) suite and program
- Extensive staff education and training on trauma care







Natividad Trauma Center Enhancements Fiscal Year 2015

- Developed trauma prevention & outreach program to reduce trauma-related injuries in the community through programming on pedestrian and cyclist safety, reduction of injury related to motor vehicles, car seat safety, SBIRT, and violence prevention
- Established CHOICE, a hospital-based violence intervention program of Natividad Trauma Center in collaboration with community partners promoting positive alternatives to violence to reduce retaliation and re-injury among youth and young adults injured by violence















Natividad's Trauma Center Team is committed to excellence in trauma care, which has a profound impact on the residents of Monterey County and the Central Coast Region.

WHEN MINUTES MEAN SURVIVAL WE STAND READY

To learn more, visit www.natividad.com/trauma.













FOX





M Natividad Medical Center

Testimonials



"The doctors were fantastic," said John..."We have a great fondness for the staff," they said... "The entire staff always made us feel like they had time for us, were very responsive and always made us feel important."

John Walker, NMC Trauma Patient and wife, Mary

Testimonials

Californian

NATIVIDAD STAFF SAVES SON'S LIFE

"...This letter is to express our appreciation for the excellent care he received from the trauma physicians and assistants, nurses, respiratory, physical and occupational therapists, and housekeepers and technicians... Thank you, Natividad!"

Glenn and Lynda Van Patter

Letter to the Editor | The Salinas Californian June 10, 2015

Natividad Trauma Center Volume Cases

Service	Forecast	Pct Total	Actual *	Pct Total
Inpatient	888	72%	823	61%
Outpatient	346	28%	526	39%

* Actuals = Jan. thru May 2015 Annualized



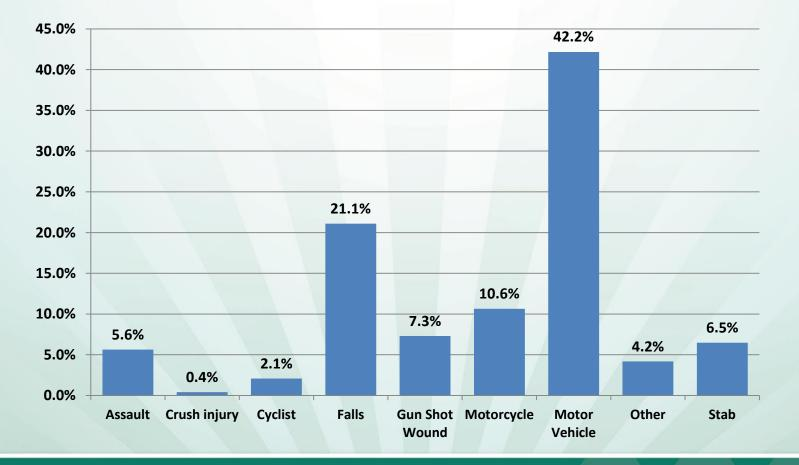
Natividad Trauma Center Volume Patient Days

Payer	Forecast	Pct Total	Actual *	Pct Total
Medicare	631	12%	1,056	22%
Medi-Cal	2,098	40%	1,849	39%
Commercial	1,884	36%	1,798	38%
Self and Other	633	12%	53	1%
Total	5,246	100%	4,756	100%

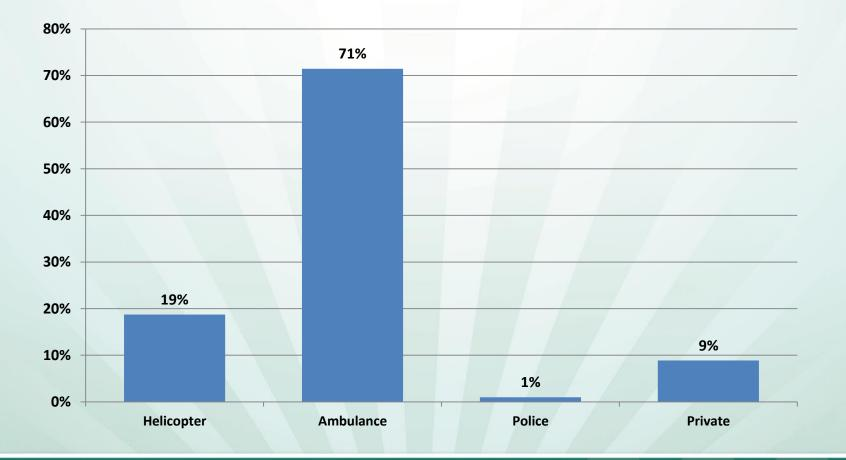
* Actuals = Jan. thru May 2015 Annualized



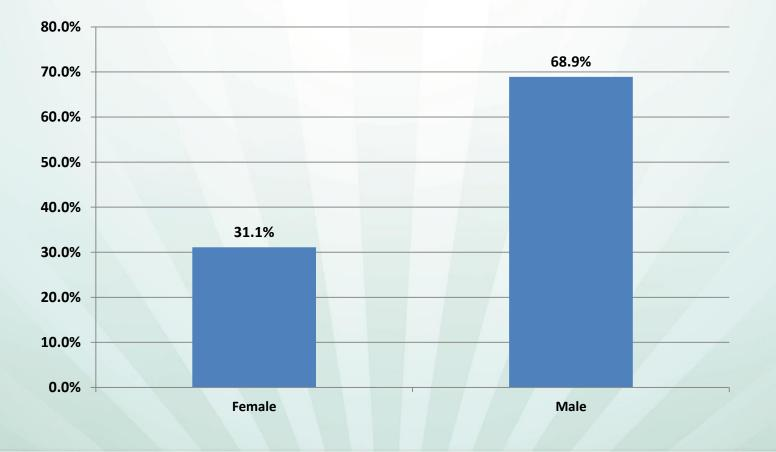
Natividad Trauma Center Volume Cases by Type January – June 2015



Natividad Trauma Center Volume Transport Mode January – June 2015

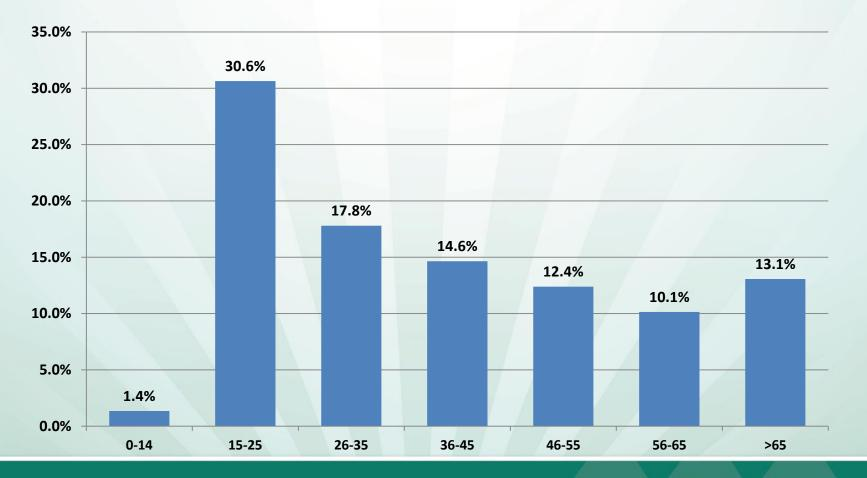


Natividad Trauma Center Volume By Gender January – June 2015





Natividad Trauma Center Volume By Age January – June 2015



M Natividad Medical CENTER

Natividad Trauma Center Income Statement

	Forecast		Actual *		Change	
Cases		1,234		1,349		115
Inpatient Days		5,246		4,756		(490)
ALOS		5.9		3.5		(2.4)
Net Revenues	\$	40,573,000	\$	39,293,000	\$	(1,280,000)
Expenses						
Salaries and Benefits	\$	8,819,300	\$	8,216,000	\$	603,300
Physician Coverage	\$	4,452,600	\$	4,513,300	\$	(60,700)
Purchased Services	\$	756,000	\$	780,000	\$	(24,000)
Supplies	\$	1,714,300	\$	1,590,100	\$	124,200
Operating Expense	\$	3,100,000	\$	3,100,000	\$	
Bad Debts	\$	8,114,900	\$	8,114,900	\$	- /
Total Expenses	\$	26,957,100	\$	26,314,300	\$	642,800
	*	40.045.000	¢	40.070.700	¢	(007.000)
Net Income or <loss> Margin</loss>	\$	13,615,900 34%	\$	12,978,700 33%	\$	(637,200)
	* Act	uals = Jan. thru N	/lav 20	015 Annualized		

M Natividad medical center

Natividad Trauma Center Designation Process

- Submitted application for consultative visit by the American College of Surgeons – scheduled for May, 2016
- Schedule verification site visit by American College of Surgeons – May, 2017







Presentation Monterey County Board of Supervisors Health & Human Services Committee July 16, 2015

