# Monterey County Emergency Medical Services Agency





# EMERGENCY MEDICAL SERVICES PLAN (Revised March 2019)

# **Board of Supervisors Board Order**

# **Update Log**

Log Number	Changes
2007-12-	Updated Title page added log to document changes (page ii); updated Table of Content from August 2006 EMS Plan (page 1); removed Section 3 – System Resources and Operations from August 2006 EMS Plan (pages 143 – 164) and replaced with new Section 3 – System Resources and Operations (pages 143 – 165); Removed Section 4 – Ambulance Zone Summary from August 2006 EMS Plan (page 165) and replaced with new Section 4 – Ambulance Zone Summary (page 166); Removed Section 5 – Resource Directories from August 2006 EMS Plan (pages 166 – 174) and replaced with new Section 5 – Resource Directories (pages 167 – 168); updated Standard 1.04 – Medical Director (page 23); and updated Standard 1.08 – ALS Planning (page 27).
2009-04- 001	Replacement of Manual (EMS Plan 2008)
2011-05- 001	Replacement of Manual (EMS Plan 2009)
2011-05- 002	Removed Updated Log to document changes (page ii) from EMS Plan (2009) and Replaced with new Update Log (2010); Removed Tables 2, 3, 5, and 8 from EMS Plan (2009) and Replaced with new Tables 2, 3, 5, and 8 (2010). Table changes and Section 4 – Ambulance Zone Summary (no changes) submitted to the EMSA.
2012-05- 001	Revised Manual (EMS Plan 2011); added Trauma Care System Update (Table 13)
2013-06- 001	Revised Manual (EMS Plan 2012) and Tables 2 through 13.
2014-10- 001	Revised Manual (EMS Plan 2013) and Tables 2 through 13.
2016-12-27	Updated Executive Summary; Table 2 – System Resources and Operations, specifically FY 15/16 budget and staffing information; Table 3-Personnel/Training, current EMS personnel certified and accredited with the EMS Agency and number of reviews performed; Table 4- System Resources and Operations – Communications; Table 6- System Resources Directory – Facilities/Critical Care; Table 7- Resource Directory - Disaster Medical; Table 8- Resource Directory, showing 2016 responses and transports; Table 9- Resources Directory – Facilities; Table 10- Resources Directory - Approved Training Programs; Table 11- Resources Directory - EMS Dispatch Agency; and Table 13-Trauma System Report.
2017-12-21	Updated Executive Summary; Table 1 - System Organization and Management H. Disaster Medical Response 8.10; Routine updates to Table 2

	through 13
2019-01	Updated summary, updated table of contents, added plan progress objectives,
	updated tables 1-11 – removed trauma care system update

## **TABLE OF CONTENTS**

Board of Supervisors Resolution	2
Update Log	3
TABEL OF CONTENTS	5
EMS Plan (2018) Executive Summary	7
Section A – System Organization and Management	7
Section B – Staffing and Training	7
Section C – Communications	8
Section D – Response and Transport	9
Section E – Facilities and Critical Care	9
Section F – Data Collection and System Evaluation	10
Section G – Public Information and Education	10
Section H – Disaster Medical Response	10
TABLE 1: MINIMUM STANDARDS / RECOMMENDED GUIEDLINES	11
<ul> <li>A. System Organization and Management</li> <li>B. Staffing and Training</li> <li>C. Communications</li> <li>D. Response and Transportation</li> <li>E. Facilities and Critical Care</li> <li>F. Data Collection and System Evaluation</li> <li>G. Public Information and Education</li> <li>H. Disaster Medical Response</li> </ul> Plan Progress Objectives	11 15 16 17 19 20 21 22
TABLE 2: SYSTEM ORGANIZATION AND MANGEMENT	24
TABLE 3: STAFFING AND TRAINING	31
TABLE 4: COMMUNICATIONS	32
TABLE 5: RESPONSE AND TRANSPORTATION	33
TABLE 6: FACILITIES AND CRITICAL CARE	34

TABLE 7: DISASTER MEDICAL	35
TABLE 8: RESPIONSE TRANSPORTATION PROVIDERS	37
TABLE 9: FACILITIES	65
TABLE 10: APPROVED TRAINING PROGRAMS	69
TABLE 11: DISPATCH AGENCY	73
TABLE 12: AMBULANCE ZONE SUMMARY	74

#### **EMS Plan (2018) Executive Summary**

This document is the 2018 revision of the Monterey County EMS Plan. Of the 122 standards identified by the California EMS Authority in the EMS System Planning Guidelines, there are two (2) areas where the Monterey County EMS Plan does not meet the state-specified, minimum standards. (See Table 1 – Standards Summary Matrix for additional information). These standards and their corresponding statuses are:

- Designation of Casualty Collection Points (8.11) and;
- 2. Establishment of Casualty Collection Points (8.12)

During 2018, the Monterey County EMS Agency began a comprehensive revision of our multi-casualty incident (MCI) and disaster medical management plans and program. This program is modeled after the successful MCI program used in OES Region IV. The Monterey County EMS multi-casualty incident (MCI) and disaster medical management program includes designation and establishment of Casualty Collection Points (CCPs) and other government-sponsored designated treatment sites. The Monterey County MCI Plan is currently in policy review status and will be implemented once it has been finished that process.

The balance of this executive summary provides a brief overview of the changes and accomplishments within the Monterey County EMS Agency and the Monterey County EMS System including identified needs, and proposed program solutions.

#### Section A – System Organization and Management:

The Monterey County EMS Agency Strategic Plan and the Monterey County Emergency Medical Services System Strategic Plan were both revised and remained focused on our goals for the next 3 years to include: (1) To transition to a quality improvement and data-based EMS System; (2) To implement electronic patient care reporting among all EMS communications centers, first responders, ambulance providers, and hospitals; (3) To assess and redesign the Monterey County EMS System, consistent with the Triple Aim; (4) To prepare and conduct a competitive process that will ensure the provision of 911 emergency ambulance services; (5) To develop robust multi-casualty incident and medical disaster capabilities; (6) To systematically and regularly review and revise the EMS System policies, procedures, and protocols; (7) To communicate the EMS Agency's programs, activities, and services to EMS stakeholders; (8) To strengthen the EMS Agency's staffing and infrastructure to fulfill state statutory and regulatory responsibilities and local legislative and policy-based responsibilities. Several of these goals are partially met or completed as mentioned herein.

#### **Section B – Staffing and Training:**

The EMS Agency will be providing a comprehensive site visit to review the Monterey County EMT training programs in 2019. The EMS Agency has revised the review checklist to ensure all Title 22 EMT training program requirements and Monterey County EMS policies are being followed.

The NCTI satellite training program held in Monterey County will be discontinued after the current class is completed.

Monterey City FD has initiated their first responder paramedic program with 5 paramedics receiving accreditation in 2018.

CALSTAR has initiated paramedic staffing on their aircraft in 2018 with 7 paramedics receiving accreditation through employment with CALSTAR.

During 2018, the EMS Agency staffed all positions with one exception. The Epidemiologist positon changed over personnel twice and subsequently remains open since September 2018. Some data analysis and reporting functions have been delayed however nothing critical to day to day business. The position has been posted and interviews scheduled for the end of January 2019.

The EMS Agency authorized the City of Monterey Fire Department to change their first response service level from EMT to paramedic effective October 29, 2018. The City of Monterey Fire Department is staffing paramedic service at a single station with the plan of adding paramedic service to additional stations over time.

After an EMS Agency audit of CE Providers, the EMS Agency suspended the approval of three (3) EMS CE providers for failure to comply with requirements found in California Code of Regulations, Title 22. Subsequently one (1) surrendered their program, one (1) program was revoked, and one (1) program was reinstated after appeal. All CE Providers have re-applied and are currently approved and in good standing.

The EMS Agency continues to allocate County Service Area 74 (CSA 74) funds to local cities and special districts for the provision of EMS training and equipment.

#### Section C - Communications:

The Monterey County EMS System has used MPDS for emergency medical calls for years, however it was determined that some EMS calls get screened by the 911 call taker and do not receive MPDS. It was also determined that an insufficient Quality Improvement Program existed for MPDS. The Monterey County EMS Agency directed the EOA provider to establish and maintain a Quality Improvement Program, leading to the hiring of a Quality Improvement Supervisor in dispatch. An MPDS work group was established through the Medical Advisory Committee to implement procedures which would quickly identify all medical calls and properly route them to EMS Communications for proper MPDS. The full implementation of MPDS with new procedures is expected to begin July 1, 2019. A review of response and priority assignments and planning will be a priority in 2019.

The Monterey County EMS Communications System Plan continues to operate and meet the standards set in the California EMSA EMS System Planning Guidelines. The Monterey County EMS Agency continues working with our County Communications Department and County Radio Department to integrate the EMS Communications Systems into the Monterey County Next Generation (NGEN) network. This integration would transition the EMS Communications System from conventional VHF and UHF analog systems to a hybrid VHF and UHF analog and 700 MHz digital communication system. Most of the Monterey County Public Safety Agencies have migrated over to the NGEN network. Further integration was necessary to integrate the EMS system participants. The scope of work and responsibility was identified, and an invoice for the

work sent to the EOA provider. Work is expected to be initiated soon and EMS anticipated move over by mid-year 2019. The Monterey County Emergency Medical Services Communications Systems Plan was not updated in 2018 as planned. However, once the NGEN system is tested at full capacity, The EMS Agency will update as needed.

#### **Section D – Response and Transportation:**

Paramedic ambulance service within the Monterey County EOA continues to be provided through a contract with American Medical Response (AMR). This contract was effective February 1, 2010 and ran through January 31, 2015. Through a series of one year extensions, the contract now expires on January 31, 2020.

The EMS Agency has begun a competitive process to select a contractor to provide paramedic ambulance services within this exclusive operating area. This competitive process has three phases; Phase 1-EMS System Assessment, Phase 2-EMS System Strategic Planning and finally Phase 3-development, issuance and awarding of the RFP. Phase 1 was completed in January 2018, with the completion and release of the EMS System Assessment Report. Phase 2 was completed in March 2018, with the completion and release of the EMS Agency and EMS System Strategic Plans. Phase 3 is partially complete with the completion of the development and issuance of RFP #10671 on January 10, 2019. The EMS Agency expects to award the RFP by May 2019.

#### Section E – Facilities and Critical Care:

The EMS Agency designated Natividad Medical Center as the County's Level II Trauma Center in late 2014. The Natividad Trauma Center began operations on January 5, 2015. On November 6 and 7, 2018, the ACS-COT performed a verification site visit at Natividad Medical Center. On December 19, 2018, Natividad Medical Center and the Monterey County EMS Agency were notified that Natividad Medical Center received verification as a Level II Trauma Center for a 3-year period. The final report sent by the ACS-COT indicated that there were no deficiencies noted during the verification review.

The EMS Agency continues to maintain written agreements with all four acute-care hospitals in Monterey County, including Community Hospital of the Monterey Peninsula (CHOMP), Natividad Medical Center (NMC), and Salinas Valley Memorial Health Care System (SVMH), which are designated EMT-Paramedic base hospitals. Mee Memorial Hospital is a designated receiving hospital.

CHOMP and SVMH are both designated STEMI Receiving Centers and Stroke Centers in Monterey County. Transfer agreements and policies are in place to transfer patients from STEMI referral hospitals to STEMI receiving centers (CHOMP and SVMHS) and from non-Stroke hospitals to SVMH and CHOMP.

There are no pediatric emergency medical/critical care system plans being proposed or established.

#### **Section F – Data Collection and System Evaluation:**

On November 1, 2018, the Monterey County EMS system implemented a single county-wide electronic patient care reporting (ePCR) and data system. Most EMS provider agencies in the county joined the ESO-based system supplied by the County. Those agencies who chose not

to join that system must still provide their ePCRs and data into the county-wide system. For the first time, the EMS Agency will have access to ePCRs from every provider, at both the BLS and ALS levels, and will be able to aggregate system-wide data for analysis, quality improvement efforts and reporting purposes (CORE Measures). In 2019, the Agency will work with all four hospitals in the County to form a Health Data Exchange (HDE) to enable bi-directional flow of patient data between EMS field providers and hospitals. Providing outcome data to EMS providers will represent a significant step in the evolution of the EMS system in Monterey County. This system will provide electronic information integration using CEMSIS/NEMSIS standards and SAFR capabilities among dispatch centers (CADs), all first responders (including getting BLS data for the first time), ambulance providers, and hospitals.

The implementation of this system was the culmination of a three-year process which involved working with stakeholders to design the system, soliciting and choosing a vendor, the development of data sharing agreements between all parties, the development of appropriate policies and procedures, and the conduction of end-user training for all the agencies involved. More work remains to be done to evolve the system to its' full potential but the "go live" status of the system was a significant and important accomplishment.

Looking forward, the Monterey County EMS Agency will be able to utilize the new data system to pull data, look at specific issues with the EMS system in Monterey County, and to quantify our conclusions, which will drive improvement in the overall EMS system.

Taken together, the EMS Agency's initiatives in providing a single county-wide ePCR and data system, and a more robust quality improvement program will enhance the EMS system's ability to mature and evolve effectively.

#### **Section G – Public Information and Education:**

The primary EMS provider (AMR) continued their public community outreach programs but at a reduced level due to staffing issues. AMR continues to provide EMT Skills Verification for EMT recertification for those EMT's who are not affiliated with an EMS service provider.

#### Section H – Disaster Medical Response:

As with many agencies, Monterey County EMS still has much work to do in planning for disaster medical response, but significant progress was made this year. The MCI Plan is currently being revised as a part of the Agency's policy and protocol review process, and will be implemented once that revision process is complete. That revised plan will become official County policy on July 1, 2019. A significant change to the plan is the addition of the Control Facility concept, whereby the Communications Center will serve as the patient distribution coordinator during an MCI incident. This is a practice which has worked very well in other jurisdictions, including Region IV. Other important changes/additions included the incorporation of "system overload" – a scenario, such as a heat wave, where there may not be a specific MCI site, the inclusion of a "pre-alert" and number ranges (including numbers of critical trauma patients) for the various levels of MCI, and more information on the role of the MHOAC in larger MCIs. In this county, the EMS Director serves as the MHOAC; an EMS Analyst serves as the Alternate MHOAC. In addition to work on the MCI Plan, a draft Disaster Medical Operations Plan (DMOP) was completed and is currently being reviewed, both internally and by system stakeholders. The DMOP is designed to provide information on how the Agency and its' partners manage a

disaster, as opposed to an MCI. Much of the draft plan includes information on how situation status information and resource requesting information is communicated between the County/EMS Agency and system stakeholders such as EMS providers (both transport and non-transport), hospitals, clinics, and skilled nursing facilities. It also more closely aligns County response with concepts contained in the state Public Health and Medical Emergency Operations Manual (EOM) and delineates the basic structure of how the various levels of emergency operations centers fit together. Those operations centers (in the County) include the Medical/Health Branch at the County EOC, the Public Health Operations Center, and the Medical Coordination Center. The Medical Coordination Center is located at the EMS Agency. In 2018, wide screen TVs, additional phones, and radios were installed in the Center. In 2019, priorities will be to train staff on operation of the technology, and to design positions and roles for staffing and operating the Center. Effective operation of the Center will allow for real-time situational awareness and communications.

In 2018, Monterey County deployed an Ambulance Strike Team for the first time; the team responded to the mudslides in Santa Barbara County. Based on that experience, and the afteraction report created, new language on strike team deployment was included in an operations policy currently going through the review process. Additional disaster related policies and procedures will be developed in 2019. EMS Agency staff also deployed to the emergency operations center in Lake County during the wildfires.

Also in 2018, the County changed from EMResource to ReddiNet to be compatible with the system used by the majority of counties in the Bay Area. The transition went smoothly. Daily testing of both the ReddiNet and 800 MHz radio systems continue. Both these systems will be an important part of communications during large events and disasters. In addition, ReddiNet provides a good "snapshot" of the EMS and hospital system during daily operations. Compliance with that daily testing has been inconsistent; the EMS Agency expects 95% compliance.

EMS Agency staff continued working on planning and response efforts with Public Health Emergency Preparedness staff. Work included participation in regularly scheduled Healthcare Coalition meetings, assisting with staffing of the Medical/Health Branch at the County EOC on several occasions, and participation in several exercises, including the Statewide Medical/Health exercise and several hospital related evacuation exercises.

In Table 1 – System Organization and Management, Section H, 8.11 and 8.12, the EMS Agency has self-reported "Does not meet Standard" for the designation and establishment of Casualty Collection Points (CCPs). The concept of CCPs will be considered in 2019. However, there is some difference of opinion in the emergency planning community about exactly what is meant by casualty collection point – as opposed to a field treatment site – and what kind of planning is truly beneficial.

TABLE 1 – A - SYSTEM ORGANIZATION AND MANAGEMENT

	Does not currently meet standard	Meets minimum standard	Meets recommended guidelines	Short- range plan	Long- range plan
Agency Administratio	n:				
1.01 LEMSA Structure		Х			
1.02 LEMSA Mission		Х			
1.03 Public Input		X			
1.04 Medical Director		Х	X		
	Pla	nning Activit	ies:		
1.05 System Plan		X			
1.06 Annual Plan Update		X			
1.07 Trauma Planning*		Х	X		
1.08 ALS Planning*		X			
1.09 Inventory of Resources		X			
1.10 Special Populations		Х	N/A		
1.11 System Participants		Х	X		
	Reg	ulatory Activ	ities:		
1.12 Review & Monitoring		Х			
1.13 Coordination		X			
1.14 Policy & Procedures Manual		X			
1.15 Compliance w/Policies		Х			
	Sy	stem Financ	es:		
1.16 Funding Mechanism		Х			

Medical Direction:					
1.17 Medical Direction*	х				
1.18 QA/QI	Х	х			
1.19 Policies, Procedures, Protocols	х	х			

TABLE 1 – A - SYSTEM ORGANIZATION AND MANAGEMENT (continued)

	Does not currently meet standard	Meets minimum standard	Meets recommended guidelines	Short- range plan	Long- range plan
1.20 DNR Policy		Х			
1.21 Determination of Death		Х			
1.22 Reporting of Abuse		X			
1.23 Interfacility Transfer		X			
Enhanced Level: Adva	nced Life Sup	port			
1.24 ALS Systems		X	x		
1.25 On-Line Medical Direction		х	Х		
Enhanced Level: Trau	ma Care Syste	em:			
1.26 Trauma System Plan		Х			
Enhanced Level: Pedia	atric Emergen	cy Medical a	and Critical Care	System:	
1.27 Pediatric System Plan		Х			
Enhanced Level: Exclu	ısive Operatir	ng Areas:			
1.28 EOA Plan		Х			

**TABLE 1 – B - STAFFING/TRAINING** 

		Does not currently meet standard	Meets minimum standard	Meets recommended guidelines	Short- range plan	Long- range plan
Local	EMS Agency:					
2.01	Assessment of Needs		Х			
2.02	Approval of Training		Х			
2.03	Personnel		Х			
Dispa	tchers:					
2.04	Dispatch Training		X	X		
First	Responders (non-	transporting):				
2.05	First Responder Training		Х	N/A		
2.06	Response		Х			
2.07	Medical Control		X			
Trans	sporting Personnel	:				
2.08	EMT-I Training		Х	N/A		
Hosp	ital:			,		
2.09	CPR Training		Х			
2.10	Advanced Life Support		х	N/A		
Enha	nced Level: Adva	nced Life Suppo	rt:			
2.11	Accreditation Process		х			
2.12	Early Defibrillation		Х			
2.13	Base Hospital Personnel		X			

**TABLE 1 – C - COMMUNICATIONS** 

		Does not currently meet standard	Meets minimum standard	Meets recommended guidelines	Short- range plan	Long- range plan		
Comn	Communications Equipment:							
3.01	Communication Plan*		X	X				
3.02	Radios		Х	x				
3.03	Interfacility Transfer*		x					
3.04	Dispatch Center		Х					
3.05	Hospitals		Х	N/A				
3.06	MCI/Disasters		Х					
Public	c Access:							
3.07	9-1-1 Planning/ Coordination		x	X				
3.08	9-1-1 Public Education		X					
Resou	urce Management:							
3.09	Dispatch Triage		Х	x				
3.10 Dispa	Integrated tch		Х	х				

TABLE 1 – D - RESPONSE/TRANSPORTATION

		Does not currently meet standard	Meets minimum standard	Meets recommended guidelines	Short- range plan	Long- range plan
Unive	ersal Level:					
4.01	Service Area Boundaries*		x	X		
4.02	Monitoring		Х	N/A		
4.03	Classifying Medical Requests		X			
4.04	Prescheduled Responses		х			
4.05	Response Time*		Х	N/A		
4.06	Staffing		Х			
4.07	First Responder Agencies		х			
4.08	Medical & Rescue Aircraft*		x			
4.09	Air Dispatch Center		Х			
4.10	Aircraft Availability*		х			
4.11	Specialty Vehicles*		Х	N/A		
4.12	Disaster Response		Х			
4.13	Intercounty Response*		х	X		
4.14	Incident Command System		X			
4.15	MCI Plans		Х			
Enha	nced Level: Advance	ed Life Support:				
4.16	ALS Staffing		Х	х		
4.17	ALS Equipment		Х			
Enha	nced Level: Ambular	nce Regulation:				
4.18	Compliance		Х			
Enha	nced Level: Exclusiv	e Operating Per	mits:			
4.19	Transportation Plan		Х			
4.20	"Grandfathering"		XN/A			
4.21	Compliance		Х			

4.22 Evaluation	Х		
-----------------	---	--	--

TABLE 1 – E – FACILITIES / CRITICAL CARE

		Does not currently meet standard	Meets minimum standard	Meets recommended guidelines	Short- range plan	Long- range plan
Unive	ersal Level:					
5.01	Assessment of Capabilities		X	Х		
5.02	Triage & Transfer Protocols*		X			
5.03	Transfer Guidelines*		X			
5.04	Specialty Care Facilities*		X			
5.05	Mass Casualty Management		X	X		
5.06	Hospital Evacuation*		X			
Enha	nced Level: Advan	ced Life Suppor	t:			
5.07	Base Hospital Designation*		Х			
Enha	nced Level: Traum	a Care System:				
5.08	Trauma System Design		Х			
5.09	Public Input		X			
Enhai	nced Level: Pediat	ric Emergency N	Medical and Cr	itical Care Syster	n:	
5.10	Pediatric System Design		X			
5.11	Emergency Departments		Х	X		
5.12	Public Input		X			
Enhai	nced Level: Other	Specialty Care S	Systems:			
5.13 Syste	Specialty m Design		X			
5.14	Public Input		X			

TABLE 1 – F - DATA COLLECTION / SYSTEM EVALUATION

		Does not currently meet standard	Meets minimum standard	Meets recommended guidelines	Short- range plan	Long- range plan
Unive	rsal Level:					
6.01	QA/QI Program		X	x		
6.02	Prehospital Records		X			
6.03	Prehospital Care Audits		X	N/A		
6.04	Medical Dispatch		Х			
6.05	Data Management System*		X	N/A		
6.06	System Design Evaluation		X			
6.07	Provider Participation		X			
6.08	Reporting		Х			
Enhai	nced Level: Advance	d Life Suppo	rt:			
6.09	ALS Audit		Х	N/A		
Enhai	Enhanced Level: Trauma Care System:					
6.10	Trauma System Evaluation		Х			
6.11	Trauma Center Data		X	X		

TABLE 1 – G - PUBLIC INFORMATION AND EDUCATION

		Does not currently meet standard	Meets minimum standard	Meets recommended guidelines	Short- range plan	Long- range plan
Unive	ersal Level:					
7.01	Public Information Materials		X	N/A		
7.02	Injury Control		X	N/A		
7.03	Disaster Preparedness		X	X		
7.04	First Aid & CPR Training		X	N/A		

TABLE 1 – H - DISASTER MEDICAL RESPONSE

		Does not currently meet standard	Meets minimum standard	Meets recommended guidelines	Short- range plan	Long- range plan
Unive	ersal Level:	-		_		-
8.01	Disaster Medical Planning*		X			
8.02	Response Plans		X	X		
8.03	HazMat Training		X			
8.04	Incident Command System		X	х		
8.05	Distribution of Casualties*		X	N/A		
8.06	Needs Assessment		X	x		
8.07	Disaster Communications*		x			
8.08	Inventory of Resources		X	X		
8.09	DMAT Teams		X	N/A		
8.10	Mutual Aid Agreements*		X			
8.11	CCP Designation*	x				
8.12	Establishment of CCPs	X				
8.13	Disaster Medical Training		X	N/A		
8.14	Hospital Plans		X	X		
8.15	Interhospital Communications		X			
8.16	Prehospital Agency Plans		Х	N/A		
Enha	nced Level: Advance	ed Life Support:				
8.17	ALS Policies		X			
Enha	Enhanced Level: Specialty Care Systems:					
8.18	Specialty Center Roles		X			
Enha	nced Level: Exclusiv	e Operating Area	as/Ambulance	e Regulations:		
8.19	Waiving Exclusivity		Х			

Monterey County EMS Agency EMS Plans Progress Objectives Form

FY: 2018

Standard	EMSA Requirement	Meets Minimum Req.	Short Range (one year or less) OR Long Range (more than one year)	Progress	Objective
8.11	The local EMS agency, in coordination with the local OES and county health officer(s), and using state guidelines, shall designate casualty collection points (CCPs).	No	Short range	The Monterey County MCI Plan is currently being revised. Consideration of CCP will be a part of that discussion. The goal is to have this completed by the end of 2019	To meet the EMSA Minimum Requirement for this standard.
8.12	The local EMS agency, in coordination with the local OES, shall develop plans for establishing CCPs and a means for communicating with them.	No	Short range	The Monterey County MCI Plan is currently being revised. Consideration of CCP will be a part of that discussion. The goal is to have this completed by the end of 2019	To meet the EMSA Minimum Requirement for this standard.

Repo	orting Year: 2018	
1.	Percentage of population served by each level of care by county: (Identify for the maximum level of service offered; the total of a, b, and c she	ould equal 100%.)
	County: Monterey County	
	<ul><li>A. Basic Life Support (BLS)</li><li>B. Limited Advanced Life Support (LALS)</li><li>C. Advanced Life Support (ALS)</li></ul>	0% 0% <b>100%</b>
2.	Type of agency Public Health Department	
3.	The person responsible for day-to-day activities of the EMS agency reports	to
	Health Services Agency Director/Administrator	
4.	Indicate the non-required functions which are performed by the agency:	
	Implementation of exclusive operating areas (ambulance franchising) Designation of trauma centers/trauma care system planning Designation/approval of pediatric facilities Designation of other critical care centers Development of transfer agreements Enforcement of local ambulance ordinance Enforcement of ambulance service contracts Operation of ambulance service Continuing education Personnel training Operation of oversight of EMS dispatch center Non-medical disaster planning Administration of critical incident stress debriefing team (CISD) Administration of disaster medical assistance team (DMAT) Administration of EMS Fund [Senate Bill (SB) 12/612] Other:	X X N/A N/A N/A X N/A N/A N/A N/A N/A N/A
	Other:	

2018 Reporting Year: **NOTE:** Number (1) below is to be completed for each county. The balance of Table 2 refers to each agency. 5. **EXPENSES** Salaries and benefits (All but contract personnel) \$ 1,163,468 Contract Services (e.g. medical director) 234,913 401,109 Operations (e.g. copying, postage, facilities) Travel 18,398 Fixed assets Indirect expenses (overhead) \_81,678 Ambulance subsidy EMS Fund payments to physicians/hospital 429,303 Dispatch center operations (non-staff) Training program operations Other: CSA-74 Fund—EMS Training and Equipment Support \_\_472,113 Other: \_\_\_\_\_ Other: **TOTAL EXPENSES** \$ 2,800,981 6. **SOURCES OF REVENUE** Special project grant(s) [from EMSA] \$ \_\_\_\_\_ Preventive Health and Health Services (PHHS) Block Grant Office of Traffic Safety (OTS) State general fund County general fund Other local tax funds (e.g., EMS district) 1,902,174 County contracts (e.g. multi-county agencies) Certification fees Training program approval fees Training program tuition/Average daily attendance funds (ADA) Job Training Partnership ACT (JTPA) funds/other payments

Base hospital application fees

Trauma center application fees	
Trauma center designation fees	
Pediatric facility approval fees	
Pediatric facility designation fees	
Other critical care center application fees	
Type:	
Other critical care center designation fees	
Type:	
Ambulance service/vehicle fees	
Contributions	
EMS Fund (SB 12/612)	<u>625,677</u>
Other grants:	
Other fees: <u>Trauma Designation Center Fee</u>	125,000
Other (specify): Penalties to EOA Service Provider	148.130
TOTAL REVENUE \$	2,800,981

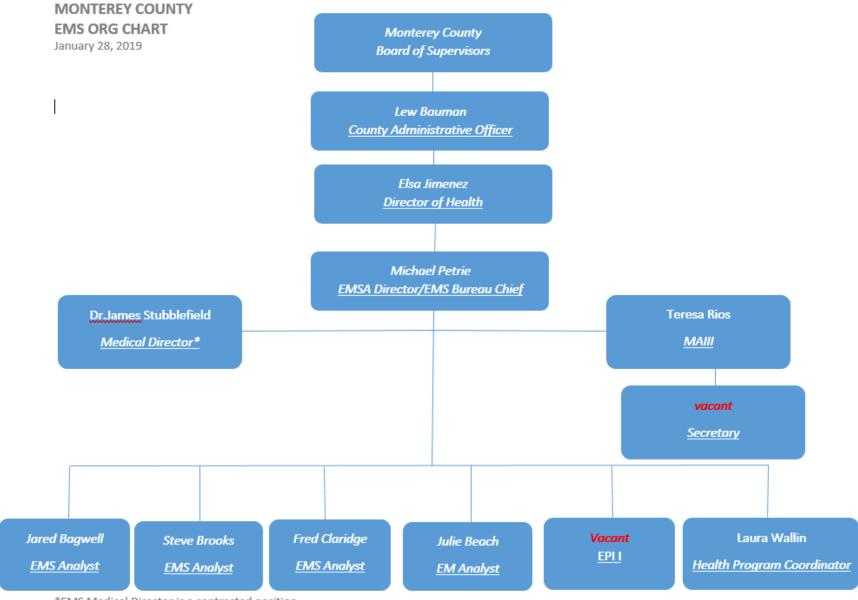
TOTAL REVENUE SHOULD EQUAL TOTAL EXPENSES.
IF THEY DON'T, PLEASE EXPLAIN.

Fee structure	
We do not charge any fees	
Our fee structure is:	
First responder certification	\$
EMS dispatcher certification	 
EMT-I certification	 
EMT-I recertification	 
EMT-defibrillation certification	 
EMT-defibrillation recertification	 
AEMT certification	
AEMT recertification	
EMT-P accreditation	
Mobile Intensive Care Nurse/Authorized Registered Nurse certification	
MICN/ARN recertification	
EMT-I training program approval	
AEMT training program approval	
EMT-P training program approval	 
MICN/ARN training program approval	
Base hospital application	
Base hospital designation	 
Trauma center application	 
Trauma center designation	 125,000
Pediatric facility approval	 
Pediatric facility designation	 
Other critical care center application	
Type: Other critical care center designation Type:	
Ambulance service license	
Ambulance vehicle permits	 
Other:	 
Other:	 
Other:	

CATEGORY	ACTUAL TITLE	FTE POSITIONS (EMS ONLY)	TOP SALARY BY HOURLY EQUIVALENT	BENEFITS (%of Salary)	COMMENTS
EMS Admin./Coord./Director	EMS Director/EMS Bureau Chief	1	\$123.05	32.62%	
Asst. Admin./Admin.Asst./Admin. Mgr.	Management Analyst III	1	\$49.66	32.62%	
ALS Coord./Field Coord./Trng Coordinator					
Program Coordinator/Field Liaison (Non-clinical)	EMS Analyst	4	\$46.08	32.62%	
Trauma Coordinator	Health Program Coordinator	1	\$52.39	32.62%	
Medical Director	Medical Director	0.2	\$191.86	32.62%	Contracted
Other MD/Medical Consult/Training Medical Director					
Disaster Medical Planner					
Dispatch Supervisor					
Medical Planner					
Data Evaluator/Analyst	Epidemiologist II	1	\$45.11	32.62%	
QA/QI Coordinator					
Public Info. & Education Coordinator					
Executive Secretary	Secretary	1	\$24.86	32.62%	
Other Clerical					
Data Entry Clerk					

Other			
Culo			

Include an organizational chart of the local EMS agency and a county organization chart(s) indicating how the LEMSA fits within the county/multi-county structure.



#### **TABLE 3: STAFFING/TRAINING**

Reporting Year: 2018

	EMT - Is	EMT - IIs	EMT - Ps	MICN
Total Certified	355	N/A		N/A
Number newly certified this year	70	N/A		N/A
Number recertified this year	285	N/A		N/A
Total number of accredited personnel on July 1 of the reporting year	N/A	N/A	196	N/A
Number of certification reviews resulting	in:		,	
a) formal investigations	8	N/A		N/A
b) probation	4	N/A		N/A
c) suspensions	1	N/A		N/A
d) revocations	1	N/A		N/A
e) denials	0	N/A		N/A
f) denials of renewal	0	N/A		N/A
g) no action taken	0	N/A		N/A

1. Early defibrillation:

a) Number of EMT-I (defib) authorized to use AEDs

b) Number of public safety (defib) certified (non-EMT-I)

2. Do you have an EMR training program

unknown unknown

⊠ yes □ no

### **TABLE 4: COMMUNICATIONS**

County:	Monterey County	
Reportir	ng Year: 2018	
•	Number of primary Public Service Answering Points (PSAP)  Monterey County Emergency Communications Department  California Highway Patrol – Monterey  City of Carmel  Fort Hunter Liggett  Presidio of Monterey (POM)	5
•	Number of secondary PSAPs  • American Medical Response  • CalFire	2
3.	Number of dispatch centers directly dispatching ambulances	1
4.	Number of EMS dispatch agencies utilizing EMD guidelines	1
5.	Number of designated dispatch centers for EMS Aircraft	2
6. <b>Co</b> ւ	Who is your primary dispatch agency for day-to-day emergencies? <b>Monterey</b> Inty Emergency Communications Department (9-1-1)	
7. <b>Mo</b> i	Who is your primary dispatch agency for a disaster?  nterey County Emergency Communications Department (9-1-1)	
8.	Do you have an operational area disaster communication system?	Yes □ No
	a. Radio primary frequency 458.4/453.4 467.950/462.950,467.975/462.975	
	b. Other methods ReddiNet, TENS, EAS, CAHAN, Faxes, Internet, Text Messages, Cell, Commercial Satellite Phones, etc	⊠ Yes □ No
	c. Can all medical response units communicate on the same disaster communications system?	
	d. Do you participate in the Operational Area Satellite Information System (OASIS)?	⊠ Yes □ No
	e. Do you have a plan to utilize the Radio Amateur Civil Emergency Services (RACES) as a back-up communication system?	⊠ Yes □ No
	1) Within the operational area?	⊠ Yes □ No

X	Yes	П	Nο
· `	160		1 7 ( )

2) Between operation area and the region and/or state?

#### **TABLE 5: RESPONSE/TRANSPORTATION**

Reporting Year: 2018

# **Early Defibrillation Providers**

1. Number of EMT-Defibrillation providers 17

## SYSTEM STANDARD RESPONSE TIMES (90<sup>TH</sup> PERCENTILE)

Enter the response times in the appropriate boxes:

	METRO/URBAN	SUBURBAN/ RURAL	WILDERNESS	SYSTEMWIDE
BLS and CPR capable first responder	N/A	N/A	N/A	N/A
Early defibrillation responder	N/A	N/A	N/A	N/A
Advanced life support responder	N/A	N/A	N/A	N/A
Transport Ambulance	8 Minutes	12 / 16 Minutes	ASAP	N/A

#### **TABLE 6: FACILITIES/CRITICAL CARE**

Reporting Year: 2018

#### **Trauma**

Trauma patients: 1. Number of patients meeting trauma triage criteria 2,868 2. Number of major trauma victims transported directly to a trauma center by ambulance 987 3. Number of major trauma patients transferred to a trauma center **50** 4. Number of patients meeting triage criteria who weren't treated at a trauma center 1,298 **Emergency Departments** Total number of emergency departments 4 1. Number of referral emergency services 0 2. Number of standby emergency services 0 3. Number of basic emergency services 4 4. Number of comprehensive emergency services 0 **Receiving Hospitals** 1. Number of receiving hospitals with written agreements 4 3 2. Number of base hospitals with written agreements

## **TABLE 7: DISASTER MEDICAL**

Reporting Year: 2018

County:	Monterey County	
SYSTE	EM RESOURCES	
a. b.	where are your CCPs located? N/A see 8.11 and 8.12  How are they staffed? N/A  Do you have a supply system for supporting them for 72 hours? N/A	
_	SD you have a CISD provider with 24 hour capability?	⊠ Yes □ No
a. b. c.	edical Response Team  Do you have any team medical response capability?  For each team, are they incorporated into your local response plan?  Are they available for statewide response?  Are they part of a formal out-of-state response system?	□ Yes ⊠ No N/A N/A N/A
a. b. c.	Azardous Materials  Do you have any HazMat trained medical response teams?  At what HazMat level are they trained? <b>Level A</b> Do you have the ability to do decontamination in an emergency room?  Do you have the ability to do decontamination in the field?	<ul><li>✓ Yes □ No</li><li>✓ Yes □ No</li><li>✓ Yes □ No</li></ul>
OPER	ATIONS	
	e you using a Standardized Emergency Management System (SEMS) at incorporates a form of Incident Command System (ICS) structure?	⊠ Yes □ No
	hat is the maximum number of local jurisdiction EOCs you will need to eract with in a disaster? 12 Cities and 20 special districts	
a.	real event? exercise?	□ Yes ⊠No ⊠ Yes □ No

# TABLE 7: DISASTER MEDICAL (cont.)

4.	List all counties with which you have a written medical mutual aid agreement:  California Mutual Aid Region II Intra-Region Cooperative Agreement for Medical Disaster Assistance	
5.	Do you have formal agreements with hospitals in your operational area to participate in disaster planning and response?	⊠ Yes □ No
6.	Do you have a formal agreements with community clinics in your operational areas to participate in disaster planning and response?	□ Yes ⊠ No
7.	Are you part of a multi-county EMS system for disaster response?	⊠ Yes □ No
8.	Are you a separate department or agency?	□ Yes ⊠ No
9.	If not, to whom do you report? Monterey County Health Dept.	
8.	If your agency is not in the Health Department, do you have a plan to coordinate public health and environmental health issues with the Health Department?	N/A

Reporting Year: 2018

County: _	Monterey		Provider: American Me	dical Respo	nse West	Response	Zone: #1			
Address:	-	den Rd Ste A140 , Ca. 93940	Number of A	mbulance V	ehicles in F	leet: <u>28</u>				
Phone Number:	831-718-9	9555	Average Number of Ambulances on Duty 19 At 12:00 p.m. (noon) on Any Given Day:							
Written	Written Contract: Medical Director: System Available 24 F				Level of Service:					
⊠ Yes	□ No	⊠ Yes □ No	⊠ Yes □ No		□ Transpo     □ Non-Tra     □	nsport $\square$	BLS ⊠ LALS ⊠	9-1-1 7-Digit CCT IFT	<ul><li>☑ Ground</li><li>☐ Air</li><li>☐ Water</li></ul>	
Owne	ership:	If Public:	If Public:		<u>lf Ai</u>	<u>r:</u>	<u>Air</u> (	Classific	ation:	
	Public Private	☐ Fire ☐ Law ☐ Other Explain:	☐ City ☐ County ☐ State ☐ District ☐ Federal		□ Rotar	ry I Wing	□ Ai □ Al	uxiliary Re r Ambula S Rescu S Rescu	nce e	
			Transporting Age	encies						
	Number of er	r of responses mergency responses on-emergency responses		Nu Nu	ital number of imber of eme	ergency trans	•			
Total number of responses  Number of emergency responses  Number of non-emergency responses			_ _ _	Nu	tal number oumber of emeal imber of non	ergency trans				

Reporting Year: 2018

County: Monterey			Provider:	Big Sur Volunteer Fire	Brigade Respo	onse	Zone:	Big Sur Coa	st
Big	Box 520 Sur, Ca.			Number of Ambulanc Average Number of A At 12:00 p.m. (noon) of	ambulances on Duty	0			
Written Contra	act:	Medical Director:	System Available 24 Hours: Level of Service:					rice:	
□ Yes ⊠ No	0	□ Yes ⊠ No	⊠ Yes	□ No	<ul><li>□ Transport</li><li>⋈ Non-Transport</li></ul>	$\boxtimes$	ALS BLS LALS	<ul><li>⋈ 9-1-1</li><li>□ 7-Digit</li><li>□ CCT</li><li>□ IFT</li></ul>	<ul><li>☑ Ground</li><li>☐ Air</li><li>☐ Water</li></ul>
Ownership:	:	If Public:	If	Public:	If Air:			Air Classific	ation:
☐ Public ☐ Fire ☐ Law ☐ Other Explain:		Fire Law Other	☐ City ☐ State ☐ Federa	☐ County ☐ District	□ Rotary □ Fixed Wing			Auxiliary Re Air Ambula ALS Rescu BLS Rescu	escue nce e
	•	,	Trar	nsporting Agencies					
Total number of responses  Number of emergency responses  Number of non-emergency responses  Air Ambulance Services  Total number of transports  Number of emergency transports  Number of non-emergency transports									
Numbe	er of emer	responses gency responses emergency responses			Total number of transp Number of emergency Number of non-emerg	trans	•	rts	

Reporting Year: 2018

County: Mo	onterey		Provider:	Cachagua Fire Protec	ction District	_ Response	Zone: Cachagua FPD		
		alley, Ca 93924		Number of Ambulanc					
Phone Number: _	831-659-7	7700	Average Number of Ambulances on Duty 0 At 12:00 p.m. (noon) on Any Given Day:						
Written Co	ntract:	Medical Director:	System Available 24 Hours: Level of Service:						
□ Yes ⊠	No No	□ Yes ⊠ No	⊠ Yes	□ No	☐ Transpo 図 Non-Tra	ansport 🗵	BLS □ 7-Digit □	Ground Air Water	
		<b>"</b> "		<b></b>					
OwnersI ⊠ Publi □ Priva	ic	If Public:  ☑ Fire ☐ Law ☐ Other Explain:	□ City □ State □ Federa	Public:  ☐ County ☑ District	<u>If A</u> □ Rota □ Fixe		Air Classification  ☐ Auxiliary Rescue ☐ Air Ambulance ☐ ALS Rescue ☐ BLS Rescue	ue	
			<u>Trar</u>	nsporting Agencies					
Nu	mber of er	r of responses mergency responses on-emergency responses	<u>Air A</u>	Ambulance Services	Total number Number of em Number of nor	ergency trans	•		
Total number of responses  Number of emergency responses  Number of non-emergency responses					Total number Number of em Number of nor	ergency trans	•		

**Table 8: Resource Directory** 

Reporting Year: 2018

County:	Monterey		Provider:	CAL FIRE Protection D	•	Highlands Fire Ro	esponse	Zone:	Carmel Higl	nlands PFD
Address:	2221 Gard	den Rd		Number of A	mbulanc	e Vehicles in Flee	t: <u>0</u>			
	Monterrey	<sup>,</sup> Ca, 93940								
Phone Number:	831-333-2	2600				mbulances on Du on Any Given Day				
Written (	Written Contract: Medical Director: System Available 24 Hours:			lours:		Leve	l of Serv	/ice:		
⊠ Yes	□ No	□ Yes ⊠ No	⊠ Yes	□ No		☐ Transport 図 Non-Transp	ort 🗆	ALS BLS LALS	<ul><li>⋈ 9-1-1</li><li>□ 7-Digit</li><li>□ CCT</li><li>□ IFT</li></ul>	<ul><li>☑ Ground</li><li>☐ Air</li><li>☐ Water</li></ul>
Г			T		Т			T		
Ownership: If Public:		<u>lf Public:</u>	<u>If Public</u> :		<u>lf Air:</u>			Air Classific	ation:	
<ul><li>✓ Public</li><li>✓ Fire</li><li>✓ Law</li><li>✓ Other</li><li>Explain:</li></ul>		□ Law □ Other	☐ City☐ State☐ Federa	☐ County 図 Distric		□ Rotary □ Fixed W	ing		Auxiliary R Air Ambula ALS Rescu BLS Rescu	nce ie
			<u>Trai</u>	nsporting Ag	encies					
	Number of er	r of responses mergency responses on-emergency responses		- - -		Total number of tra Number of emerge Number of non-en	ency tran	•	rts	
			<u>Air A</u>	Ambulance So	<u>ervices</u>					
Total number of responses  Number of emergency responses  Number of non-emergency responses				- - -		Total number of transport of transport of emerge Number of non-en	ency tran		rts	

**Table 8: Resource Directory** 

Number of non-emergency responses

Reporting Year: 2018		Response	/Transportation/Provi	iders		
County: Monterey		Provider:	CAL FIRE (Cypress District)	Fire Protection Response	onse Zone:	Cypress FPD
Address: 2221 Gar Monterey 831-333-3 Number:	, Ca. 93940		Average Number of Ambulances on Duty At 12:00 p.m. (noon) on Any Given Day:			
Written Contract:	Medical Director:	System	Available 24 Hours:		Level of Ser	vice:
⊠ Yes □ No	□ Yes ⊠ No	⊠ Yes	□ No	☐ Transport ⊠ Non-Transport	<ul><li>⋈ ALS</li><li>□ BLS</li><li>□ LALS</li></ul>	<ul><li>⋈ 9-1-1</li><li>⋈ Ground</li><li>⋈ 7-Digit</li><li>⋈ Air</li><li>⋈ CCT</li><li>⋈ Water</li><li>⋈ IFT</li></ul>
Ownership:	If Public:		Public:	<u>If Air:</u>		Air Classification:
⊠ Public □ Private	<ul><li>☑ Fire</li><li>☐ Law</li><li>☐ Other</li><li>Explain:</li></ul>	□ City □ State □ Feder	☐ County 図 District al	☐ Rotary ☐ Fixed Wing		<ul><li>Auxiliary Rescue</li><li>Air Ambulance</li><li>ALS Rescue</li><li>BLS Rescue</li></ul>
	1	Tra	nsporting Agencies			
Number of e	er of responses mergency responses on-emergency responses	<u>Air</u>	Ambulance Services	_ Total number of transp _ Number of emergency _ Number of non-emerg	transports	orts
	r of responses			Total number of transp		

Number of non-emergency transports

Reporting Year: **Table 8: Resource Directory** 2018 Response/Transportation/Providers **FIRE** (Pebble Beach Response Zone: Pebble Beach CSD **County:** Monterey Provider: CAL Community Services District) Number of Ambulance Vehicles in Fleet: Address: 3101 Forrest Lake Rd Pebble Beach, Ca. 93953 Phone 831-373-1274 **Average Number of Ambulances on Duty** 0 Number: At 12:00 p.m. (noon) on Any Given Day: **Written Contract: Medical Director: System Available 24 Hours:** Level of Service: ☐ Transport ☐ Yes ☒ No  $\bowtie$  ALS ⊠ 9-1-1 ⊠ Ground ☐ 7-Digit ☐ Air ☐ BLS ☐ LALS  $\Box$  CCT ☐ Water ☐ IFT Ownership: If Public: If Public: If Air: Air Classification: Public ☐ Fire City County ☐ Rotary ☐ Auxiliary Rescue ☐ Private □ Law State □ District ☐ Fixed Wing ☐ Air Ambulance ☐ Federal ☐ ALS Rescue **Explain: Community** ☐ BLS Rescue Services District **Transporting Agencies** Total number of responses Total number of transports Number of emergency responses Number of emergency transports Number of non-emergency transports Number of non-emergency responses **Air Ambulance Services** Total number of responses Total number of transports Number of emergency responses Number of emergency transports Number of non-emergency responses Number of non-emergency transports

Reporting Year: 2018

County: Mo	onterey		Provider:	CAL FIRE (Soledad)	Respo	onse Zone	e: City of Soledad		
Address: 2221 Garden Rd  Monterey, Ca. 93940  Phone 831-333-2600				Number of Ambulance  Average Number of A		0			
Number:	001-000-2		At 12:00 p.m. (noon) on Any Given Day:						
Written Co	ntract:	Medical Director:	System /	Available 24 Hours:	Hours: Level of Service:				
□ Yes ⊠	3 No	□ Yes ⊠ No	⊠ Yes	□ No	<ul><li>□ Transport</li><li>⋈ Non-Transport</li></ul>	□ ALS □ BLS □ LALS	☐ 7-Digit ☐ Air		
0	la lan	K Dublic.	14	Dublic	If Aim		Air Classification		
Owners  ⊠ Publ  □ Priva	lic	If Public:  ☑ Fire ☐ Law ☐ Other Explain:	☐ City☐ State☐ Federa	Public:  ☐ County ☐ District	If Air: ☐ Rotary ☐ Fixed Wing		Air Classification:  □ Auxiliary Rescue □ Air Ambulance □ ALS Rescue □ BLS Rescue		
			Tra	nsporting Agencies		•			
Nu	ımber of er	of responses mergency responses on-emergency responses	<u>Air A</u>	Ambulance Services	Total number of transp Number of emergency Number of non-emerge	transport			
Total number of responses  Number of emergency responses  Number of non-emergency responses					Total number of transp Number of emergency Number of non-emerge	transport			

Reporting Year:

2018

			Response	/Transportation/Provi	ders			
County:	Monterey		Provider:	CAL FIRE (South Mo	onterey County Respo	onse Zo	one: SOMOCO	
Address:	2221 Gar	den Rd		Number of Ambulance Vehicles in Fleet:				
	Monterey, Ca. 93940							
Phone 831-333-2600 Number:				Average Number of At 12:00 p.m. (noon)				
Written	Contract:	Medical Director:	System	Available 24 Hours:	<u> </u>	_evel of	Service:	
□ Yes	⊠ No	□ Yes ⊠ No	⊠ Yes	□ No	☐ Transport ⊠ Non-Transport	□ AL ⊠ BL □ LA	.S □ 7-Digit	<ul><li>☑ Ground</li><li>☐ Air</li><li>☐ Water</li></ul>
		1			T			
<u>Owne</u>	ership:	<u>If Public:</u>	<u></u>	Public:	<u>If Air:</u>		Air Classific	ation:
	Public Private	<ul><li>☑ Fire</li><li>☐ Law</li><li>☐ Other</li><li>Explain:</li></ul>	☐ City ☐ State ☐ Feder	☐ County ☑ District	☐ Rotary ☐ Fixed Wing		<ul><li>☐ Auxiliary R</li><li>☐ Air Ambula</li><li>☐ ALS Rescu</li><li>☐ BLS Rescu</li></ul>	ince ie
			<u>Tra</u>	nsporting Agencies				
	Number of e	r of responses mergency responses on-emergency responses			Total number of transp Number of emergency Number of non-emergency	transpo		
			<u>Air /</u>	Ambulance Services				
	Number of e	r of responses mergency responses on-emergency responses			Total number of transp Number of emergency Number of non-emergency	transpo		

**Table 8: Resource Directory** 

ý	Provider:	CAL FIRE (Aromas 7 Protection District	Γri-County Fire R	esponse Zone:	Tri-County FPD	
Garden Rd erey, Ca. 93940 33-2600						
		At 12:00 p.m. (noon)		/:		
: Medical Director:	System A	Available 24 Hours:		Level of Ser	<u>'VICe:</u>	
☐ Yes ☒ No ☐ Yes ☒ No		□ No	☐ Transport 図 Non-Transp	□ ALS  oort ⊠ BLS  □ LALS	<ul><li>⋈ 9-1-1</li><li>⋈ Ground</li><li>⋈ 7-Digit</li><li>⋈ Air</li><li>⋈ CCT</li><li>⋈ Water</li><li>⋈ IFT</li></ul>	
<u>If Public:</u>	<u>If</u>	Public:	<u>If Air:</u>		Air Classification:	
<ul><li>☑ Fire</li><li>☐ Law</li><li>☐ Other</li><li>Explain:</li></ul>	☐ City ☐ State ☐ Federa	☐ County ☑ District	☐ Rotary ☐ Fixed W	/ing	<ul><li>☐ Auxiliary Rescue</li><li>☐ Air Ambulance</li><li>☐ ALS Rescue</li><li>☐ BLS Rescue</li></ul>	
	Erey, Ca. 93940 33-2600   Medical Director:  Yes No  If Public:  A Fire  Law  Other	Medical Director:   System A	Number of Ambulance   Servey, Ca. 93940   Average Number of Ambulance   At 12:00 p.m. (noon)	Number of Ambulance Vehicles in Flee	Number of Ambulance Vehicles in Fleet:   0	

#### <u> Iransporting Agencies</u>

Total number of responses  Number of emergency responses  Number of non-emergency responses		Total number of transports Number of emergency transports Number of non-emergency transports
	Air Ambulance Services	
Total number of responses  Number of emergency responses  Number of non-emergency responses		Total number of transports  Number of emergency transports  Number of non-emergency transports

Reporting Year: 2018

County: Monterey			Provider:	CALSTAR	Respo	onse Zone	e: Monterey County			
Address: Phone Number:	4922 Bail McClellan 916-921-4	, Ca. 95652		Number of Ambuland Average Number of At 12:00 p.m. (noon)	Ambulances on Duty	8				
Written (	Written Contract: Medical Director:			Available 24 Hours:	<u> </u>	Level of Service:				
⊠ Yes	□ No	⊠ Yes □ No	⊠ Yes	□ No	<ul><li>☑ Transport</li><li>☐ Non-Transport</li></ul>	⊠ ALS □ BLS □ LALS				
Owno	vahin.	lf Dublice	16	Dublica	If Aim.		Air Classification			
□ Pt	ership: ublic rivate	If Public:  ☐ Fire ☐ Law ☐ Other Explain:	□ City □ State □ Federa	Public:  ☐ County ☐ District	If Air:  ☑ Rotary ☑ Fixed Wing		Air Classification:  □ Auxiliary Rescue □ Air Ambulance □ ALS Rescue □ BLS Rescue			
			Tra	nsporting Agencies	•	,				
1	Number of er	r of responses mergency responses on-emergency responses	•		Total number of transp Number of emergency Number of non-emerg	transport				
	Number of er	r of responses mergency responses on-emergency responses	<u>Air <i>I</i></u>	Ambulance Services  113	Total number of transp Number of emergency Number of non-emerg	transport				

Reporting Year: 2018

County: _	Monterey		Provider:	Camp Roberts Emerg	ency Services Resp	onse i	Zone:	Camp Robei	rts
Address:		Roberts Hwy 101, Bldg 4050 perts, Ca. 93451	)	Number of Ambulance	e Vehicles in Fleet:	0			
Phone Number:	831-238-8		 	Average Number of Ambulances on Duty 0 At 12:00 p.m. (noon) on Any Given Day:					
<u>Written</u>	ritten Contract: Medical Director: System Available 24 Hours: Level of				of Serv	vice:			
□ Yes	⊠ No	□ Yes ⊠ No	⊠ Yes	□ No	☐ Transport ☑ Non-Transport	$\boxtimes$	ALS BLS LALS	<ul><li>⋈ 9-1-1</li><li>☐ 7-Digit</li><li>☐ CCT</li><li>☐ IFT</li></ul>	<ul><li>☑ Ground</li><li>☐ Air</li><li>☐ Water</li></ul>
<u>Owne</u>	ership:	<u>lf Public:</u>	<u>If</u>	Public:	If Air:			Air Classifica	ation:
	ublic rivate	<ul><li>☑ Fire</li><li>☐ Law</li><li>☐ Other</li><li>Explain:</li></ul>	☐ City ☑ State ☐ Federa	☐ County ☐ District	□ Rotary □ Fixed Wing			Auxiliary Re Air Ambular ALS Rescue BLS Rescue	nce e
			Trai	nsporting Agencies					
	Number of er	of responses mergency responses on-emergency responses	Air A	Ambulance Services	Total number of transp Number of emergency Number of non-emerg	, trans	•	rts	
Total number of responses  Number of emergency responses  Number of non-emergency responses			<u></u>		Total number of transplants of emergency Number of non-emergency	/ trans	•	rts	

Reporting Year: 2018

County: _	Monterey		Provider:	City of Carmel Ambula	ance Respo	nse Zor	ne: Carmel-by-the-Sea		
Address: PO Box CC Carmel, Ca. 93921				Number of Ambulanc	e Vehicles in Fleet:	2			
Phone Number:	831-718-9	9555	Average Number of Ambulances on Duty 1 At 12:00 p.m. (noon) on Any Given Day:						
Written C	Contract:	Medical Director:	System /	Available 24 Hours:	ours: Level of Service:				
⊠ Yes	□ No	□ Yes ⊠ No	⊠ Yes	□ No	⊠ Transport □ Non-Transport	⊠ ALS □ BLS □ LAL	S □ 7-Digit □ Air		
0	vahin.	If Dublic	14	Dublia	If A:		Air Classification		
	ublic ivate	If Public:  ☑ Fire ☐ Law ☐ Other Explain:	⊠ City □ State □ Federa	Public:  County District	If Air: ☐ Rotary ☐ Fixed Wing		Air Classification:  □ Auxiliary Rescue □ Air Ambulance □ ALS Rescue □ BLS Rescue		
			Trai	nsporting Agencies		·			
N	Number of er	r of responses mergency responses on-emergency responses	<u>Air <i>I</i></u>	780 Ambulance Services	Total number of transp Number of emergency Number of non-emerge	transpor			
Total number of responses  Number of emergency responses  Number of non-emergency responses					Total number of transp Number of emergency Number of non-emerge	transpor			

**Table 8: Resource Directory** 

Number of non-emergency responses

Reporting Year: 2018	3	Response	e/Transportation/Prov	iders		
County: Monterey		Provider:	California Correcti Facility	onal Training <b>Resp</b>	onse Zone:	State Prison
Address: Hwy 101 Soledad,	Soledad Ca. 93960					
Phone 831-678- Number:	5922	Average Number of Ambulances on Duty 0 At 12:00 p.m. (noon) on Any Given Day:				
Written Contract:	Medical Director:	System	Available 24 Hours:		Level of Ser	vice:
□ Yes ⊠ No	□ Yes ⊠ No	⊠ Yes	□ No	☐ Transport ☒ Non-Transport	□ ALS □ BLS □ LALS	<ul><li>⋈ 9-1-1</li><li>⋈ Ground</li><li>⋈ 7-Digit</li><li>□ Air</li><li>□ CCT</li><li>□ Water</li><li>□ IFT</li></ul>
Ownership:	If Public:		Public:	If Air:		Air Classification:
<ul><li>☑ Public</li><li>☐ Private</li></ul>	<ul><li>☑ Fire</li><li>☐ Law</li><li>☑ Other</li><li>Explain: Corrections</li></ul>	□ City □ State □ Feder	☐ County ☐ District al	□ Rotary □ Fixed Wing		Auxiliary Rescue Air Ambulance ALS Rescue BLS Rescue
		<u>Tra</u>	nsporting Agencies		<u> </u>	
Number of e	er of responses emergency responses non-emergency responses	<b>A</b> ir <i>i</i>	Ambulance Services	Total number of trans Number of emergency Number of non-emerg	y transports	orts
	er of responses			Total number of trans	-	

Number of non-emergency transports

Reporting Year: 2018

County: _	Monterey		Provider:	California Highway Pa	atrol Respons		se Zone: Monterey Cou		ounty
Address:	5020 Wing	g Ave les, Ca. 93446		Number of Ambulanc	e Vehicles in Fleet:	_1_			
Phone 805-239-3553 Number:			Average Number of Ambulances on Duty 1 At 12:00 p.m. (noon) on Any Given Day:						
Written	Written Contract: Medical Director:			Available 24 Hours:	Level of Service:				
□ Yes	⊠ No	□ Yes ⊠ No	⊠ Yes	□ No	<ul><li>☑ Transport</li><li>☐ Non-Transport</li></ul>		ALS BLS LALS	<ul><li>⋈ 9-1-1</li><li>□ 7-Digit</li><li>□ CCT</li><li>□ IFT</li></ul>	☐ Ground ☑ Air ☐ Water
Owne	ership:	If Public:	<u>If</u>	Public:	If Air:		<u> </u>	Air Classific	ation:
	ublic rivate	☐ Fire ☑ Law ☐ Other Explain:	☐ City ☑ State ☐ Federa	☐ County ☐ District	<ul><li>☑ Rotary</li><li>☐ Fixed Wing</li></ul>			Auxiliary Ro Air Ambula ALS Rescu BLS Rescu	nce le
			Tran	nsporting Agencies					
	Number of er	of responses mergency responses on-emergency responses	<u>Air <i>A</i></u>	1  Ambulance Services	Total number of transp Number of emergency Number of non-emerge	trans	•	ts	
	Number of er	of responses mergency responses on-emergency responses			Total number of transp Number of emergency Number of non-emerge	trans		ts	

Reporting Year: 2018

County: Mo	onterey		Provider:	City of Marina Fire De	epartment Res	ponse	Zone:	City of Marin	na
Address: _	211 Hillore Marina, C			Number of Ambulance	ce Vehicles in Fleet:	0			
Phone Number:	831-718-9	9555	Average Number of Ambulances on Duty 0 At 12:00 p.m. (noon) on Any Given Day:						
Written Contract: Medical Director:			System Available 24 Hours: Level of Service:				/ice:		
□ Yes ⊠	] No	□ Yes ⊠ No	⊠ Yes	□ No	☐ Transport 図 Non-Transpor	t 🗵	ALS BLS LALS	<ul><li>⋈ 9-1-1</li><li>□ 7-Digit</li><li>□ CCT</li><li>□ IFT</li></ul>	<ul><li>☑ Ground</li><li>☐ Air</li><li>☐ Water</li></ul>
Owners ⊠ Publ □ Priva	lic	If Public:  ☑ Fire ☐ Law ☐ Other Explain:	_ <u>If</u> ⊠ City □ State □ Federa	Public:  County District	If Air: ☐ Rotary ☐ Fixed Wing	J		Auxiliary Ro Auxiliary Ro Air Ambula ALS Rescu BLS Rescu	escue nce le
			Tran	nsporting Agencies					
Nu	mber of er	r of responses mergency responses on-emergency responses	<u>Air <i>A</i></u>	Ambulance Services	Total number of tran Number of emergend Number of non-emer	cy tran	•	rts	
Nu	mber of er	r of responses mergency responses on-emergency responses			Total number of tran Number of emergend Number of non-emer	cy tran	•	rts	

Reporting Year:	2018
-----------------	------

County: Mo	nterey		_ Provider:	Fort Hunter	-Liggett Fi	re Department Res	ponse	Zone:	FHL US Arr	ny Garrison
Phone 8	T-120 Infa Jolon, Ca. 831-678-5	93928		Average Nu	mber of A	e Vehicles in Fleet:	<u>2</u> , 1			
Number:				At 12:00 p.r	n. (noon)	on Any Given Day:				
Written Cor	ntract:	Medical Director:	System	Available 24	Hours:		Leve	l of Serv	/ice:	
⊠ Yes □	No	□ Yes ⊠ No	⊠ Yes	□ No		<ul><li>☑ Transport</li><li>☐ Non-Transpo</li></ul>	rt 🗆	ALS BLS LALS	<ul><li>⋈ 9-1-1</li><li>□ 7-Digit</li><li>□ CCT</li><li>□ IFT</li></ul>	<ul><li>☑ Ground</li><li>☐ Air</li><li>☐ Water</li></ul>
			1			I				
<u>Ownersh</u>	nip:	<u>lf Public:</u>	<u></u>	Public:		<u>lf Air:</u>		,	Air Classific	ation:
⊠ Publi □ Priva	_	<ul><li>☑ Fire</li><li>☐ Law</li><li>☐ Other</li><li>Explain:</li></ul>	□ City □ State ⊠ Feder	☐ Coun ☐ Distric	•	□ Rotary □ Fixed Win	g		Auxiliary R Air Ambula ALS Rescu BLS Rescu	ince ie
			<u>Tra</u>	nsporting A	gencies					
_provide Nur	mber of er	nergency responses on-emergency responses			139	Total number of trans Number of emergen Number of non-eme	cy tran		rts	
			<u>Air /</u>	Ambulance S	<u>Services</u>					
Nur	mber of er	of responses nergency responses on-emergency responses				Total number of tran Number of emergen Number of non-eme	cy tran	•	rts	

=	e/Transportation/Prov	Reporting Year: 2018			
Provider:	City of Gonzales Fire	e Department Resp	onse Zone:	Cities of Gonzalez and Gonzalez Rural Fire Protection District	
	Number of Ambulan	ce Vehicles in Fleet:	0		
	Average Number of Ambulances on Duty At 12:00 p.m. (noon) on Any Given Day:		0		
System	Available 24 Hours:		Level of Ser	vice:	
⊠ Yes	□ No	☐ Transport ⊠ Non-Transport	□ ALS ⋈ BLS □ LALS	<ul><li>⋈ 9-1-1</li><li>⋈ Ground</li><li>⋈ 7-Digit</li><li>⋈ Air</li><li>⋈ CCT</li><li>⋈ Water</li><li>⋈ IFT</li></ul>	
If	Public	If Air		Air Classification:	
⊠ City □ State	<ul><li>□ County</li><li>⊠ District</li></ul>	☐ Rotary ☐ Fixed Wing		Auxiliary Rescue Air Ambulance ALS Rescue	
<u>Tra</u>	nsporting Agencies	,	1		
s		Number of emergency	transports	orts	
<u>Air</u>	Ambulance Services				
c		Number of emergency	transports	orte	
	System  Yes  Lift  City  State  Feder  Tra	Number of Ambulan  Average Number of At 12:00 p.m. (noon)  System Available 24 Hours:  Yes No  If Public:  City County State District Federal  Transporting Agencies  Air Ambulance Services	Number of Ambulance Vehicles in Fleet:  Average Number of Ambulances on Duty At 12:00 p.m. (noon) on Any Given Day:  System Available 24 Hours:  Yes No Transport Non-Transport Non-Transport Retary Retary Retary Retary Fixed Wing  Transporting Agencies Total number of transport Number of non-emergency Number of emergency Number of emergency Number of emergency Number of emergency	Number of Ambulance Vehicles in Fleet:  Average Number of Ambulances on Duty At 12:00 p.m. (noon) on Any Given Day:  System Available 24 Hours:  Yes No Transport ALS Non-Transport BLS LALS  If Public: State District Fixed Wing  Transporting Agencies  Total number of transports Number of non-emergency transports Number of emergency transports	

**Table 8: Resource Directory** 

Number of non-emergency responses

Reporting \	Year: <b>2018</b>	3	Response	:/Transportation/Provi	ders					
County:	Monterey		Provider:	City of Greenfield Fire	City of Greenfield Fire Department Resp			Cities of Greenfield an Greenfield FPD		
Address: Phone Number:	Greenfield, Ca. 93927  Phone Number:			Average Number of A	Number of Ambulance Vehicles in Fleet:  Average Number of Ambulances on Duty At 12:00 p.m. (noon) on Any Given Day:					
Written	Contract:	Medical Director:	System	Available 24 Hours:		<u>L</u>	_evel of Serv	vice:		
□ Yes	⊠ No	□ Yes ⊠ No	⊠ Yes	□ No	□ Transpor ⊠ Non-Trar		□ ALS □ BLS □ LALS	<ul><li>⋈ 9-1-1</li><li>□ 7-Digit</li><li>□ CCT</li><li>□ IFT</li></ul>	⊠ Ground □ Air □ Water	
Own	ership:	If Public:		Public:	<u>If Air</u>	<u>:</u>		Air Classific	ation:	
	Public Private	<ul><li>☑ Fire</li><li>☐ Law</li><li>☐ Other</li><li>Explain:</li></ul>	<ul><li>⊠ City</li><li>□ State</li><li>□ Feder</li></ul>	☐ County ☑ District al	□ Rotar □ Fixed	•		Auxiliary R Air Ambula ALS Rescu	ince ince	
			Tra	nsporting Agencies	1					
	Number of e	er of responses emergency responses non-emergency responses		Ambulance Services	Total number o Number of eme Number of non-	rgency	transports	orts		
		er of responses			Total number of	-				

Number of non-emergency transports

Reporting Year: 2018

County: M	lonterey		Provider:	City of King Fire Depart	artment Respo	onse Z	Zone: City of King City
Address: PO Box 2550 King City, Ca. 93930 Phone 831-385-3430				Average Number of A	Ambulances on Duty	0	
Number:				At 12:00 p.m. (noon)	on Any Given Day:		
Written Contract: Medical Director:			System /	of Service:			
□ Yes ▷	⊠ No	□ Yes ⊠ No	⊠ Yes	□ No	<ul><li>□ Transport</li><li>⋈ Non-Transport</li></ul>	□ A ⊠ E □ L	BLS 🗆 7-Digit 🗆 Air
					Τ		
<u>Owners</u> ⊠ Pub □ Priv	olic	If Public:  ☑ Fire ☐ Law ☐ Other Explain:	_ <u>If</u> ⊠ City □ State □ Federa	Public:  County District	<u>If Air:</u> ☐ Rotary ☐ Fixed Wing		Air Classification:  □ Auxiliary Rescue □ Air Ambulance □ ALS Rescue □ BLS Rescue
			<u>Trai</u>	nsporting Agencies			
Nu	umber of er	r of responses mergency responses on-emergency responses	<u>Air A</u>	Ambulance Services	Total number of transp Number of emergency Number of non-emerg	transp	
Nu	umber of er	r of responses mergency responses on-emergency responses			Total number of transp Number of emergency Number of non-emerg	transp	

**Table 8: Resource Directory** Reporting Year: 2018 Response/Transportation/Providers Provider: Monterey County Regional Fire Response Zone: #3 County: Monterey Protection District/CVFA 19900 Portola Dr Address: Number of Ambulance Vehicles in Fleet: Salinas, Ca. 93908 831-472-2311 **Average Number of Ambulances on Duty** Phone At 12:00 p.m. (noon) on Any Given Day: Number: Written Contract: **Medical Director: System Available 24 Hours: Level of Service:** ⊠ Yes □ No. ☐ Yes ☒ No. ⊠ Yes □ No. ⋈ ALS □ Ground ⊠ 9-1-1 ☐ Non-Transport □ BLS ☐ 7-Digit ☐ Air □ CCT ☐ LALS ☐ Water □ IFT **Air Classification:** Ownership: If Public: If Public: If Air: Public ☐ City County ☐ Rotary ☐ Auxiliary Rescue State ☐ Private □ District ☐ Fixed Wing ☐ Air Ambulance □ Law ☐ Other ☐ Federal ☐ ALS Rescue Explain: □ BLS Rescue **Transporting Agencies** Total number of responses Total number of transports 1.895 944 Number of emergency responses Number of emergency transports Number of non-emergency responses Number of non-emergency transports

#### **Air Ambulance Services**

Total number of responses

Number of emergency responses

Number of non-emergency responses

Total number of transports

Number of emergency transports

Number of non-emergency transports

Reporting Year: 2018

County: N	Monterey		Provider: Merc	cy Air Service	Respo	nse Zone	: Monterey County
Address: 1670 Miro Wy Rialto, Ca. 92376  Phone 909-829-7030  Number:			Average Number of Ambulances on Duty At 12:00 p.m. (noon) on Any Given Day:				
Written Contract: Medical Director:			System Available 24 Hours: Level of Service:				ervice:
⊠ Yes [	□ No	⊠ Yes □ No	⊠ Yes □ N	lo		⊠ ALS □ BLS □ LALS	<ul><li>⋈ 9-1-1 ☐ Ground</li><li>☐ 7-Digit ⋈ Air</li><li>☐ CCT ☐ Water</li><li>☐ IFT</li></ul>
Owner	ship:	<u>If Public:</u>	If Public	<u>c</u> :	<u>lf Air:</u>		Air Classification:
_	blic vate	☐ Fire ☐ Law ☐ Other Explain:	☐ City ☐ ☐ State ☐ ☐ Federal	County District	□ Rotary     □ Fixed Wing		<ul><li>☐ Auxiliary Rescue</li><li>☒ Air Ambulance</li><li>☐ ALS Rescue</li><li>☐ BLS Rescue</li></ul>
			Transport	ting Agencies		·	
N	lumber of er	r of responses mergency responses on-emergency responses	Total number of transports Number of emergency transports Number of non-emergency transports  Air Ambulance Services				
N	lumber of er	r of responses mergency responses on-emergency responses			Total number of transp Number of emergency Number of non-emerge	transports	

Reporting Year: 2018

County: N	Monterey		Provider:	Mid Coast Fire Brigad	le Resp	onse Z	Cone: Mid Coast	
Address: 33841 Palo Colorado Canyon Monterey, Ca. 93923				Number of Ambulance	ce Vehicles in Fleet:	0		
Phone 831-624-8287 Number:			Average Number of Ambulances on Duty 0 At 12:00 p.m. (noon) on Any Given Day:					
Written C	Written Contract: Medical Director:			System Available 24 Hours: Level of Service:				
□ Yes I	⊠ No	□ Yes ⊠ No	⊠ Yes	□ No	☐ Transport ⊠ Non-Transport	□ A ⊠ B □ L	BLS 🗆 7-Digit 🗆 Air	
		<b>"</b> "						
	blic vate	If Public:  ☑ Fire ☐ Law ☐ Other Explain:	□ City □ State □ Federa	Public:   ☐ County ☐ District	If Air: ☐ Rotary ☐ Fixed Wing		Air Classification:  □ Auxiliary Rescue □ Air Ambulance □ ALS Rescue □ BLS Rescue	
			<u>Tra</u>	nsporting Agencies				
Total number of responses  Number of emergency responses  Number of non-emergency responses			Total number of transports  Number of emergency transports  Number of non-emergency transports  Air Ambulance Services					
N	lumber of er	r of responses mergency responses on-emergency responses			Total number of transp Number of emergency Number of non-emerg	transp		

Response/Transportation/Providers **County:** Monterey **Provider:** City of Monterey Fire Department Response Zone: Cities Monterey, of Carmel, Sand City and Pacific Grove Number of Ambulance Vehicles in Fleet: Address: 610 Pacific St 0 Monterey, Ca. 93940 831-646-3900 **Average Number of Ambulances on Duty** Phone At 12:00 p.m. (noon) on Any Given Day: Number: Written Contract: **Medical Director: System Available 24 Hours: Level of Service:** ⊠ Yes □ No. ☐ Yes ☒ No. ⊠ Yes □ No. ☐ Transport ⋈ ALS □ Ground ⊠ 9-1-1 □ BLS ☐ 7-Digit ☐ Air □ CCT ☐ LALS ☐ Water □ IFT **Air Classification:** Ownership: If Public: If Public: If Air: Public City ☐ County □ Rotary ☐ Auxiliary Rescue State ☐ Private □ Law ☐ District ☐ Fixed Wing ☐ Air Ambulance ☐ Other ☐ Federal ☐ ALS Rescue Explain: □ BLS Rescue **Transporting Agencies** Total number of responses Total number of transports Number of emergency responses Number of emergency transports Number of non-emergency responses Number of non-emergency transports **Air Ambulance Services** Total number of responses Total number of transports Number of emergency responses Number of emergency transports Number of non-emergency responses Number of non-emergency transports

**Table 8: Resource Directory** 

Reporting Year:

2018

Reporting Year: 2018

County: N	/lonterey		Provider: Monterey County Parks R		ks Respo	onse Z	one: Monterey County Parks	
Address:	2610 San Bradley, 0	Antonio Rd Ca 93426		Number of Ambulance	e Vehicles in Fleet:	0		
Phone 831-472-2311 Number:			Average Number of Ambulances on Duty 0 At 12:00 p.m. (noon) on Any Given Day:					
Written Contract: Medical Director:			System Available 24 Hours: Level of Service				of Service:	
□ Yes □	⊠ No	□ Yes ⊠ No	⊠ Yes	□ No	<ul><li>□ Transport</li><li>⊠ Non-Transport</li></ul>	□ Al ⊠ B □ LA	LS 🗆 7-Digit 🗆 Air	
Owners	chini	If Public:	16	Public:	If Air:		Air Classification:	
⊠ Pul		☐ Fire ☑ Law ☐ Other Explain:	☐ City ☐ State ☐ Federa	<ul><li>⊠ County</li><li>□ District</li></ul>	□ Rotary □ Fixed Wing		☐ Auxiliary Rescue ☐ Air Ambulance ☐ ALS Rescue ☐ BLS Rescue	
			Trai	nsporting Agencies		1		
Total number of responses  Number of emergency responses  Number of non-emergency responses			Total number of transports  Number of emergency transports  Number of non-emergency transports  Air Ambulance Services					
N	lumber of er	r of responses mergency responses on-emergency responses			Total number of transp Number of emergency Number of non-emerge	transp		

Reporting Year: 2018

County: _	Monterey		Provider:	North County Fire Pr	otection District Re	sponse	Zone:	North Coun	ty FPD
Address: 11200 Speegle St				Number of Ambulan Average Number of At 12:00 p.m. (noon)	Ambulances on Dut				
Written Contract: Medical Director:			System /		Level of Service:				
□ Yes	⊠ No	□ Yes ⊠ No	⊠ Yes	□ No	☐ Transport ☑ Non-Transpo	ort 🗵	ALS BLS LALS	<ul><li>⋈ 9-1-1</li><li>□ 7-Digit</li><li>□ CCT</li><li>□ IFT</li></ul>	<ul><li>☑ Ground</li><li>☐ Air</li><li>☐ Water</li></ul>
<u>Owne</u>	rship:	<u>If Public:</u>	<u>If</u>	Public:	If Air:			Air Classific	ation:
	ublic rivate	<ul><li>☑ Fire</li><li>☐ Law</li><li>☐ Other</li><li>Explain:</li></ul>	☐ City ☐ State ☑ Federa	☐ County 図 District	□ Rotary □ Fixed Wir	ng		Auxiliary R Air Ambula ALS Rescu BLS Rescu	nce ie
			Tran	nsporting Agencies	•				
	Number of er	r of responses mergency responses on-emergency responses	<u>Air A</u>	Ambulance Services	_ Total number of tra _ Number of emerge _ Number of non-eme	ncy tran	sports	orts	
	Number of er	r of responses mergency responses on-emergency responses			Total number of tra Number of emerge Number of non-eme	ncy tran	sports	orts	

**Table 8: Resource Directory** 

Reporting \	Year: <b>2018</b>	Response	/Transporta	ation/F	Providers		
County:	Monterey	Provider:	Presidio Departmer	of nt	Monterey	Fire	Response Zone

County:	Monterey		Provider:	Presidio of Department	Monterey	Fire <b>Resp</b>	onse Z	one:	Presidio of I	Monterey
Address:		00 General Jim Moore Blvd Ca 93955		Number of Ambi	ılance Vehi	cles in Fleet:	0			
Phone Number:	831-242-			Average Number At 12:00 p.m. (no			0			
Written	Contract:	Medical Director:	System	Available 24 Hou	<u>'s:</u>		Level o	of Serv	/ice:	
□ Yes	⊠ No	□ Yes ⊠ No	⊠ Yes	□ No		Transport Non-Transport	□ A ⊠ E □ L	BLS	<ul><li>⋈ 9-1-1</li><li>□ 7-Digit</li><li>□ CCT</li><li>□ IFT</li></ul>	<ul><li>☑ Ground</li><li>☐ Air</li><li>☐ Water</li></ul>
Own	ership:	If Public:		Public:		<u>lf Air:</u>			Air Classific	ation:
	Public Private	<ul><li>☑ Fire</li><li>☐ Law</li><li>☐ Other</li><li>Explain:</li></ul>	☐ City ☐ State ☑ Feder	☐ County ☐ District al	[	□ Rotary □ Fixed Wing			Auxiliary Ro Air Ambula ALS Rescu BLS Rescu	nce e
			<u>Tra</u>	nsporting Agenci	<u>es</u>		<b>'</b>			
	Number of e	r of responses mergency responses on-emergency responses			Numb	number of trans er of emergency er of non-emerg	/ transp		rts	
			<u>Air /</u>	Ambulance Servic	<u>ces</u>					

	All Allibulation Oct vices	
Total number of responses		Total number of transports
Number of emergency responses		Number of emergency transports
Number of non-emergency responses		Number of non-emergency transports

Reporting Year: 2018

County: N	Monterey		Provider:	City of Salinas Fire De	epartment Resp	onse	Zone:	City of Salin	as
Address:	Salinas, C			Number of Ambulance		0			
Phone Number:	831-758-7	<sup>7</sup> 261		Average Number of A At 12:00 p.m. (noon)		0			
Written C	Contract:	Medical Director:	System /	Available 24 Hours:		<u>Level</u>	of Serv	ice:	
⊠ Yes ∣	□ No	□ Yes ⊠ No	⊠ Yes	□ No	☐ Transport ☐ Non-Transport		ALS BLS LALS	<ul><li>⋈ 9-1-1</li><li>□ 7-Digit</li><li>□ CCT</li><li>□ IFT</li></ul>	<ul><li>☑ Ground</li><li>☐ Air</li><li>☐ Water</li></ul>
0		If Deskills	16	Double Co.	If Air			A : OI : :: :	-4!
	blic vate	If Public:  ☑ Fire ☐ Law ☐ Other Explain:	☐ City☐ State☐ Federa	Public:  County District	If Air: ☐ Rotary ☐ Fixed Wing			Air Classific Auxiliary Ro Air Ambula ALS Rescu BLS Rescu	escue nce e
			<u>Trai</u>	nsporting Agencies					
N	lumber of er	r of responses mergency responses on-emergency responses	<u>Air A</u>	Ambulance Services	Total number of transplants of emergency Number of non-emergency	/ trans	•	ts	
N	lumber of er	r of responses mergency responses on-emergency responses			Total number of transplants Number of emergency Number of non-emergency	/ trans	•	ts	

**Table 8: Resource Directory** 

Reporting Year: 2018

County:	Monterey		Provider:	City of Seaside Fire D	epartment	Response	Zone:	Cities of S	Seaside and
Address:		adway Ave		Number of Ambulance	ce Vehicles in Fle	eet: <u>0</u>			
Phone Number:	Seaside, 6 831-899-6		<u> </u>	Average Number of A At 12:00 p.m. (noon)					
Written	Contract:	Medical Director:	System	Available 24 Hours:		Level	l of Serv	/ice:	
⊠ Yes	□ No	□ Yes ⊠ No	⊠ Yes	□ No	☐ Transport ⊠ Non-Trans	sport 🛛	ALS BLS LALS	<ul><li>⋈ 9-1-1</li><li>□ 7-Digit</li><li>□ CCT</li><li>□ IFT</li></ul>	⊠ Ground □ Air □ Water
Own	ership:	<u>lf Public:</u>	<u>If</u>	Public:	If Air:			Air Classific	cation:
	Public Private	<ul><li>☑ Fire</li><li>☐ Law</li><li>☐ Other</li><li>Explain:</li></ul>	<ul><li>⊠ City</li><li>□ State</li><li>□ Federa</li></ul>	☐ County ☐ District al	☐ Rotary ☐ Fixed \			Auxiliary R Air Ambula ALS Resci BLS Resci	ance ue
			<u>Tra</u>	nsporting Agencies					
	Number of er	r of responses mergency responses on-emergency responses	Air /	Ambulance Services	Total number of Number of emer Number of non-e	gency trans		rts	
	Number of er	r of responses mergency responses on-emergency responses	<u> All 7</u>		Total number of Number of emer Number of non-e	gency trans		rts	

Facility: Address:	Natividad Med	tion Blvd			Telephone Number:	831-755-	4185	
	Salinas, Ca 93	906						_
Writte	n Contract:			Service:			Base Hospital:	Burn Center:
⊠Y	es 🗇 No		ral Emergency Emergency	□ Standby □ Compre	Emergency hensive Emergency		⊠ Yes □ No	☐ Yes ⊠ No
Pediatric (	Critical Care Cen	ter <sup>1</sup>			Trauma Center	<u>:</u>	If Trauma Center	what level:
PICU <sup>3</sup>					⊠ Yes 🗖 No		☐ Level III	Level II     Level IV
	STEMI Center:		Stroke (	Center:				
	☐ Yes ⊠ No	)	☐ Yes ⊠	No				

**TABLE 9: FACILITIES** 

Meets EMSA Pediatric Critical Care Center (PCCC) Standards
 Meets EMSA Emergency Departments Approved for Pediatrics (EDAP) Standards
 Meets California Children Services (CCS) Pediatric Intensive Care Unit (PICU) Standards

County: Mo	onterey						
Facility: Address:	Community Ho (CHOMP) 23625 Holman Monterey, Ca 9	Highway	Monterey Peninsula	Telephone Number: — —	831-642-5311		
Written	Contract:		<u>Se</u>	ervice:	Base	Hospital:	Burn Center:
⊠ Ye	es □ No		ral Emergency	Standby Emergency  Comprehensive Emergen		es □ No	☐ Yes ⊠ No
Pediatric C EDAP <sup>5</sup> PICU <sup>6</sup>	ritical Care Cen	ter <sup>4</sup>	Yes ⊠ No	<u>Trauma Center:</u> ☐ Yes ⊠ No		rauma Center vel I vel III	what level:  Level II Level IV
	STEMI Center:		Stroke Center:   ☑ Yes □ No				

**TABLE 9: FACILITIES (cont.)** 

 <sup>&</sup>lt;sup>4</sup> Meets EMSA *Pediatric Critical Care Center (PCCC) Standards* <sup>5</sup> Meets EMSA Emergency Departments Approved for Pediatrics (EDAP) Standards
 <sup>6</sup> Meets California Children Services (CCS) Pediatric Intensive Care Unit (PICU) Standards

County: Monterey				
Facility: Salinas Valley (SVMH)  Address: 450 E. Romie Salinas, Ca 93		Telephone Number:	831-757-4333	
Written Contract:	Ser	vice:	Base Hospital:	Burn Center:
⊠ Yes 🗖 No		andby Emergency mprehensive Emergency	⊠ Yes □ No	☐ Yes ⊠ No
Pediatric Critical Care Cer EDAP <sup>8</sup>	nter <sup>7</sup> ☐ Yes ⊠ No ☐ Yes ⊠ No	Trauma Center:	If Trauma Center	what level:
PICU <sup>9</sup>	☐ Yes ⊠ No	☐ Yes ⊠ No	☐ Level III	☐ Level II☐ Level IV
STEMI Center:	Stroke Center:			
⊠ Yes 🗖 N	o ⊠ Yes □ No			

**TABLE 9: FACILITIES (cont.)** 

Meets EMSA Pediatric Critical Care Center (PCCC) Standards
 Meets EMSA Emergency Departments Approved for Pediatrics (EDAP) Standards
 Meets California Children Services (CCS) Pediatric Intensive Care Unit (PICU) Standards

County: Monterey				
Facility: George L. Mee 300 Canal St King City, Ca	•	Telephone Number: 831-3	885-6000	
Written Contract:	Service:		Base Hospital:	Burn Center:
⊠ Yes □ No		Emergency hensive Emergency	□ Yes ⊠ No	□ Yes ⊠ No
Pediatric Critical Care Cen		Trauma Center:	If Trauma Center	what level:
PICU <sup>12</sup>	□ Yes ⊠ No □ Yes ⊠ No	☐ Yes ⊠ No	☐ Level III	☐ Level II ☐ Level IV
STEMI Center:	Stroke Center:			
☐ Yes ⊠ No	o ☐ Yes ⊠ No			

**TABLE 9: FACILITIES (cont.)** 

Meets EMSA Pediatric Critical Care Center (PCCC) Standards
 Meets EMSA Emergency Departments Approved for Pediatrics (EDAP) Standards
 Meets California Children Services (CCS) Pediatric Intensive Care Unit (PICU) Standards

#### **TABLE 10: APPROVED TRAINING PROGRAMS**

**County: Monterey** Reporting Year: 2018

		Hartnell College				831-770-6146
Training Inst	titution:	_			Telephone Number:	
Address:		411 Central Ave				
		Salinas Ca 93901				
Student	Open			**Program Level <b>EMT</b>		
Eligibility*:	-	Cost of Pro	gram:			
		Basic:	\$725	Number of students completing training per year	ar:	
		Refresher:		Initial training:	72	
				Refresher:		<del></del>
				Continuing Education:		<del></del>
				Expiration Date:		<del></del>
				Number of courses:		<u> </u>
				Initial training:	3	
				Refresher:		<del>_</del>
				Continuing Education:		<del>_</del>
				-		

		Monterey Peninsul	a Unified	School District		831-770-6146
Training Ins	titution:	•			Telephone Number:	
Address:		411 Central Ave			_	
		Salinas Ca 93901			<del>_</del>	
Student	Open			**Program Level <b>EMT</b>	<del>_</del>	
Eligibility*:	-	Cost of Prog	gram:			
		Basic:	\$725	Number of students completing training per y	/ear:	
		Refresher:	N/A	Initial training:	72	
				Refresher:		
				Continuing Education:		
				Expiration Date:		
				Number of courses:		
				Initial training:	3	
				Refresher:		
				Continuing Education:		
				-		<del></del>

<sup>\*</sup>Open to general public or restricted to certain personnel only.

\*\* Indicate whether EMT-I, AEMT, EMT-P, MICN, or EMR; if there is a training program that offers more than one level complete all information for each level.

#### **TABLE 10: APPROVED TRAINING PROGRAMS (cont.)**

**County: Monterey** Reporting Year: 2018

		Monterey Peninsula	a Colleg	e		831-646-1240
Training Ins	titution:	•		Τe	elephone Number:	
Address:		980 Fremont St				
		Monterey, Ca 93940	0			
Student	Open			**Program Level <b>EMT</b>		
Eligibility*:	-	Cost of Prog	gram:	<u> </u>		
		Basic:	\$759	Number of students completing training per year:		
		Refresher:	\$42	Initial training:	68	
				Refresher:	0	
				Continuing Education:	7	_
				Expiration Date:		_
				Number of courses:		
				Initial training:	4	_
				Refresher:	1	_
				Continuing Education:	1	_

<sup>\*</sup>Open to general public or restricted to certain personnel only.

\*\* Indicate whether EMT-I, AEMT, EMT-P, MICN, or EMR; if there is a training program that offers more than one level complete all information for each level

#### **TABLE 10: APPROVED TRAINING PROGRAMS (cont.)**

**County: Monterey** Reporting Year: 2018

	Monterey County Regional Fire District					831-455-1828	
Training Ins	stitution:				Telephone Number:		
Address:		19900 Portola Dr.			•		
		Salinas, CA 9390	8		_		
Student	Restricted			**Program Level <b>EMR</b>	_		
Eligibility*:		Cost of Program:					
		Basic:	N/A	Number of students completing training per year	ar:		
		Refresher:	N/A	Initial training:	0	<u>_</u>	
				Refresher:	0	<u>_</u>	
				Continuing Education:	0	<u>_</u>	
				Expiration Date:	5/31/20	<u> </u>	
				Number of courses:			
				Initial training:	0	_	
				Refresher:	0	_	
				Continuing Education:	0	_	
		Medics For Life				831-601-2494	
Training Ins		Medics For Life			Telephone Number:	831-601-2494	
Training Ins	stitution:		Canyon	Rd	Telephone Number:	831-601-2494	
	stitution:	8022 San Miguel C		Rd	Telephone Number:	831-601-2494	
	stitution:	8022 San Miguel C Prunedale, CA 93		Rd  **Program Level EMR	_ Telephone Number:	831-601-2494	
Address:	stitution:	8022 San Miguel C Prunedale, CA 93	907		Telephone Number:	831-601-2494	
Address: Student	stitution:	8022 San Miguel C Prunedale, CA 93 ublic	<b>907</b> gram: <b>\$0</b>		- - -	831-601-2494	
Address: Student	stitution:	8022 San Miguel C Prunedale, CA 93 ublic Cost of Prog	<b>907</b> gram:	**Program Level <u>EMR</u> Number of students completing training per year Initial training:	- - -	831-601-2494	
Address: Student	stitution:	8022 San Miguel C Prunedale, CA 93 ublic Cost of Prog Basic:	<b>907</b> gram: <b>\$0</b>	**Program LevelEMR_ Number of students completing training per year	- - ::	831-601-2494	
Address: Student	stitution:	8022 San Miguel C Prunedale, CA 93 ublic Cost of Prog Basic:	<b>907</b> gram: <b>\$0</b>	**Program Level <u>EMR</u> Number of students completing training per year Initial training:		831-601-2494	
Address: Student	stitution:	8022 San Miguel C Prunedale, CA 93 ublic Cost of Prog Basic:	<b>907</b> gram: <b>\$0</b>	**Program Level <b>EMR</b> Number of students completing training per year Initial training: Refresher:	- -: 0 0	831-601-2494	
Address: Student	stitution:	8022 San Miguel C Prunedale, CA 93 ublic Cost of Prog Basic:	<b>907</b> gram: <b>\$0</b>	**Program Level EMR  Number of students completing training per year Initial training: Refresher: Continuing Education: Expiration Date:		831-601-2494	
Address: Student	stitution:	8022 San Miguel C Prunedale, CA 93 ublic Cost of Prog Basic:	<b>907</b> gram: <b>\$0</b>	**Program Level EMR  Number of students completing training per year Initial training: Refresher: Continuing Education: Expiration Date:  Number of courses:	0 0 0 0 12/30/2	831-601-2494	
Address: Student	stitution:	8022 San Miguel C Prunedale, CA 93 ublic Cost of Prog Basic:	<b>907</b> gram: <b>\$0</b>	**Program Level EMR  Number of students completing training per year Initial training: Refresher: Continuing Education: Expiration Date:  Number of courses: Initial training:	0 0 0 12/30/2 0	831-601-2494	
Address: Student	stitution:	8022 San Miguel C Prunedale, CA 93 ublic Cost of Prog Basic:	<b>907</b> gram: <b>\$0</b>	**Program Level EMR  Number of students completing training per year Initial training: Refresher: Continuing Education: Expiration Date:  Number of courses:	0 0 0 12/30/2 0	831-601-2494	

<sup>\*</sup>Open to general public or restricted to certain personnel only.

\*\* Indicate whether EMT-I, AEMT, EMT-P, MICN, or EMR; if there is a training program that offers more than one level complete all information for each level.

#### **TABLE 10: APPROVED TRAINING PROGRAMS (cont.)**

Reporting Year: 2018 **County: Monterey** 

		Mid-Coast Fire Br	igade			831-625-8175
Training In	stitution:		_		Telephone Number:	
Address:	·	38000 Palo Colora	do Rd.		•	
	·	Carmel, CA 93923				
Student	Restricted	d		**Program Level <b>EMR</b>		
Eligibility*:		Cost of Prog	gram:	<del></del>		
		Basic:	N/A	_ Number of students completing training per year	• •	
		Refresher:	N/A	Initial training	0	_
				Refresher:		
				Continuing Education:	0	
				Expiration Date:	2/29/20	_
				Number of courses:		
				Initial training:	0	_
				Refresher:	1	_
				Continuing Education:	0	

<sup>\*</sup>Open to general public or restricted to certain personnel only.

\*\* Indicate whether EMT-I, AEMT, EMT-P, MICN, or EMR; if there is a training program that offers more than one level complete all information for each level

#### **TABLE 11: DISPATCH AGENCY**

County: Monterey Reporting Year: 2018

Name: Address:  American Medical Respon  1322 Natividad Rd				Primary Contact	Fernando Larroude (AMR Communications Manager)	
Telephone Number:	Salinas, Ca 939 831-796-6444			- -		
Written Contract:  ☑ Yes ☐ No	Medical Director: ☑ Yes □ No	□ Day-to-Day □ Disaster		ersonnel Providino D Training S	g Services: EMT-D LALS	ALS Other
Ownership:  ☐ Public ☒ Private		If Public: ☐ Fire ☐ Law ☐ Other Explain:	If Public: □	City □ County	☐ State ☐ Fire District	□ Federal

#### TABLE 12: AMBULANCE ZONE SUMMARY

Local EMS Agency or County Name: Monterey County EMS Agency

Area or Subarea (Zone) Name or Title: #1 Monterey County Exclusive Operating Area

#### Name of Current Provider(s):

Include company name(s) and length of operation (uninterrupted) in specified area or subarea.

AMR-West

#### Area or Subarea (Zone) Geographic Description:

The geographic and legal boundaries of Monterey County

#### Statement of Exclusivity (Exclusive or Non-Exclusive [HS 1797.6]):

Include intent of local EMS agency and board action.

Exclusive via competitive process with Board approval

#### Type of Exclusivity ("Emergency Ambulance," "ALS," or "LALS" [HS 1797.85]):

Include type of exclusivity (Emergency Ambulance, ALS, LALS, or combination) and operational definition of exclusivity (e.g., 911 calls only, all emergencies, all calls requiring emergency ambulance service, etc.).

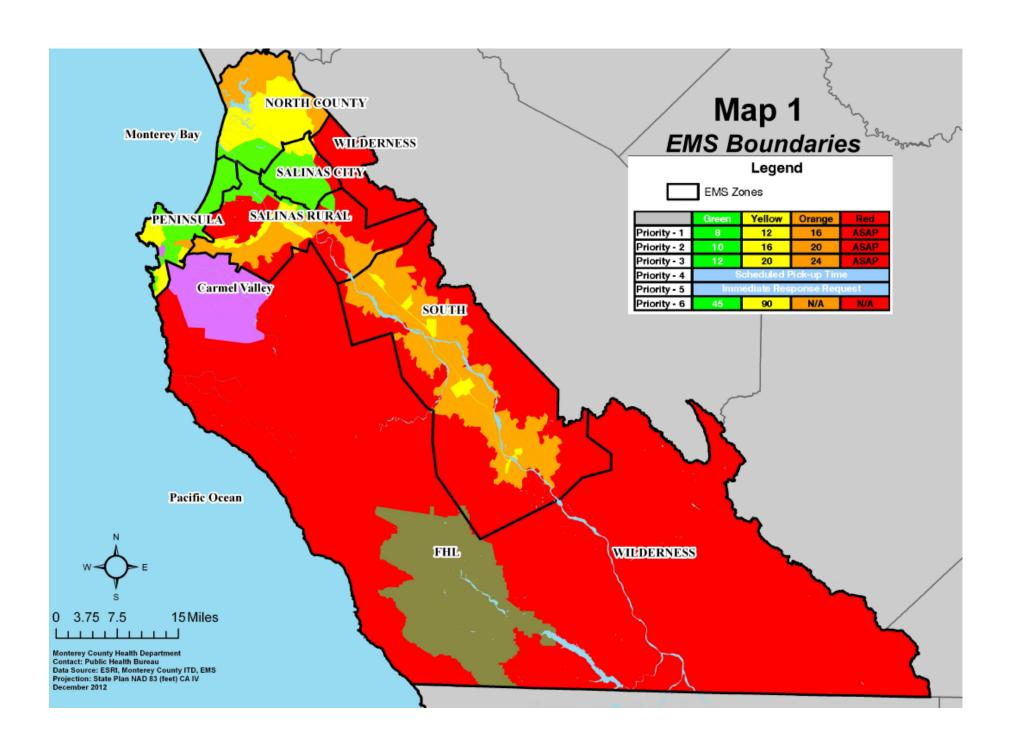
Emergency Ambulance, all emergency ambulance services (9-1-1, 7-digit, IFT, CCT, non-emergency, standby transportation).

#### Method to achieve exclusivity, if applicable (HS 1797.224):

If <u>grandfathered</u>, pertinent facts concerning changes in scope and manner of service. Description of current provider including brief statement of uninterrupted service with no changes to scope and manner of service to zone. Include chronology of all services entering or leaving zone, name or ownership changes, service level changes, zone area modifications, or other changes to arrangements for service.

If <u>competitively-determined</u>, method of competition, intervals, and selection process. Attach copy/draft of last competitive process used to select provider or providers.

Monterey County has established an Exclusive Operating Area (EOA) that encompasses the geographic area defined as Monterey County (border-to-border). Within the geographic limits of the County, certain federal property, the City of Carmel, and the Carmel Valley Fire Protection District (Carmel Regional Fire Ambulance) are exempted or carved from the EOA. The EOA provider is selected by competitive bid process. Last competitive bid was completed in 2009; implemented January 31, 2010. This contract expires January 31, 2020.



Local EMS Agency or County Name: Monterey County EMS Agency

Area or Subarea (Zone) Name or Title: #2 Carmel by the Sea

#### Name of Current Provider(s):

Include company name(s) and length of operation (uninterrupted) in specified area or subarea.

Carmel Fire Ambulance (CFA)

Area or Subarea (Zone) Geographic Description: City of Carmel by the Sea

#### Statement of Exclusivity (Exclusive or Non-Exclusive [HS 1797.6]):

Include intent of local EMS agency and board action.

Non-exclusive

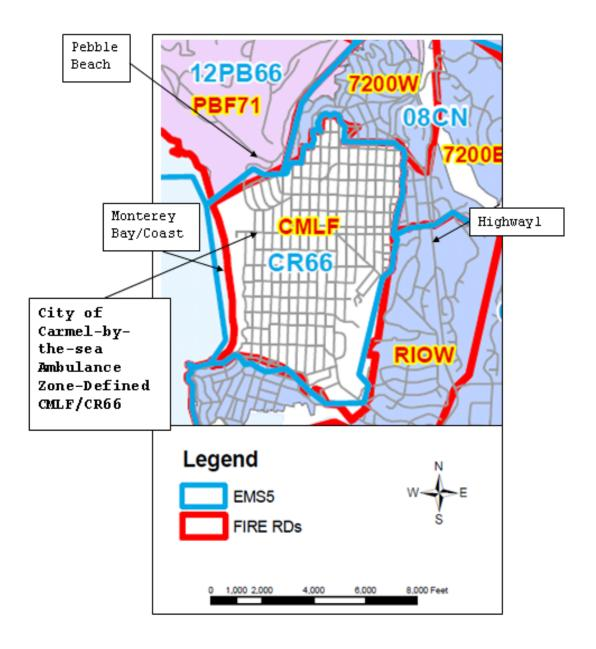
Type of Exclusivity ("Emergency Ambulance," "ALS," or "LALS" [HS 1797.85]): N/A

#### Method to achieve exclusivity, if applicable (HS 1797.224):

If <u>grandfathered</u>, pertinent facts concerning changes in scope and manner of service. Description of current provider including brief statement of uninterrupted service with no changes to scope and manner of service to zone. Include chronology of all services entering or leaving zone, name or ownership changes, service level changes, zone area modifications, or other changes to arrangements for service.

If <u>competitively-determined</u>, method of competition, intervals, and selection process. Attach copy/draft of last competitive process used to select provider or providers.

N/A



Local EMS Agency or County Name: Monterey County EMS Agency

**Area or Subarea (Zone) Name or Title:** #3 Carmel Valley Fire Protection District – Monterey County Fire Protection District

#### Name of Current Provider(s):

Include company name(s) and length of operation (uninterrupted) in specified area or subarea.

Monterey County Regional Fire Protection District (MCRFD)

**Area or Subarea (Zone) Geographic Description:** East to San Clemente Dr., West to Rancho San Carlos Rd., to Santa Lucia Preserve, North to Valley Hills.

#### Statement of Exclusivity (Exclusive or Non-Exclusive [HS 1797.6]):

Include intent of local EMS agency and board action.

Non-exclusive

Type of Exclusivity ("Emergency Ambulance," "ALS," or "LALS" [HS 1797.85]): N/A

#### Method to achieve exclusivity, if applicable (HS 1797.224):

If <u>grandfathered</u>, pertinent facts concerning changes in scope and manner of service. Description of current provider including brief statement of uninterrupted service with no changes to scope and manner of service to zone. Include chronology of all services entering or leaving zone, name or ownership changes, service level changes, zone area modifications, or other changes to arrangements for service.

If <u>competitively-determined</u>, method of competition, intervals, and selection process. Attach copy/draft of last competitive process used to select provider or providers.

N/A