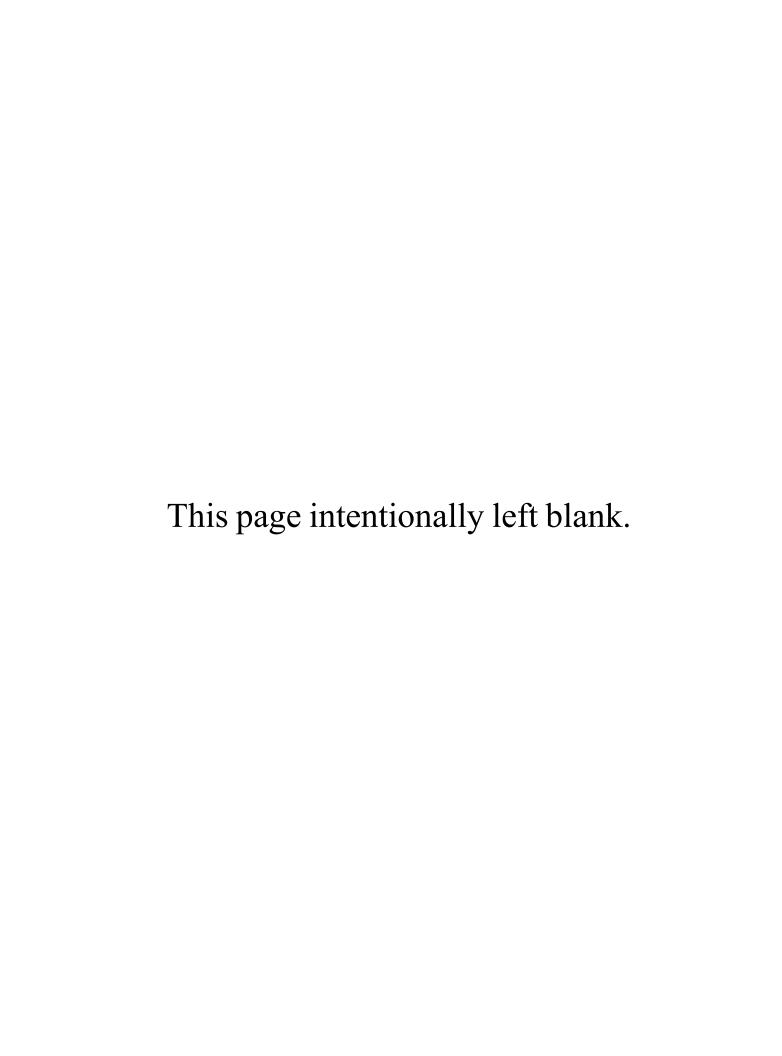
Exhibit E





CONC-1 Concrete Pavers (driveway, patios)




CONC-2 CIP Concrete Walls (retaining, planters, structure)




ST-1 Horizontal Stone (lower level infill / accent walls)




Vinegar-Stained Cedar (upper level infill / accent walls)



Cor-ten Panels (exterior walls, roofs)



Dark Bronze Anodized Aluminum privacy screen)




413 SW 13TH AVE, STE 200 PORTLAND, OR 97205

SKYLABARCHITECTURE.COM

INTERIOR DESIGN

OFFICE 503 525 9315 © 2020 Skylab Architecture. This document is an Instrument of Service and the property of the Architect A D D R E S S 69 E Carmel Valley Road Carmel Valley CA 93924 PROJECT# DATE January 2020

GOLDEN BLEU SKYE RANCH **Custom Residential**





ARCHITECTURE 413 SW 13TH AVE, STE 200 INTERIOR DESIGN PORTLAND, OR 97205

SKYLABARCHITECTURE.COM

OFFICE 503 525 9315

GOLDEN BLEU SKYE RANCH

Custom Residential

ADDRESS 69 E Carmel Valley Road Carmel Valley CA 93924

PROJECT #

DATEJanuary 2020